This is a reproduction of a library book that was digitized by Google as part of an ongoing effort to preserve the information in books and make it universally accessible.



https://books.google.com




32101 049491846



FOUNDED

EVEREIT WADDEY CO.

arily turers' Agents



KEUFFEL & ESSER CO.

GENERAL OFFICE & FACTORIES HOBOKEN N. J.

NEW YORK.

CHICAGO


SAN FRANCISCO 30-34 SECOND STREET

MONTREAL


5 NOTRE DAME ST. W.

Selling Agents


Everett Waddey Company, Inc. RICHMOND, VA.



Copyright 1897 by KEUFFEL & ESSER, Copyright 1890, 1891, 1892, 1893, 1894, 1895, 1897, 1898, 1899, 1902, 1905, 1909, 1912, 1915, 1921 by KEUFFEL & ESSER CO.




GENERAL OFFICE AND FACTORIES, HOBOKEN, N. J. Completed 1907.



PARENT HOUSE, NEW YORK
127 FULTON STREET, EXTENDING TO 42 ANN STREET.

 $\mathsf{Digitized}\,\mathsf{by}\,Google$





IMPORTANT NOTICE REGARDING OWNERSHIP OF GOODS IN TRANSIT.

There appears to be a misunderstanding on the part of some buyers in regard to the ownership of goods which are in transit between buyer and seller.

In order to avoid any misunderstanding, we would state, that when goods are sold f. o. b. shipping point the title passes to the consignee, and the consignor's responsibility for delivery or damage ceases as soon as the latter obtains a receipt from the Transportation Company. The goods, therefore, should be paid for in accordance with agreed terms, even though they have not reached their destination; responsibility for their non-delivery rests with the Transportation Companies. Claims against these Companies must be made by the consignes.

When requested we will furnish any necessary documents for making these claims. The Express Companies limit to four months, and the Freight Companies to six months, the period within which claims must be made, and this period dates from the day of shipment. The fact that notice has been given to the Transportation Company that the goods have not been delivered, and that a request has been made to trace them, does not serve to extend the period within which claims for damage or loss may be made.



January, 1921.

To our Patrons:

In submitting this, the 36th edition of our catalogue, we bespeak for it the same kind reception which has been accorded the preceding editions.

This new catalogue presents more changes than usual, largely owing to the consequences of the war, which forced us to manufacture certain goods formerly imported from Europe.

Most important among these are Drawing Instruments, which we now manufacture at our Union Hill, N. J. factory. These instruments have met with such favorable reception on account of their satisfactory design and workmanship, that we feel justly proud of our achievement.

Prices being very unstable on account of constant changes in the labor and material markets, we have decided to publish this catalogue without prices.

List prices pertaining to this catalogue will be published as separate lists from time to time as necessity may demand. Customers having active accounts will be furnished these lists as soon as published; those having no active accounts on our books can obtain lists upon request.

Customers will please assure themselves that they have our latest price list.

Our New York establishment includes the Retail, City Order and Blueprint Departments, which occupy the entire building, thus enabling us to display our goods in the most advantageous manner in a location most convenient to our patrons. We have Branches at Chicago, St. Louis and San Francisco; since 1908 we have had a Branch House at Montreal. All our Branches carry an ample line of our goods and are equipped with a modern plant for preparing Blueprint and Brownprint papers, so that the stock obtained from them is always fresh and orders can be filled immediately. We have workshops at all our Branches for making minor repairs on our instruments.

Conscious of the standing which more than 50 years of progress and success have given our House, we shall make it our foremost duty to maintain our reputation for the absolute reliability of our goods, as well as for strictest fairness and broad good-will in our dealings with those who favor us with their patronage.

Very respectfully,

KEUFFEL & ESSER CO.

Besides this General Catalogue, we publish separately:—
TRADE PRICE LIST, (supplemental to the general catalogue),
(instruments for schools, trade grades of drawing tools, etc.)
TRADE PRICE LIST OF MEASURING TAPES (for the Hardware Trade).



NOTICE.

THIS 36th edition of our catalogue supersedes all previous editions.

The prices in the supplemental price list published from time to time are Net Cash in New York, Chicago, St. Louis* and are subject to change without notice. For our Branches at San Francisco, Cal., and Montreal, Canada, we issue a separate price list.

In ordering from this Catalogue, it is necessary to give the number, and in some cases the sub-number, size, color, etc., of material desired.

Remittances can be made either by bank-draft, payable to our order, by Cash sent through any of the Express Companies, or by Post-Office or Express Money-Order. If Cash is sent by mail, the letter should be registered.

Remittances in all cases are at the risk of the sender.

New accounts can be opened only with firms rated in the commercial reference books, unless the order is accompanied by other satisfactory references. We mention this because **new** industrial enterprises, even when very important, are often not listed in the reference books, which causes much delay in obtaining information.

For special goods to be made to order and not listed by us, we invariably require payment when the order is placed.

For goods ordered to be sent by express, the bill to be collected on delivery, a remittance to cover packing and expressage both ways is required with the order. Express-charges for collection will be added to the amount of the bill.

By sending full remittance with the order, buyers will save the charges for collecting the amount of the bill, and will avoid delay in delivery.

For parcel post shipments, postage at the established rates must be added to the price of goods so ordered. Shipments valued over one dollar are insured at the following rates:

3	cents	for a	value	up to				\$ 5.00	
5	"	"	**	from	\$ 5.00	up	to	25.00	
10	66	"	"	"	2 5.00	up	to	5 0.0 0	
25	**	"	"	66	50.00	up	to	100.00.	etc.

Parcel post matter may be sent C. O. D. on payment of a fee of 10 cents for \$50.00 or less and of 25 cents for a collection of from \$50.00 to \$100.00, in addition to the postage. The amount collected from the addressee includes the fee for the post-office money order, by means of which remittance is made. The C. O. D. fee also covers insurance.

As we use every precaution in packing goods, no allowance can be made if goods be damaged in direct shipment or in enclosure, through other houses.

Boxes, which may be required for packing, will be charged at cost.

Should any of our goods not prove satisfactory, we solicit prompt information; any complaints shall have our careful attention, as we aim to satisfy our patrons in every respect, in order to maintain the reputation we are now enjoying.

*The prices of some of the more bulky or heavy goods are slightly higher at our Branches than in New York, on account of the very high transportation charges. Such exceptions are mentioned in this catalogue.



WARNING

It has come to our attention that unscrupulous dealers are offering drawing and tracing papers under names very similar to our trade mark names, for the evident purpose of misleading the purchaser and making possible the fraudulent substitution of goods bearing imitation names.

We wish to warn our customers against practices of this kind and to serve notice that we will vigorously prosecute any infringements of our trade marks, which are fully protected according to law.

Our standard goods bear either one of our two general trade marks (, K & E) or our name. Goods not bearing these marks are not our goods as listed in this catalogue.



DRAWING PAPERS

IN SHEETS.

WHATMAN'S HAND-MADE.

Whatman's Drawing Papers, "Selected Best," and "Retree," are made as one quality, and the sheets are afterwards examined and separated at the mill. The sheets without imperfections are called "Selected Best." Both bear either the watermark "Whatman" or "Whatman Turkey Mills."

These papers are made with three different styles of surface:

- HP., signifying "Hot Pressed," has a smooth surface; mostly used for pencil and very fine line drawings.
- N., signifying "Not Hot Pressed," has a finely grained surface; used for general purposes and water-color drawing.
- R., signifying "Rough," (Torchon Paper), has a coarsely grained surface; used for very bold drawing, sketching and water-color drawing.

In ordering please state Catalogue NUMBER, SIZE and SURFACE (HP. N. or R.)

1.	Whatman's, with "	'HP" or "N	" surface.	
	Cap	18×17 in		per quire \$
	Demy	15 × 20 "		"
	Medium	17 × 22 "		"
	Royal	19 × 24 ·		"
	Super Royal	19 × 27 "		"
	Atlas	26 × 84 "		"
	Double Elephant	27 × 40 "		"
1 A.	Whatman's, with			
				per quire 🕏
	Atlas	26 × 84 "		"
	Double Elephant	27×40 "	• • • • • • • •	"
2.	Whatman's, with "	R" surface.		
				per quire \$
	Double Elephant	27 × 40 "	• • • • • • • • .	"
3.	Whatman's, Extra l			
				per quire \$
	Double Elephant	27 × 40 "	HP. or N	"

For Mounted Whatman's papers, see page 14.





Reduced fac-simile of the label of Universal Paper in Sheets.

2 2 Paper. Each sheet stamped



For Universal Paper in continuous rolls, see page 10.

Universal Drawing Paper is of pure stock, free from adulterations, of natural white color, finely grained surface and very carefully sized. A perfect, porous, soft, and uniform pencil mark can be produced on it. It takes ink and color well, and its erasing properties are perfect, making it the best and most popular paper for Colleges and Schools. It is also a very good paper for water colors.

The several sizes are of graded thickness. The first three sizes being the thinnest, Royal and Imperial being somewhat thicker and Double Elephant being thickest.

Сар	131×17	in.	per ream 🛊	per quire	8
Demy	15×20	**	• "	٠., -	•
Medium	17×22	66	"	"	
Royal			"	"	
Imperial			"	"	
Double Elephant			"	"	

Ream prices apply also to 1/4 reams Royal and 1/4 reams Imperial and Dbl. Elephant.

5. Obozwał Paper. Each sheet stamped



A drawing paper of very superior quality, of natural white color, with smooth surface for LIME DRAWINGS in ink or pencil. It stands erasing perfectly and is very tough. All sizes are of the same thickness.

We highly recommend this paper for elaborate, or complicated line drawings on account of its hard and smooth surface, and for working drawings on account of its strength and durability. It is used to a great extent in schools where machine drawing is taught.

Royal	19×24	in.	per ream 💲	per quire 🛊
Imperial	22×30	66	66	"
Double Royal .	24×36	66	"	44
Double Elephant	27×40	66	44	44

Ream prices apply also to ½ reams Royal and ¼ reams Imperial, Dbl. Royal and Dbl. Elephant.

7. Selecta Paper. Each sheet stamped



For Selecta Paper in continuous rolls, see page 11.

A paper for the most fastidious, pure white, and of hitherto unattained uniformity and firmness of surface, combining practically all the advantages of hand-made paper with the uniformity of the machine made. It is of the very best material and almost homogeneous in texture, although the strength of the fibre has been preserved. Recommended for specially fine drawings. All sizes are of the same thickness.

Royal	19×24	in.	per ream 💲	per quire	\$
Imperial	22×30	46	•	- 46	
Double Royal .	24×36	"	44	16	
Double Elephant	97×40	44	"	s4 ·	

Ream prices apply also to 1/2 reams Royal and 1/4 reams Imperial, Dbl. Royal and Dbl. Elephant.



8. Satagow Paper, pebbled surface, medium. Each sheet stamped



For Paragon Papers in continuous rolls, see pages 10 to 11.

Paragon Paper No. 8 (No. 71 in rolls) has a sand-grained or pebbled surface (similar to eggshells). It is a natural white drawing paper of very fine quality, excellent for any kind of drawing, pen, pencil or water color, will not turn brittle with age and has erasing qualities which are possible only in a paper of this high grade. We warrant every piece of Paragon paper to fully bear out our recommendation.

The 2 sizes are of the same thickness.

10. Two Paper, medium, cream color. Each sheet stamped



For Duplex Papers in continuous rolls, see page 9.

Duplex Papers are tough and hard, with slight grain, stand erasing very well and take pencil, ink and colors perfectly. Their tint is agreeable to the eye and permits of much handling without soiling. All sizes are of the same thickness.

Royal		per ream \$	per quire \$
Imperial	22×30 "	"	"
Double Royal	24×36 "	44	46
Double Elephant	27×40 "	44	46

Ream prices apply also to $\frac{1}{2}$ reams Royal, and $\frac{1}{4}$ reams Imperial, Dbl. Royal and Dbl. Elephant.

15. K& E Ledger Paper.

An excellent white ledger paper of heavy weight with smooth surface. The 4 sizes are of the same thickness.

Demy		(16 ×	21)	in.	per ream 🕏	per quire \$
Medium		$(18 \times$	23)	"	"	"
Royal		`19 ×	24	"	"	"
Double Royal		$24 \times$	36	"	"	46

Ream prices apply also to ½ reams Royal, and ¾ reams Dbl. Royal.

151. K & E Ledger Paper.

Like No. 15 but of lighter weight.

Demy (16×21) in. per ream \$	per quire \$
Medium (18 × 28) " "	• ••
Royal 19×24 "	"
Double Royal 24 × 36 " "	"
Ream prices apply also to % reams Royal, and % ream	ns Dbl. Royal.

16. K&E Bond Paper.

An exceedingly tough paper of light weight, fairly transparent and natural white color; permits of folding (creasing) to nearly any extent, and is, therefore, specially well adapted for maps and drawings which are to be carried in the pocket. The 4 sizes are of the same thickness and have no watermark.

Royal	19×24 in.	per ream \$	per quire 🕏
Imperial	22 × 30 "	- "	46
Double Royal	24 × 86 "	"	"
Double Flanhant	97 > 40	44	44


Ream prices apply also to % reams Royal, and ¼ reams Imperial, Dbl. Royal and Dbl. Elephant.

Samples sent on application, or general sample book for 15c.
For shipping sheet papers packed flat, the packing charges are about 10c. per square ft.

Digitized by GOOGIG



BRISTOL BOARDS.



Stamped with Trade Mark



BLANK (NOT PRINTED)

Reynolds' Bristol Board, white, smooth surface. Blank, (not printed)

```
17-2. (2 ply)
17-3. (3 ply)
                                                                           17-8
                                                                                     17-4
17-4. (4 ply)
                                                               (2 ply)
                                                                         (3 ply)
                                                                                   (4 ply)
              Patent Office 10 \times 15 in. per doz. .
              Cap . . . 12\frac{1}{2} \times 15\frac{1}{4} "
              Demy . . . 14\frac{1}{8} \times 18\frac{1}{4} "
              Medium . . 16\frac{1}{2} \times 20\frac{3}{4} "
              Royal . . 18\frac{1}{4} \times 22\frac{3}{8} "
              Imperial . . 21\frac{1}{2} \times 28\frac{3}{4} "
                                              *Not carried in stock.
                              PRINTED (WITH BORDER, ETC.)
17P. Reynolds' Bristol Board. Printed (with border, etc.), for U. S. Patent Office
                              10 × 15 in., 3 ply, gross, $
                 drawings.
                                                                           doz.
17PL.
                               10 × 15 " 2 "
           do.
                 do.
                        do.
                 WHITE MOUNTING BOARD.
26. White Mounting Board.
                            22 \times 28
                                        22 \times 28
                                                     22 \times 28
                                                                  22 \times 28
                                                                              30 \times 40 in.
                             4 ply.
                                          6 ply.
                                                      8 ply.
                                                                               10 ply.
                                                                  10 ply.
       per doz.
       per sheet.
           Mounting Board must be packed flat for shipment. Packing charges
     are about 10c. per square foot.
                            RUBBER CLOTH.
28. Rubber Cloth, black, 36 in. wide . . . . . . . . . per yard
     This fabric is pliable and impervious to moisture, so that it makes an excellent cover for the drawing board and a good wrapper for drawings.
                           BINDING STRIPS.
31. Adhesive Binding Strips (Crowell),
          🛊 in. wide, 50 feet, in practical paper box . . . . . per box 🏶
```

Samples sent on application, or general sample book for 15c.
For shipping Bristol Board flat, the packing charges are about 10c. per square feet.



DETAIL PAPERS

IN CONTINUOUS ROLLS.

(For Drawing Papers, see page 9.)

SMOOTH MANILLA PAPERS.

The smooth Manilla papers, intended mainly for stencils and patterns, are occasionally used for detail and preliminary drawings. While we exercise all possible care in their selection, we cannot assume any responsibility for their being suitable for drawing. They are carried in three weights, 40-1 being the lightest and 40-3 the heaviest.

40-1.) 40-2. 40-3.)	Smooth	Manilla,	rolls		t 100 l	•		36	40	48	54
				widtl	h in in	ches,		36	40	48	54
40-1 X.	Smooth	Manilla	, 50	yard	rolls,	per	roll, 🕸				
40-2X.	"	66	50	"	44	"	44				
40-3 X.	"	46	50	"	"	"	"				
40-1XX.	66	"	100	"	**	"	"				
40-2XX.	44	"	100	"	"	"	"				
40-3XX.	"	"	100	"	"	"	"				

DETAIL TISSUE PAPER.



Reduced fac-simile of label of Detail Tissue Paper.

N46.	Detail	Tissue	Paper.	36	in.	wide,		•	per	roll	οf	50	yards	\$
				42	"	"			"	**	"	٠,	"	
				57	46	,,			"	"	"	"	66	

This Paper is not made for strength and will not stand much handling; it is fairly transparent, however, and can be used for rough pencil drawings.

Digitized by GOOGIC



ECONOMY SKETCHING & DRAWING PAPERS

(TRANSPARENT)





Reduced fac-simile of labels of Economy sketching papers.

TRANSPARENT SKETCHING PAPERS.

Economy Sketching Papers are excellent all-around detail papers. They are of natural white color, stand erasing by knife or rubber, take pencil, ink and colors well, and while tough and strong, are sufficiently transparent for coarse tracings, such as details. These many useful qualities, together with their moderate price, make the Economy papers superior detail papers and the best all-around sketching papers. Fair blue-prints can be made from them. Each roll water-marked Economy

	86	in.	wide,	in	rolls	of	50	etching yards,			•							per	roll	\$
								44												
								"												
47.	Econ	ron	หมู ว	[ra	nspar	ent	Sk	etching	3	Pa	pε	er,	w	hi	t e,	n	ned	lium.		
47.	Econ 86	10N in.	MM 7 wide	Γra: , in	nspar rolls	ent of	Sk 50	etching yards,	5 .	Pa	р е	er,	w	hi	t e,	n	ned	lium. per	roll	
47.	86	in.	wide	, in	rolls	of	50	etching yards, "	•	•	•	•	•	•	•	•	•	per	roll	

TRANSPARENT DRAWING PAPER.

Economy Transparent Drawing Paper is of natural white color, and has a fine even grain. It is equally well adapted for pencil, ink or colors, and stands much erasing by knife or rubber. It is very tough and durable and bears frequent folding (creasing.)

While the Economy Transparent Drawing Paper is of sufficient thickness to class it as a drawing paper, it has retained enough transparency to permit of taking fair blue-prints direct from the drawing, thereby often saving the making of tracings. Each roll water-marked Economy

47 H. (47 H. CCOMOMMY Transparent Drawing Paper, white.															
	36	in.	wide,	in,	rolls	of	20	yards							per roll	8
	42	"	4.	"	"	"	20	"							44	
	60	44	"		"	"	20	44							44	



SIMPLEX DETAIL PAPERS.



Reduced fac-simile of label of Simplex Papers.

Simplex Detail Papers are made especially for us by one of the most expert manufacturers and possess drawing paper qualities so far as these are attainable in manilla papers. The surface is slightly grained, rough enough to take the pencil readily and smooth enough for ink work. The color is a shade deeper than that of ordinary manilla paper, making it less liable to appear soiled. Special attention has been paid to the erasing qualities of these papers, and we recommend them as a considerable improvement over the manilla papers ordinarily used.

Each roll water-marked Keuffel & Esser Co., Simplex.

	Simplese Detail Paper, Ligh	ıt Weight,			
	width in inches,	36	42		
	per roll of 50 yards	,			
	per roll of 100 yards		•		
(Simplex Detail Paper, Modi	um,			
40	width in inches,	36	42	48	54
48. 48 X.	rolls of about 100 lbs., per lb. \$ pr roll of 50 yards	•			
48 XX.	•				
(Simplex Detail Paper, Heavy	,			
	width in inches,	36	42	48	54
49.	rolls of about 100 lbs., per lb. \$	1			
49 X. 49 XX.	per roll of 50 yards per roll of 100 yards				
TJ AA.	her tort or too hards				

Samples sent on application, or general sample book for 15c.



DRAWING PAPER.

Good drawing paper must combine many different features, and these the buyer should be able to distinguish, to be in a position to discriminate between various kinds, so as to make a selection suitable to the purpose for which he intends to use the paper.

First in importance is the material from which the paper is made, and second the mode of manufacture, both of which become manifest when the finished article is used. Good drawing paper should be strong, of uniform thickness and surface, stretch evenly, and should neither repel nor absorb liquids. It should admit of considerable erasing without detriment to its surface, should not become either brittle or discolored by reasonable exposure and age, and should not wrinkle when stretched or when inks or colors are applied to it.

It is impossible to combine all these features in one paper, so that all may be apparent in their utmost degree of perfection; thus, the greatest strength cannot be combined with the finest surface, as is particularly exemplified in the case of manilla fibre, which, although one of the strongest materials used in the manufacture of paper, cannot be made into *drawing* paper.

The careful draftsman is, therefore, compelled to select that paper which unites to best advantage those qualities which are most adapted to his special requirements. To make a personal selection every time he is in need of paper is generally impracticable. He is, therefore, mostly obliged to rely upon the descriptions of the papers offered him, and then to trust that the one selected will be as described and can be obtained again in the same quality at any future time.

Each one of the papers listed in this catalogue possesses certain special and distinctive features of its own, which are set forth accurately and with a view to enable the buyer to make a selection satisfying his wants. Every one of our papers is made solely and specially for us, and can in no case be procured except from us, or from dealers who purchase their supply from us. The qualities and distinctive features of each paper are strictly maintained and successive orders can be given with the assurance that the same article will invariably be furnished.

The following assortment has been made after careful study of the draftsman's wants, based on more than fifty years' experience, and we believe it will be found to meet all requirements. It has been made comprehensive enough to answer all purposes, but no more so, in order that selection may be facilitated. No two of these papers possess all the same features, nor are different designations and descriptions applied to the same paper, with a view to make an apparent increase in the assortment. Each paper has its own characteristics and will be found satisfactory, if selected with due regard to its special qualities.



The good results of such a policy are manifested by the reputation gained by our

Baragow, Puplex, Universal, Anvil, Hormal

and other papers, the trade marks of which are looked upon by draftsmen all over the country as standards of excellence.

In consequence of this a good many imitations, especially of Paragon, Universal and Duplex papers have been put on the market; they are offered under similar names and are palmed off as identical with our papers.

The Helios and Parchmine Papers listed on page 21, although specially made for blueprinting, are also good drawing papers and are very often used as such. They take ink, pencil and water colors and have good erasing qualities.

DRAWING PAPERS IN CONTINUOUS ROLLS.



Reduced fac-similes of labels of some of our Drawing Papers.

50. A Detail Drawing Paper, which stands in a class by itself and is now so well known that it hardly requires description. It is excellent for any kind of drawing. The cream or buff color is agreeable to the eye and permits of handling without soiling.

No. 10 (on page 3) are the same papers in sheets.

Each roll water-marked Puplico.

50. The first medium, cream color.

width in inches . . 30 36 42 56 62

rolls 35 to 40 pounds, per lb. . \$

per 50 yard roll . .

per 10 yard roll . .

per yard



55. A natural white paper of good quality. with slightly grained surface, suitable for work in ink, color, pencil or crayon. It is used for general office work, and on account of its price for preliminary drawings also. It is in use in Technical Schools and Universities probably to a greater extent than all other Drawing Papers.

No. 4 is the same paper in sheets, but of graded thickness.

Each roll water-marked Universal

55. Wiwersal, medium.

width in inches, rolls 35 to 40 pounds, per pound,

16 43

56

62

per 10 yard piece, per yard,

60. Mww A very tough and hard natural white paper, matchless for working-drawings used out-of-doors or in the workshop, where drawings are subject to rough handling. This paper has a slightly grained surface, similar to Whatman's "Not" and stands erasing to the greatest extent.

Each roll water-marked Annil

60. Awil, medium.

width in inches,

36

٥

22

rolls 35 to 40 pounds, per pound, per 10 yard piece, per yard.

Swagow papers No.71—76 are so well and favorably known, that there is but little to say about them; their excellence is universally acknowledged.

We warrant Paragon Papers and exchange any which do not give perfect satisfaction.

Paragon Papers are of natural white color and are highly recommended for elevations, perspectives, maps and most kinds of finished drawings.

We list Paragon paper No. 71 in sheets under No. 8, page 8.

Each roll water-marked Sazagow.

Nos. 71 and 72 have a sand-grain or pebbled surface (similar to eggshells) adapted for general drawings, either in line or in wash.

Samples sent on application, or general sample book for 15c.

Digitized by GOOSIC



72.	Saragow, pebbled surface, thick width in inches rolls 35 to 40 pounds, per pound	58
75.	Salagow, finely grained surface, medium, width in inches 36 42 58 7 rolls 85 to 40 pounds, per pound. \$ per 10 yard piece per yard	7 2
76.	Satagow, finely grained surface, thickwidth in inches rolls 35 to 40 pounds, per pound \$ per 10 yard piece per yard	72



Reduced fac-simile of label of Selecta Paper.

Execute paper is the nearest approach to hand-made paper ever attained in a roll paper. It combines practically all the advantages of hand-made with the uniformity of machine-made paper. It is of the very best material obtainable and no expense has been spared to make it the best paper that can be produced. It is nearly homogeneous in texture, although the strength of the fibre is fully preserved; this gives it a surface of hitherto unattained uniformity and firmness, equally well adapted to pencil, ink and colors and of excellent erasing quality. We recommend this paper for competitive drawings, fine maps, engrossing, etc. No. 7 (page 2) is the same paper in sheets.

Each roll water-marked Selecta

8 0.	Selecta, medium thick.	· · · · · · width in inches	58
	rolls 85 to 4) pounds, per pound	
		per 10 yard piece	
		per yard	



MOUNTED DRAWING PAPERS.

MOUNTED ON MUSLIN, IN ROLLS OF 10, 20, 30 OR 40 YARDS.

We list mounted papers in 10-yard rolls, but also can furnish, at a slight additional advance per yard, any of our mounted papers in 20, 30, or 40 yard rolls, in all widths.









Reduced fac-similes of labels of some of our mounted papers.

Our papers are mounted, stretched, and air-dried. This refers also to 20, 30 and 40 yard rolls and to papers in sheets of any size. They are much superior to papers mounted by compression between rollers and dried by passing over heated rollers. The rollers distort and strain the paper and destroy the surface, while drying by heat injures the paper and the adhesive.



To protect our customers against faulty mounting or mounting on inferior muslin, we stamp the muslin side of our papers, when mounted by us, with their trade-mark name and "Keuffel & Esser Co — Mounted Paper" as shown above.

A No 100 is No Et Monnted Handananintian and

	00:	No 10	0 is No. 5	Mounted Ford	escription, see page 10.	
100.	*AMMANIETSOUV	36 ir	ı. wide,	per 10 yard roll	escription, see page 10. \$ per yard	8
	do.	42	"	"	46	
	do.	56	"	**	66	
	do.	62	"	"	46	
	Quelem	No. 1	08 is No. 8	omounted. For	description, see page 9.	
103.	Amplex	86 ir	ı. wide,	per 10 yard roll	l \$ per yard	8
	do.	42	"	**	46	
	do.	56	46	44	44	
	do.	62	46	61	66	
	Ø : :1	No. 1	05 is No. 6	0 mounted. For	lescription, see page 10.	
105.	Anvil	36 in	.wide p	er 10 yard roll,	per yard	8
	do.	42	4.6	46	. "	
	do.	62	"	"	**	
	Samples sen	on	applicatio	n, or general s a	ample Book for 15c.	



MOUNTED DRAWING PAPERS.

MOUNTED ON MUSLIN, IN ROLLS.

(CONTINUED.)

Nos. 111, 112, 115, 116, are Nos. 71, 72, 75, 76, mounted.

	For description.	see pages	10 and 11.
111. Zaragow	36 in. wide, per 10 yard roll \$	per yard	\$

111.	Saragon	36 in	. wide,	per 10 yard roll \$	per yard 💲
	do. ~	42	"	44	44
•	do.	58	"	46	44
112.	do.	58	"	46	"
115.	do.	36	"	• "	44
	do.	42	"	66	66
	do.	58	46	"	44
	do.	72	"	"	64
116.	do.	58	61	"	66



No. 118 is No 80 mounted. For description, see page 11.

118. Selecta 58 in. wide, per 10 yard roll \$ per yard \$

FOR MOUNTED PAPERS IN SHEETS, SEE NEXT PAGE.

Samples sent on application, or general sample book for 15c.



MOUNTED DRAWING PAPERS

IN SHEETS. MOUNTED ON MUSLIN.

125. Anchangeable Traning Boar

This Board consists of double mounted Paragon paper on the one side and Simpley paper on the reverse side, cross-grained, the Simplex side being specially treated. It forms a flat and hard board which is very resistant to changes in atmospheric conditions.

The drawing surface is Paragon drawing paper No. 71 (pebbled surface), unless No. 75 (finely grained) is ordered.

Royal Imperial	22	X	30	"						- "	\$
Double Elephant. Intermediate and l									•	66	

130. Whatman's Drawing Paper, mounted.

Royal	19×24 in.,	Selected Besi	per sheet	\$
Imperial		"	"	
Double Elephant.	27×40 "	"	"	

135. Salagow Drawing Paper, in sheets, mounted.

Mounted Paragon Papers in sheets Nos. 135 and 137 are made of paper No. 71 (pebbled surface), unless No. 75 (finely grained) is ordered.

Royal								8
Imperial							"	
Double Elephant.							44	
Antiquarian	81×5	i3 "					46	

137. Salagow Drawing paper in sheets, like No. 135 but MOUNTED ON BOTH SIDES of the muslin ("muslin between") for record books, etc.

Royal	19×24	in.						per sheet	\$
Imperial								"	
Double Elephant.	27×40	44	:		•			"	
Antiquarian	31×53	"						46	

MOUNTED SHEETS TO ORDER

The prices for mounted papers in sheets, except Whatman's papers, are for muslin trimmed to the size of the sheet. If the muslin on Paragon papers be wanted larger than the paper, on one or more edges, this must be explained in the order. Mounting on larger muslin slightly increases the price of the mounted sheet.

Mounted sheets of offer sizes than listed above will be furnished to order. We can also furnish to order sheets mounted on both sides of the muslin, with the direction of the grain of the two sheets crossing.

EXTRA LARGE SHEETS

for city, county, mine, etc., maps mounted to order. These are built up of two or more widths of paper. The joining edges are accurately beveled by a special machine and overlapped, producing a hardly perceptible and very durable seam. Our facilities in this line are unequalled; we have furnished perfect sheets as large as 20×30 feet, which were highly satisfactory and proved durable in use. Prices on application.

Samples sent on application, or general sample book for 15c.
For shipping sheet papers flat, the nacking charges are about 10 cents per square foot,

Digitized by GOOGLO

KEUFFEL & ESSER CO.

General Office and Factories, HOBOKEN, N. J.

Specifications for

PRINTED SHEETS

of Tracing Cloth, Drawing or Tracing Papers.

Please read all questions and answer all that apply to the sheets wanted.

Number	of sheets wanted		
Kind of (State K & E Co.	cloth or paper wanted		
Size of si	heets over all: F=		
Margin:	$\begin{cases} A_1 = \dots & A_2 = \dots \\ A_1 \text{ to } A_4 \text{ should not be less tha} \\ B_1 = \dots & B_2 = \dots \end{cases}$		A ₄ =
	$B_1 = \dots B_2 = \dots$	B ₃ =	B ₄ =
Dimension	ons inside of border lines:	D =inches;	E=inches
Thicknes	s of border or trimming line: (See other side)	L=No;	<i>M</i> =No
Title:	Indicate on form below where imp Also state dimensions and number on other side is to be used, submit	of type desired. If	type different from that
Borderli	nes•and Title: to be printed on	side of cloth	, withtype (Regular or Reversed)
	imprinted with reversed type when to that which is to be used as the draw		aced on the reverse side
If sheets ar	e to be perforated, indicate on form ring exact spacing and size of holes.	below the location o	f holes and submit sketch
Caution: C	wing to shrinkage, blueprints are of sable to give exact dimensions as rec	ften not exact copies	of tracings, hence it is
	Edge of about		
	Border or Trimming line L		À,
.	Border line M		$\stackrel{\hat{B}_{s}}{\bigvee}$
		A	
	<u></u>	4	
\ \ \ \ \ \ \ \ \ \ \ \ \ \ \ \ \ \ \	·	_	<b<sub>2></b<sub>
<a1></a1>		E No.	
			JFFEL & ESSER CO. ALE
			Å. ₿.
			Â.

STANDARD SIZES OF BOR	DER OR TRIMMING LINES
No. 1.	
No. 2.	
No. 3. ——————————————————————————————————	
No. 5.	
No. 6.	
CUMA NUTS A TRUS. CUVIZIO	
8 Point	ES OF RULING 9 Point
12 Point	14 Point
	V
15 Point	18 Point
	
	·
STANDARD SIZ	ZES OF TYPES
No. 1 KEUFFEL & ESSER CO.	No. 11 KEUFFEL & ESSER CO.
No. 2 KEUFFEL & ESSER CO.	No. 12 KEUFFEL & ESSER CO. No. 13 KEUFFEL & ESSER CO.
No. 3 KEUFFEL & ESSER CO.	No. 14 KEUFFEL & ESSER CO.
No. 4 KEUFFEL & ESSER CO.	No. 15 KEUFFEL & ESSER
No. 5 KEUFFEL & ESSER CO.	No. 16 KEUFFEL & ESS
No. 6 KEUFFEL & ESSER	No. 17 KEUFFEL & E
No. 7 KEUFFEL & ESS	No. 18 KEUFFEL &
No. 8 KEUFFEL & E	No. 19 KEUFFEL
No. 9 KEUFFEL &	
	No. 20 KEUFFE
No. 10 KEUFFEL	No. 21 KEUFF
	Digitized by GOGRE



TRACING CLOTHS (VELLUM).

EXCELSIOR.

The Excelsior Tracing Cloth is far superior to any other, extremely transparent, and very uniform. It is, therefore, particularly well adapted for tracing faint or intricate drawings, and cannot be surpassed for tracings which are intended for copying, by the blue, black or brown-printing process.

150. Excelsior, in rolls of 24 yards, one side glazed, the other dull. 36 42 in. wide

per roll per yard



IMPERIAL.

156. Imperial, in rolls of 24 yards, one side glazed, the other dull. 86 80 48 54 in. wide 24 per roll per yard

VENUS.

157. Venus, in rolls of 24 yards, one side glazed, the other dull. 36 42 in. wide per roll

per yard

ALBANENE.

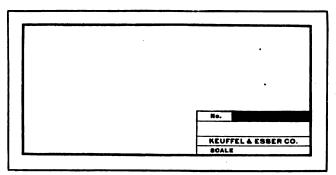
168. Albanene Pencil Cloth, in rolls of 24 yards; 80 38 in. wide per roll

This Cloth is in a class of its own, as it is particularly suitable for pencil tracings. One surface has a dull finish, and the texture of the cloth is such that this surface will take the pencil readily. especially with pencils of the medium and soft grades. Excellent blue-prints can be made from pencil tracings on this cloth.

Samples sent on application, or general sample book for 15c.

TRACING CLOTHS IN SHEETS.

We furnish Tracing Cloths in sheets, up to 41 x 59 inches, with border lines, titles, diagrams, etc., printed absolutely opaque and indelible, so that they will blueprint like the drawing. Prices, according to specifications, on request.





, No. 166.



No. 8016.

POUNCE.

166. Pounce for Tracing Cloth, in tin shakers each \$\ \text{When cloth will not take ink readily, dust on a small quantity of the pounce and rub it in evenly with a soft fabric until the cloth has lost its excessive gloss. The pounce must be thoroughly removed before applying the ink.

INKOFF.

TRACING PAPERS

Prepared papers are specially treated to increase their transparency. Papers "not prepared" are in their natural condition. They will not become discolored nor brittle with age.



Reduced fac-simile of label of our Vegetable tracing papers.

170. Vegetable, (not prepared) smooth, natural color, especially thin, very tough and transparent, for Lithographers' work.

Cap	13×17	in.						8
Demy	16×20	"					"	
Royal	19×25	"					"	
Imperial	22×28	"					"	
Double Elephant.								



TRACING PAPERS.





Reduced fac-similes of labels of our tracing papers.

190.	Saxewith (not prepared), medium, very tough. 39 in. wide, in rolls of 20 yards per roll \$								
191.	Sazehm 39 in.	wide, in rol	prepare	d), thic yards .	k, very	tough.	46		
192.	and tr	13, (prepare ansparent. wide, in roll					"		
	are excelle	NA, smooth s nt tracing pa m). They ma	pe rs, whic ke fin e ph	h can ofte oto prints	en be sul	ostituted for			
N 194	. Coloni	(prepare	d) thin.	smooth	surface				
N	194 is old No	. 195T. ' 20 yards	30 \$	36		42 in. wi	de,		
	In sheets	Royal Imperial Dbl. Royal	22×30	"			r quire \$ "		
N 195.	195 is old No.	O (prepared . 195 M. 20 yards	l), mediu 30 \$	ım, smoo 36	oth surfa	ace. 42 in. wi	de,		
٠	In sheets	Royal Imperial Dbl. Royal	22×30	"		pei	quire \$		
	Sample	s sent on ap	plication,	or genera	al sample	book for 1	15c.		



TRACING PAPERS.—Continued.



Reduced fac-similes of labels of our tracing papers.



IONIC, pencil surface, ivory tint, very tough and transparent, an excellent tracing paper which can often be substituted for tracing cloth (vellum). N196. 2010, (prepared), thin, pencil surface. in. wide. N 196 is old No. 197 T. per roll of 20 yards \$ In sheets Royal 19×24 in. . . . per quire \$ Imperial 22 × 80 " Dbl. Royal 24 × 86 " N197. 2000, (prepared), medium, pencil surface. in. wide, N 197 is old No. 197 M. per roll of 20 yards In sheets Royal 19×24 in. . . per quire \$ Imperial 22×80 "
Dbl. Royal 24×36 " Now, (prepared), smooth, bluewhite, very thin.
42 in. wide, in rolls of 20 yards per roll CCCO. (not prepared), pencil surface, white, medium. 36 per roll of 50 yards \$ 201 L. Occo, (not prepared), pencil surface, white, thin. per roll of 50 yards \$ Mov. (not prepared), pencil surface, white, very thin, for transferring. 42 57 in. wide, 202. rolls of 20 yards . . . , per roll 202 X. " " 50 " Lotto, (not prepared), smooth surface, transparent, tough, thin. 204. 42 in. wide, in rolls of 20 yards per roll \$ In sheets, Double Elephant 27×40 in., . . . per quire formerly carried in sheets under brand Ceres No. 180. (not prepared), like No. 204 but medium thick.
42 in. wide, in rolls of 20 yards 206. 19×24 in , . . . per quire In sheets. Roval Double Elephant 27 × 40 ... do. formerly carried in sheets under brand Corona No. 182. 208. BANKNOTE, (not prepared), smooth surface, thin. 36 42 in. wide, per roll of 20 yards \$



PHOTO PRINTING.

There are three different processes in general use for copying drawings by means of light, namely:

Blue print Process, negative, white lines on blue background, Black print Process, positive, black lines on white background and Maduro Process, negative, white lines on black-brown background.

Maduro prints on thin paper can be used (in place of tracings) as negatives for printing, when they will make positive prints (lines on white background) on negative paper. When many prints are to be made from one tracing, the use of negative Maduro prints will save time and avoid wear of the tracing.

Other processes are either too complicated in their manipulation, or uncertain in result, or they necessitate a darkroom and other appliances forbidding their general use.

The results obtained by the above processes depend upon the careful selection and application of the chemicals, and essentially, upon the quality of the paper employed. It has, therefore, always been our endeavor to maintain the high quality of our papers and to improve our formula for coating them, so as thus to produce papers best adapted for their specific purposes. The reputation which our several brands of photo-printing paper enjoy, proves that our efforts have been successful, and that our papers may be depended upon for the work for which we recommend them.

For use in the Tropics we furnish our Photo-printing Papers packed in zinc-lined cases, or, if wanted, each roll in tin tubes, hermetically sealed. Prices on request.

We can furnish our prepared papers also in sheets, if ordered in reasonably large quantities, but we do not list sizes as they are cut to order only.

Please note, that each roll of our Photo-printing Papers bears a serial number along the edge of the label. Should the results obtained with any of our papers not be quite satisfactory, our customers are requested to send us a sample print together with a piece of unexposed paper, protected from light and moisture and ROLLED, (not creased or folded); also that part of the label which bears the SERIAL NUMBER of the roll. This will enable us to ascertain where the fault lies and to explain or correct the trouble.

Our book "Photo-Printing from Tracings," giving full directions, will be mailed free on application.

PRINTING FOR THE TRADE.

We have plants fully equipped with the most advanced appliances for sunlight and electric light printing, in charge of expert printers, at our establishments:

Hoboken, New York, Chicago,

St. Louis, San Francisco, Montreal.

Orders for printing, large or small, will have our careful attention. Tracings called for and prints delivered in the above cities.

Digitized by GOOGLE



PRINTING SPEED OF BLUEPRINT PAPERS

IMPORTANT NOTICE!

To insure the best results from blueprint papers and cloths, the order should state the desired speed, and whether they are intended for sunlight or electric light exposure or for use in an electric printing machine.

Our blueprint papers are furnished as follows:

Regular, requiring from 4 to 8 minutes exposure in bright sunlight. This will be found the most satisfactory in keeping qualities and in regard to appearance of prints.

Quick, intended for use where prints are required quickly, or where no good light is available. Quick papers require more careful protection

from light and dampness before exposure, than the Regular speed.

Electric Quick, for use with electric light, in electric printing machines. When blueprint paper is required for printing from negatives (blue lines on white ground) we request that this be stated in the order.

We can furnish also paper of other speeds to meet unusual conditions, but in such cases the exact conditions should be explained in the order, to obtain the best possible results.

TRANSLUX.

(Makes negatives more transparent.)



No. 218.

				quarter pint.						
218F.	do.	do.	66	quart,		•				"
218 H.	do.	do.		half gallon, .						
218G.	do.	do.	"	gallon,						"

Translux, a liquid applied to drawings, brownprint negatives, old opaque tracings etc. makes them translucent and thereby saves time in exposing, thus reducing the consumption of current where electric light is used. Prints may be taken direct from regular drawings when Translux is used. Translux will injure neither print nor drawing.

TUBES FOR STORING PREPARED PAPER.



No. 219.

These tubes are of tin, with well fitting covers, and are the best and most practical receptacles for storing cut rolls of prepared paper, because they exclude both light and moisture. They are well adapted also for storing tracings, plans, drawings, etc.

Tubes for Storing Paper, for 24 30 86 42 in. for 10 yard rolls, each

No. 219 has screw cap. 219X. for 50 yard rolls, each \$

No. 219X has pull off cover.



HELIOS BLUEPRINT PAPERS.



Reduced fac-simile of label of prepared Helios Paper.

Helics Paper, the first Blueprint Paper introduced by us, is still acknowledged to be the best and most reliable. For fine blueprints, it has no equal.

Schoo Paper, prepared, medium,

0 8

42

54* in. wide,

220. per roll of 10 yards

220X. " " " 50 "

*The 54 inch width is prepared to order only.

PARCHMINE BLUEPRINT PAPERS.



Reduced fac-simile of label of prepared Parchmine Paper.

Parchmine Papers are fine blueprint papers, which will often be found useful on account of their great strength and toughness which adapt them for prints intended to be filed for record or to stand much handling.

PARCHMINE PAPER, prepared, medium,

30 36

49

54* in. wide,

£44. }

per roll of 10 yards . . .

222X, " 50 ".

*The 54 inch width is prepared to order only.

Digitized by Google



COLUMBIA BLUEPRINT PAPERS.





Reduced fac-simile of labels of prepared E. T. and Columbia Papers.

Columbia Papers are intended for the more general employment of blueprints, where the price is a consideration, as for distribution, proposals, etc. They compare favorably with the papers generally put on the market as "First-class blueprint paper."

COLUMBIA PAPER, prepared, thin,

86 42 in. wide.

224 L. per roll of 10 yards 224 LX. 50

COLUMBIA PAPER, prepared, medium,

86 54* in. wide,

224. per roll of 10 yards

224 X. 50

COLUMBIA PAPER, prepared, thick,

54* in. wide. 86 42

224 H. per roll of 10 yards

224 HX.

*The 54 in. width is prepared to order only. 224 H is old No. 2241/4; 224 HX is old No. 2241/4 X.

E. T. BLUEPRINT PAPER. (Mailing Weight.)

E T. Paper is of the highest quality, very thin and tough and is intended for prints for mailing, saving postage by its light weight.

 \mathcal{E} . Paper, prepared, (extra thin, mailing weight),

30 36 42 54* in. wide,

225. per roll of 10 yards 225X. " 50

*The 54 in. width is prepared to order only.

We can furnish our prepared papers also in sheets, if ordered in reasonably large quantities, but we do not list sizes, as they are cut to order.

Sample Prints sent on application.



COLUMBIA BLUEPRINT CLOTHS.



Reduced fac-simile of label of Columbia Blueprint Cloth.

Columbia Blueprint Cloth on account of its strength is preferred for prints intended for rough handling, especially in out-door work.

COLUMBIA CLOTH, prepared, thin,

per roll of 10 yards 228L. 228LX. 50

36 42 in. wide,

COLUMBIA CLOTH, prepared, medium,

30

42 54* in. wide.

per roll of 10 yards 228, 50 228X.

227 is old No. 227%.

"The 54 in. width is prepared to order only. For Unsensitized Columbia Cloths, see page 25.

BLACK PAPERS. **PROCESS**

(Require water bath only.)



Reduced fac-simile of label of Umbra Paper.

The Umbra is a positive paper, giving an exact fac-simile of the original drawing in clear Black lines on a white ground. As the prints are positive, they do not reverse light and shading as is the case with a blueprint. Umbra prints can be colored, shaded, altered, etc., just like an original drawing.

The Umbra Paper requires no chemical bath, but is developed in a waterbath, like

blueprint paper.

Millow Black Process Paper, prepared,

36 in. wide, thin, per roll of 10 yards 226 is old No. 2271/4T. 80 86 42 in. wide, medium, per roll of 10 yards



MADURO PAPERS AND CLOTHS.

Negative Prints: White Lines on Black-Brown background.
Positive Prints: Black-Brown lines on White background.
(Maduro Prints serve also as Negatives for making Positive Prints.)



Reduced fac-similes of labels of Maduro Paper and Cloth.



Maduro Paper and Cloth give a negative, white-line copy of the original on blackbrown background. As this background is imperious to light, these prints (when made on IHIN MADURO PAPER or CLOTH), can be used as negatives from which any number of POSITIVE PRINTS of the original can be taken. When many prints are to be made from one tracing, a number of Maduro prints on thin paper can be made, and used as negatives to make many positive prints simultaneously and without risk of damaging or wearing the original tracing. To save making new drawings when corrections or alterations of tracings are necessary, a negative of the tracing should be made on thin Maduro Paper and from this a positive print made on thin Maduro Paper, with the portion to be altered or corrected blanked out by inserting opaque paper between the negative and the positive print which is being made. The corrections can then be drawn in with ink and the amended positive print used the same as a tracing.

BLUEPRINTS OR MADURO PRINTS FROM A (NEGATIVE) MADURO PRINT ON THIN PAPER OR CLOTH, WILL BE FAC-SIMILES OF THE ORIGINAL DRAWING OR TRACING, I. e. BLUE OR BLACK-BROWN LINES ON A WHITE BACKGROUND.

A box of Fixing Salt, 229 S., and directions furnished with each roll.

Paper, prepared, very thin, (also for negatives).

80 86 42 54* in. wide, 229 T. per roll of 10 yards \$ 229 TX. "50"

None Paper, prepared, medium, 30 36 42 54° in. wide, 229 M. per roll of 10 yards \$ 229 MX. " "50 "

The 54 in. width is prepared to order only.

Oloth, prepared, thin, 30 36 42 in. wide, 229 CL. per roll of 10 yards 8 229 CLX. " "50 "

Cloth, prepared, medium, 80 86 42 54° in. wide, 229 C. per roll of 10 yards \$ 229 CX. " " 50 "

Masure Cloth, like Columbia Cloth, is very strong and tough, and adapted for prints for out-door use or rough handling.

*The 54 in. width is prepared to order only.

Madwo Fixing Salt, 4 8 16 oz. box. 229 \$.... per box, \$



UNSENSITIZED (NOT COATED) B. P. PAPERS AND CLOTH

FREQUENTLY USED FOR DRAWING PURPOSES.





Solios Paper, unsensitized, medium. 36 42 54 in. wide, per roll of 50 yards. E. T. Paper, unsensitized, very thin and tough, mailing weight. 54 in. wide. per roll of 50 yards . \$ PARCHMINE PAPER, unsensitized, medium. 42 54 in. wide, per roll of 50 yards 234. COLUMBIA PAPER, unsensitized, medium. 42 54 in. wide, per roll of 50 yards \$ 234 L. COLUMBIA PAPER, unsensitized, thin. 80 36 42 in. wide, per roll of 50 yards.\$ 234 H. COLUMBIA PAPER, unsensitized, thick. 36 42 54 in. wide, per roll of 50 yards \$ 234 H is old No. 2341/4. 238. COLUMBIA CLOTH, unsensitized, medium. 86 42 54 in. wide, per roll of 10 yards... \$ 238 L. BLUEPRINT CLOTH, unsensitized, thin. 42 in. wide, per roll of 10 yards

Samples sent on application, or general sample book for 15c.



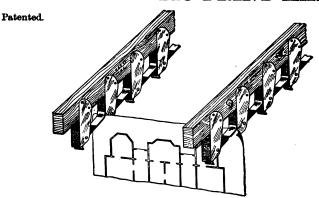


ERASING FLUIDS AND CRAYONS

for making Alterations and Additions on Prints.

240 W.	HELIOS	Erasing Flu	uid, fo	or		
		Blueprints,	white,	per	bottle	8
240 R.	đo.	do.	red,	٠,,	"	-
240 Y.	đo.	do.	yellow,		"	
240 M.	MADURO	Erasing Flu	id,			
	for I	Aaduro prints	s, white,	"	"	
243.	WHITE C	RAYON,* for i	narkin	g oi	a blue r doz, s	B

K & E AUTOMATIC PRINT HANGER.



	(& E	Automatic	Print	Hanger,	bar	with	10	holders,	eac	h bar	- 8
249 -5.	"	44	44	"	66	66	20	16	"	66	
249-6.	51	46	66	"	"	46	25	"	"	"	
249-7.	"	"	44	"	"	"	30	66		"	
249-8.	"	66	"	44		"	35	"	44	"	
249-8.	"	"	"	44		"	35	44	"	"	

We quote single bars, as it depends upon the size of the print whether it requires 1 or 2 or more bars to prevent sagging of the wet print between the points of suspension.

This automatic hanger for blueprints, etc., economizes space, saves much time and labor in drying prints, prevents their crumpling, and will not tear the paper. The metal holders are attached to a wooden bar, each holder having a lossely jointed tongue. When a print is inserted it raises the tongue which, dropping back, firmly locks the print. To remove the print, the tongue is raised by extending one finger under it. The metal holders are about 2½ inches apart, giving ample circulation of air between the suspended prints.

SPRING CLIPS.



249-3. Spring clips for clamping prints when drying doz. \$

^{*}For other white pencils for marking on biueprints, see heading "Pencils."



STANDARD

PROFILE AND CROSS SECTION PAPERS AND CLOTHS.

In sheets and in continuous rolls.

Please order by number.



Reduced fac-similes of labels of Profile Papers.



We call attention to the quality of the paper—a fine tough drawing paper—which we use for our "Standard" Profile and Cross Section Papers. Standard Profile and Cross Section Cloths are recommended in preference to mounted Profile paper for outdoor use, as they will stand much rough handling and suffer less in unfavorable weather.




Plate A, 4×20 to the inch.

SHEETS.														sheet
250 G.	green,	engraving	15	×42	in.,	Drawing	Paper				•	quire	\$	8
250 R.	orange	"	15	\times 42	**	do.	do.					"		
					CO	NTINUOUS.								yard
253 G.	green,	engraving	20	in.	wide	e, Drawin g	Paper			50	y'c	l roll	8	8
253 R.	orange		20	66	"	do. `	do.			50	٠,	46	_	
254 G.	green	66	10		"	do.	do.			50		"		
254 R.	orange	66	10		"	do.	do.	•		50		* **		
255 G.	green	66	20		" I	nounted o		in,		20	"	**		
255R.	orange		20		"	_do	do.			20	"	"		
257 R.	orange	"	20		"	Tracing P				50	"	"		
257∮R.	·	46	10		"	_ do			-	50	"	"		
258 R:	orange	"	20		"	Tracing C			-	20	"	"		
258 R.	orange	"	10		"		do.			20	"	- 66		
259 G.	green		20			Columbia		•		20	44			
259 R.	orange	44	20	66	"	do.	do.			20	"	• 6		

All "Standard" Profile Papers and Cloths bear this trade mark along the margin.



"STANDARD" PROFILE PAPERS AND CLOTHS.

(TRADE MARK)

In sheets and in continuous rolls.

Please order by number.




Plate B, 4×30 to the inch.

SHEETS.

260G.	green,	engraving	18	}×4	e in	., Drawi	ng Paper,	\mathbf{q}	uire	\$		sheet	\$
260R.	orange	"	13	×42	"	do.	do.		"			"	
					C	ONTINUOU	S.					•	yard
263 G.	green,	engraving	20	in. v	vid	e, Drawir	ig Paper,		50	y'd	roll	\$	8
263 R.	orange		20		"	do.	_		50		"		
264 G.	green	"	9	"	"	do.	do.		50	"	**		
264 R.	orange	"	9	"	"	do.	do.		. 50	"	"		
265G.	green	"	20		"		on muslin	,	20	"	"		
265 R.	orange		20		"	do.	do.		20	"	"		
267 R.	orange		20				Paper, .				46		
267⅓R.			-	"	"	_ do.	do				"		
268 R.	orange		20				Cloth, .				"		
269 G.	green	"	20				a Cloth,				"		
269 R.	orange	"	20	"	"	do.	do.		20	"	"		
	-												
											-	1 12	-00
												100	
				73133	2 (2								
												100	
						100							
				- 4		9.0						21270	
				4.00		and a state of	,				, ,	11 11 17	

Plate C, 5×25 to the inch.

SHEETS ONLY.

270G.	green, er	igraving	$15 \times 42 \text{ in.}$	Drawing	Paper,	quire \$	sheet \$
270R.	orange	"	15 × 42 "	do.	do.	"	"

All "Standard" Profile Papers and Cloths bear this trade mark along the margin.

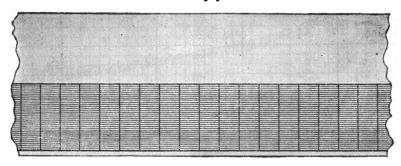


"STANDARD" PROFILE-PLAN PAPERS AND CLOTHS.

(TRADE MARK)

in continuous rolls.

Width of paper 22 in.



In Profile-Plan Paper, the profile ruling with its margin is only half the width of the paper, the other half being left blank for sketching difficult cuts or fills, embankments or excavations etc. and for explanatory notes. This is a very convenient and accurate method, which saves referring to several maps for the same information. In mapping complicated cuts, fills, embankments, etc., it is indispensable.

45	0			O D 71 - 1	17777110	22.257						12000	
				-	-	-			1			1	
				100					1111		- 0	71 61 77	
					-							F-20/2/17	
					117.00	0.1150.024			-				
	-	_		-	-							-	
-	-	_	_	-	-	- 17-17	-	-	-	-	-		-
_	_		-	-	10000	10000	-		-	-	-	-	-
	_			_	-	-	_	-		-			_

Plate A. 4 x 20 to the inch.

Standard Profile-Plan Papers and Cloths,													
253 H.G. green	n, engravin	g 10 in.					50	y'd	roll	8	8		
253 H.R. oran	ge, ''	ī 10 ''	"	do.	do.		50	- "	" "				
254 H.R. oran	ge, ''	5 "	"	do.	do.		50	"	"				
257 H.R. oran		10 "	"	Tracing	paper,		50	"	"				
257 H.R. oran	ge. "	5 ''	**	do.	do.		50	"	"				
258 H.R. oran	ge, "	10 ''	"	Tracing	cloth,		20	"	44				
258 H.R. oran	ge, ''	5 "	66	do.	do.		20	"	"				
254 H.R., 257½ H		H.R., w	idth of	paper 11 i	n.								

			-		-		-	-	-	-		-	
			-										
			_			_						_	_
			-	-		_							
-	_	-	-	-	-	-	-	-			_		_
		_											
_	_	_	-	_	_					-	_	_	+

Plate B. 4x30 to the inch.

	Standar	d Profile-I	Pla	n I	apers	and Clo	ths,				yard
263	H.G. green, e							50	y'd	roll	\$ 8
263	H.R. orange,	٠,,	9		"	do.	do.	50	٠,٠	"	
267	H.R. orange.	44	9	"	44	Tracing	paper.	50	"	"	
268	H.R. orange,	"	9	"	"	Tracing	cloth,	20	"		

All "Standard" Profile Papers and Cloths bear this trade mark along the margin.





"STANDARD" CROSS SECTION PAPERS AND CLOTHS.

(TRADE MARK)

In sheets and in continuous rolls.

Please order by number.





10 × 10 to the inch, Nos. 280, 281 and 283 to 289,

"

289 G.

289 R.

green

orange

10 \times 10 to the inch. 5th line heavy, Nos. 282 and 282 $\frac{1}{2}$.

66 66

"

20

20

SHEETS.

280 G.	green,	engraving	16×20	in.,	Drawing	Paper,	quire \$	sheet 8
280 K.	orange) "	16×20	"	do. ¯	do.	- "	"
280 B.	blue		16×20	"	do.	do.	**	"
281 R.	orange	66	16×20	"	Tracing	Paper,	"	"
				CON	ITINUOUS.			yard

green, engraving 24 in. wide, Drawing Paper, 50 y'd roll \$ 2821. green 24 " Tracing Paper, 50 283G. green 20 " Drawing Paper, 50 283 R. orange 20 " do. do. 285 G. green 20 " " mounted on muslin, 20 285 R. 20 " orange do. do. 20 287 R. 20 " " Tracing Paper, orange 50 " " 288 R. " 20 " " Tracing Cloth, orange " 20 "

20 "

" Columbia Cloth,

do.

do.

16×16 to the inch.

SHEETS.

290 G.	green, eng	raving			Drawing	Paper,	quire 🕏	sheet	8
290 R.	orange	44	17×22	"	do.	do. Ó	- "	66	•
290 B.	blue	66	17×22	66	do.	do.	6.6	44	
291 R.	orange	"	17×22	"	Tracing	Paper,	"	44	
				CO	NTINUOUS.				vard
293 G. 293 R.	green, engr	raving "	20 in. v 20 "	wide,	Drawing do.	Paper, do.	50 y'd rol 50 " "	1 \$	\$

All "Standard" Cross Section Papers and Cloths bear this trade mark along the margin.



"STANDARD" CROSS SECTION PAPERS AND CLOTHS.

(TRADE MARK) In sheets and in continuous rolls.

Please order by number.

				#												ľ	1	1	44	44	#	44			

Millimeters.

SHEETS.


											sheet
300 G. 300 R. 300 B. 301 R.	green, orange blue orange	••	40×5 40×5 40×5 40×5	0 "	do. do.	Paper, . do do Paper, .		quire	* *		8
				CO	NTINUOUS	i.					yard
308 G. 308 R.	green, orange green orange orange orange orange orange orange orange orange	" " " "	50 cm 50 "" 50 "" 75 "" 75 "" 75 "" 75 "" 75 ""	66 66 66 66 66 66 66	do. mounted do. Drawing do. Tracing do Drawing	do. on muslin do. Paper, do. Paper, do. Paper, l on muslir do. Cloth,	50 , 20 20 50 50 50 50	66 66 66 66 66 66 66 66 66 66 66 66 66			*
+1	1	 		1-1-	+++	 - - -	++	- - -	+-	1-1	
++	+++	╅┼┼┼	++	╁┼	+++	 	++	++	++	+	++
++	111	 	++	+	1-1-1-	 	+	++	11	+	++-

		;	8×8 to the	e inch, fif	h :	lines he	avy.		sheet
310G.	green,	SHEETS	engraving	$16\frac{1}{4} \times 21\frac{7}{8}$	in.,	Drawing	Paper,	quire 🏶	8
310R.	orange	"	"	$16\frac{1}{4} \times 21\frac{7}{8}$	"	do.	do.	44	
310B.	blue	"	44	$16\frac{1}{4} \times 21\frac{7}{8}$	"	do.	do.	"	
311 R.	orange	"	"	$16\frac{1}{4} \times 21\frac{7}{8}$	"	Tracing	Paper,	"	

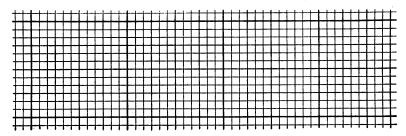
All "Standard" Cross Section Papers and Cloths bear this trade mark along the margin.







			5 ×	5 to th	e h	alf-inch.				sheet
320G.	green, S	HEETS,	engraving	16×20	in.	Drawing	Paper,	quire	\$	8
320R.	orange	66	"	16×20	"	do.	dò. ´	- "	-	
320B.	blue	"	"	16×20	"	do.	do.	"		
321R.	orange	"	61	16×20	"	Tracing I	Paper,	æ		
		10×1	0 to the inc	h with	eve	ery secon	d line	heavy.		
324.	green.	SHEETS	. engraving	16×20	in.	. Drawing	Paper.	auire	\$	8

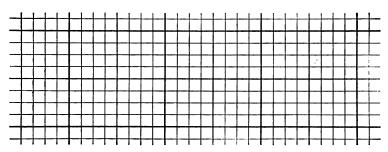


12 × 12 to the inch.

322. green, Sheets, engraving 16 × 20 in., Drawing Paper, quire \$
All "Standard" Cross Section Papers bear this trade mark along the margin.

SIMPLEX CROSS SECTION PAPER.

In continuous rolls. Simplex Cross Section Paper is intended for architectural and mechanical full-size detail sketches.



 8×8 to the inch.

326R.

orange, continuous, engraving 30 in. wide,
Simplex Detail Paper, 50 y'd. roll, \$
do. do. White Detail Paper, 50 y'd. roll, 326 D.

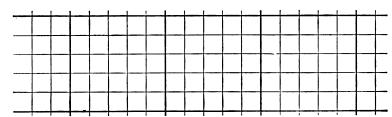
yard \$

sheet

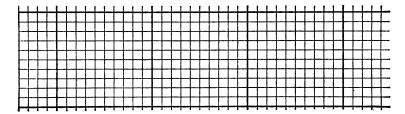


RULED CROSS SECTION PAPERS

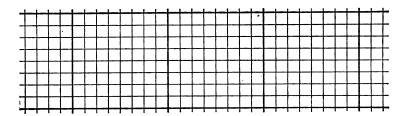
IN SHEETS. DRAWING PAPER.



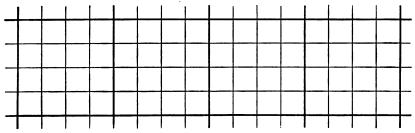
330. Sheets, 16×21 in., 5×5 to the inch, ruled blue quire ream



331. Sheets, 16 \times 21 in., 10 \times 10 to the inch, ruled blue . . . quire ream



332. Sheets, 16×21 in., 8×8 to the inch, ruled blue . . . quire ream



333. Topographical Paper, Sheets, 16 × 21 in., 400 feet to the inch, ruled red and blue quire



CONSTRUCTOR'S SKETCH PAPER.

111111111111	 	111111111111111111111111111111111111111	

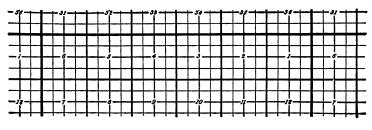
10×10 to the half inch, fifth lines heavy.

334 A.	Sheets,	neutral	tint,	engraving	g 5	×	71 in.,	Tracing P	aper.	quire \$
334 AR.	"	orange		"	5	×	71 in.,	"	" .	- "
334 B.	"	neutral	tint	"	5	×	7½ in.,	Drawing	".	"
334C.	"	neutral	tint	"	71	×	10 in.,	Tracing	" .	**
334CR.	46	orange	•	**	71	×	10 in.,	4.6	".	"
334 D.	46	neutral	tint	"	71	×	10 in.,	Drawing	".	44
334 E.	"	neutral	tint	**	10	×	15 in.,	Tracing	" .	"
334 ER.	"	orange		"	10	×	15 in.,	"	"···	**
334 F.	"	neutral	tint	"	10	×	15 in.,	Drawing	".	"
334½. (Pross Se	ction Ti	acin	g Paper (10>	<10	to the	half inch)	, fifth	line
	heav	y, neutr	al ti	nt, engrav	ing	20	in. wi	de, Tracing	Paper	, per
	50 y	d roll .						. \$	per y	ard 🕏
	_	Like	Cont	ractor's Sk	etck	ı Pa	per but	continuous.	_	

This paper is printed in a neutral tint and in orange. The lines are indelible, and can be photo-printed. We recommend it for the use of mechanical engineers, students, etc.


CROSS SECTION PAPERS RULED OR PRINTED, OR OTHER DESIGNS THAN HERE LISTED, MADE TO ORDER IN REASONABLE QUANTITIES. PRICES QUOTED ON INQUIRY.

TOWNSHIP PAPER.





LOGARITHMIC CROSS SECTION PAPERS. DURAND'S LOGARITHMIC PAPER.



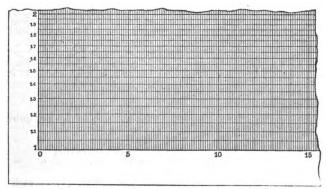
336. Sheets, engraving 10 × 10 in., drawing paper, neutral tint, sheet doz.

On this paper the scales in each direction are logarithmic instead of uniform as in other cross section papers. The numbers and divisions marked are placed at such points that their distances from the origin are proportional to the logarithm of such numbers instead of to the numbers themselves. Among the various relationships which may be represented by means of this paper, are: Circumferences and areas of circles in terms of their radii or diameters, or the inverse; moments of inertia and radii of gyration in terms of a linear dimension, or the inverse; length of pendulum and time of oscillation; powers and roots of any and all indices; weights of a series of bodies of the same substance and form but of varying size, or the inverse, in terms of a linear dimension; sizes of shafts, struts, tie bars, etc., in terms of varying load, or the inverse; shearing stress, bending moment or deflection of beams, or the inverse, in terms of load, etc., etc.

JENSEN'S LOGARITHMIC PAPER.

336 J. Sheets, engraving 10 × 10 in., bond paper, printed in orange, sheet \$ per doz. \$ per hundred

Jensen's Logarithmic Paper is similar to Durand's, but has two logarithmic scales in each direction, instead of one.




336 P Logarithmic Papers per sheet \$ per dozen \$

This is a special logarithmic drawing paper, in sheets 16×31 in,, engraving 25×50 cm.
The ordinate measures 25 cm, and is divided into logarithmic divisions, the space from 1 to 2, having twenty sub-divisions and from 2 to 3, 3 to 4 etc., up to 10, having ten divisions.
The absicissa is divided into equal parts of one millimeter.



WEBB'S CO-ORDINATE PAPER.



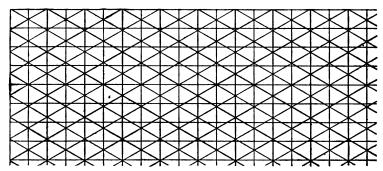
Webb's Co-ordinate paper is a convenient and accurate cross-section paper for drafting rooms, technical schools, laboratories, etc. It is printed from accurate engravings in a neutral clive tint which can be photographed or photo-printed. The scale of the rulings is between the English and French (½ inches and centimeters) subdivided 10×10. The lines of Nos. 337 to 337-iL are numbered in two directions for ready reference to any point on the paper and the sheets are punched for portfolio binding. A table of natural tangents is printed on the margin of some of the larger size sheets, for laying off angles.

337.	Best 3	Linen	Record	l Paper,	8½×11¾	in.,	180×220	square	s, sheet	8
337 L.	"	"	**	"	118×17#	"	240×350	- «	66	
337-1.	Best	thin	Bond	Paper,	81×111	"	180×220	"	"	
337-1L	. "	"	"	- "	118×179	"	240×350	4	46	
337-2.	66	"	66	"	8°×101	"	160×220	66	44	
337-2 L	. "	66	66	"	104×16	"	220×330	"	"	
337-3.	Smoo	th D	rawing	Paper,	8 × 10½	"	160×220		er block of 50 sheet	ts

For Nos. 888 A-H and 889, see page 40.

For Nos. 340, 341 and 3411/2, see pages 41 and 42.

ISOMETRIC CROSS-SECTION PAPER.

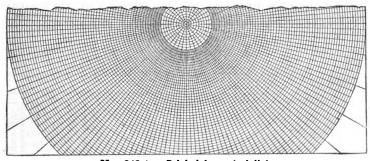


No. 842. Printed in neutral tint.

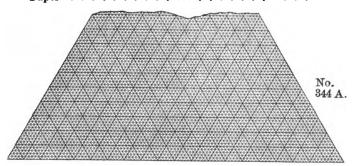
0404	To the Change and an array and the second	
342 A.	Isometric Cross-section paper, sheets, engraving	_
	6 × 9 in., Drawing Paper per quire	8
342 B.	Isometric Cross-section paper, sheets, engraving	٠
	9 × 12 in., Drawing Paper	
342 C.	Isometric Cross-section paper, sheets, engraving	
	12 × 18 in., Drawing Paper " "	
342AP.	Isometric Cross-section paper,	
• • • • • • • • • • • • • • • • • • • •	Pad of 40 sheets, No. 342 A, 6×9 in each	
342 BP.	Isometric Cross-section paper,	
	Pad of 40 sheets, No. 342 B, 9 × 12 in "	
342 CP.	Isometric Cross-section paper,	
	Pad of 40 sheets, No. 342 C, 12 × 18 in "	



POLAR CO-ORDINATE PAPER.



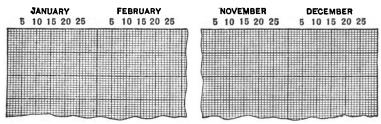
No. 343 A. Printed in neutral tint.



344 A. Triangular Co-ordinate Paper per quire \$

For the graphical expression of three variables composing a constant sum. The engraving is an equilateral triangle, each side 200 mm. long, divided into 100 equal parts. These divisions are connected by rulings parallel to the sides, every fifth line heavy; printed on tracing paper; sheets 8%×12% in.

For No. 345, A-D, see page 40.



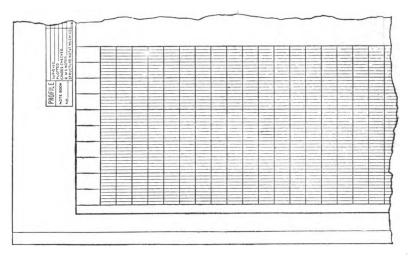
348. "Progress" Cross Section Paper (for statistical work).

The engraving is 7×12 in., including border lines, on tracing paper 84×14 in. The base line is divided into 866 equal parts, corresponding to the number of days per year (865 or 866). Heavy lines separate the twelve months, the names being printed at the head of each column. Of the 200 horizontal lines, every tenth line is heavy to facilitate reading.



FEDERAL AID SHEETS.

as recommended by the U. S. Department of Agriculture, Office of Public Roads and Rural Engineering.



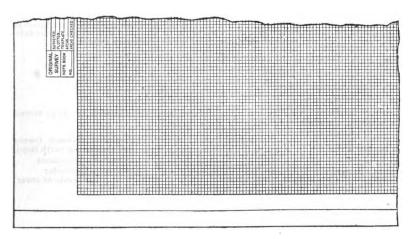
No. 346-2P

346-1P. Plan Profile Sheet, orange, Tracing Paper, size of sheet 23×36 in., size of border line 22×33\frac{1}{2} in., size of profile	
10×331 in. Profile lengthwise ruled to the half inch, in	
height to one-tenth of an inch. Two titles for profile	
and plan on left-hand side of sheet, outside of border	
line	\$
346-1C. Plan Profile Sheet, like No. 346-1P. but Imperial Tracing	
Cloth per hundred	\$
346-2P. Double Plan Profile Sheet, for flat profiles, orange,	
Tracing Paper, size of sheet, border line and titles like	
No. 346-1P. Profile beginning at the bottom of the	
sheet has the same ruling as sheet No. 346-1P. on the	
first quarter of the sheet; size of profile 5×32 in.; the second quarter is blank, the third quarter bears a profile	
like the first quarter, and the fourth quarter is blank.	
	*
346-2C. Double Plan Profile Sheet like No. 346-2P. but Imperial	
Tracing Cloth per hundred	*



FEDERAL AID SHEETS

as recommended by the U.S. Department of Agriculture, Office of Public Roads and Rural Engineering.



No. 346-3 P.

346-3 P. Cross Section Sheet, orange, Tracing Paper, size of sheet 23×86 in., size of border line 22×33½ in., size of profile 21×33½ in. Profile 10×10 to the inch, every tenth line heavy. Two titles for Original Survey and Final Survey on left-hand side of sheet, outside of border line, per hundred	
346-3C. Cross Section Sheet like No. 846-3P, but Imperial Tracing Cloth	
346-4 P. Plan Cross Section Sheet, orange, Tracing Paper, size of sheet, border line and titles like No. 346-3 P. Cross section ruling beginning at the bottom of the sheet is the same as on 346-3 P. It fills half of the sheet, size of profile 10×38½ in.; the second half being blank per hundred	
346-4C. Plan Cross Section Sheet, like No. 346-4P. but Imperial	•



į,

"STANDARD"

BLANKS FOR THE BUILDING TRADES.

BLANK FORM SPECIFICATIONS AND REMINDER.

For Frame and Brick Buildings, costing from \$500 to \$15,000.

The attention of Architects and the Building Trades is called to these IMPROVED FORMS of Specifications, Contracts, etc. We call special attention to the fact that this revision of the form of Contract, including Bond and Contractor's Statements, etc., is based upon the revised Lien Laws. Appreciation of the previous editions has induced us to spare no expense for legal and architectural talent to bring the new edition up to date. The fly-leaf "Reminder" is highly appreciated by the profession in general.

The fly-	eaf "Reminder" is highly appreciated by the profession in general.
338 A.	STANDARD SPECIFICATIONS.
	Single sets
	Dozen sets
	100 sets
	"Standard" Blank Form Specifications consist of fourteen sheets in stron cover, containing the following blank forms:
Plaster Carpent Painter	Cut Stone Iron, (Structural) and Contractor (with Bond
	SEPARATE BLANK FORMS.
338 C.	BUILDING CONTRACT,
	Per 100 \$ per quire \$
338 D.	BUILDING CONTRACT—WITH BOND,
	Per 100 \$ per quire \$
338 F.	CONTRACTOR'S STATEMENT, Per 100 \$ per quire \$
2200	The second secon
338 G.	MECHANIC'S LIEN NOTICE, Per 100 \$ per quire \$
00011	The state of the s
338 H.	WAIVER OF LIEN, Per 100 \$ per quire \$
000	
339.	ARCHITECT'S CERTIFICATE BOOK, Per book (100 blanks with stubs) \$
	Tel book (100 blanks with stubs)
	STANDARD DOCUMENTS
OF	THE AMERICAN INSTITUTE OF ARCHITECTS.
349 A.	Agreement and General Conditions, in cover, each
349 B.	Bond of Suretyship
349 C.	Form of Sub-contract
349 D.	Letter of Acceptance of Sub-contractor's Proposal "
349 E.	Standard form of Agreement between Owner
VTU G.	and Architect on the percentage Basis "
349 S .	Complete Set




ATLAS TIME RECORD AND EXPENSE SHEET.

	No.	NAME		_	
****		20071	_	_	=
┡	BATE	DESCRIPTION OF WORK	-		Ш
15	1				-
KOTOAT	1				\vdash
Ħ					-
-	_			├	-
1					-
TURBOAT					\vdash
12					\vdash
5				_	
WEDNESDAY					
ă		· · · · · · · · · · · · · · · · · · ·			
1					
-					
Į į					
TRUMBAY					
-	_				
L					
PAGE					
15			ļ	ļ	\Box
-				_	
1			L	ļ	
BATTURDAY			ļ	<u> </u>	\vdash
15					\vdash
-	-		_	-	_
1					-
L					
		"attan" time encouse Published by Exervel a name on, my	1		
_					

340. Atlas Time Record and Expense Sheet, size of sheet 5³/₄×9 in. for keeping a correct, simple and rapid record of the time spent on any work. 82 sheets with paper cover cook.

CRESCENT CERTIFICATE BOOK.






MONARCH CERTIFICATE BOOK.

Geettheste No	Gentlew He.
Number of Payment	This is to Certify That under the terror of the contract deled
Dalling	M contractor for contract to the
Cert. gives to	payment amounting to
Contractor for	Associated Contract, 0 Additions, Total, 5 Duductions, 0 Total, 5 Duductions, 0 Duduct
Dedectors, 8 Total, 8 Ann'el filir Core, 8 Total, 9 Total	Am't of this Core. 3. Previously Paid. 8. Total paid to data. 3. Salance, 5.
Total paid to date, \$	8 //9 Received from
	as per above Certificate.

CROSS SECTION BLOCKS.

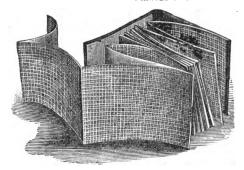


357 A.	size of sheet	5	X	7	in.,	10	X	10	to	the	inch,	24	sheets,			each 🕏
357B.	do.	5	×	7	"	8	X	8	"	"	"	24	"			"
357 C.	do.	$12\frac{1}{2}$	×	20	cm.,	me	tri	Э,				24	"			"
358 A.	do.	7	X	10	in.,	10	X	، 10	6	"	"	24	"			"
358B.	do.	7	×	10	"	8	X	8 4	4	"	"	24	"			"
358C.	do.	20	×	25	cm.,	me	tri	Э,				24	46	•	•	"



PROFILE AND CROSS SECTION BOOKS AND BLOCKS.

PRINTED IN GREEN.





No. 350.

850 closed.


PROFILE BOOKS, CONTINUOUS.

Flexible morocco Covers with Flap and Clasp.

Thin, tough paper mounted on muslin and folded like a map, so that these books take the place of the continuous (roll) profile paper.

Each double page contains six thousand feet—a "Section," as generally laid out for the construction of a road.

350- 12. P 350- 25. 350- 50. 350-100.	late A.	4×20 to	the inch,	engraving " " "	5 × 7½ in., " "	12 25 50 100	"	eash \$
351- 12. P 351- 25. 351- 50. 351-100.	late B.	4×80 to	the inch,	engraving 4	la × 7½ in., " " "	12 25 50 100	"	esch &
351M- 25. 351M- 50. 351M-100 351M-200.	Metric " "	green, " "	engraving " "	10 × 20 cm "	., 25 pages, 50 '' 100 " 200 "	, · •		ch \$



Cross Section Books.

FLEXIBLE COVERS, WITH FLAP AND PENCIL LOOP, 60 LEAVES.

359A. 10 \times 10 to the inch, engraving, 4×8 in., both sides . . . each \$ **359B.** 8×8 every 8th line heavy, 4×8 " " " . . . "



ENGINEER'S

Our Field and Cross-section Books are superior to all others. The paper is of excellent quality
These books are bound in sheepskin in the best and most substantial manner
OTHER PATTERNS OF FIELD, CROSS-SECTION AND RECORD BOOKS

	V			TOTION AND	
	İ				
				į	
		•			
				1	
				- 1	
360. Field	Book 44 × 74	in 80 leas	res right_han	d nage 8 ver	tical lines to
361. Field	Book, 4\(\frac{1}{2}\) \times 7\(\frac{1}{2}\) Book, like No. No.	360, but 60 le	aves, with Keitl	h's and Hall's	Tables
361 \$. "	" " No.	861, but 41 >	< 7 in.,		
		1		İ	
		Í			
		ļ	İ		
		1			
		1		i	
		ļ	-		
	•	'			
		 	 		
		ł	i	1	
363. Minin	g Transit Book or each 10 min	k, 48×71 in.	, 80 leaves, ri	ght-hand page	8×8 to the
10	or each 10 min	utes of arc, a	nd Hall's ladies	3	
				1	
	1			1 .	
	1				
·	l l			1	
•				1	1
	1		İ		
		<u> </u>			
		ı		1	
				+	
	1	ı	1	1	1

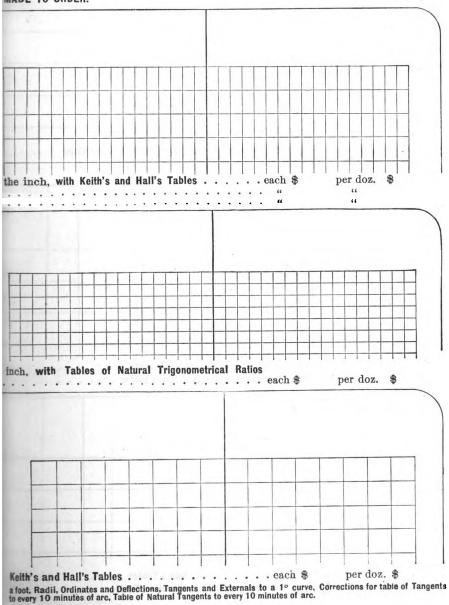
364. Field Book, $4\frac{6}{8} \times 7\frac{1}{4}$ in., 80 leaves, right-hand page 4×4 to the inch, with Keith's Tables (for R. R. Engineers) consist of: Minutes in decimals of a degree, inches in decimals of and Externals to a 1° curve, Table of Deflections for Sub-chords, General Curve Formula, Table of Natural Sines



FIELD BOOKS.

and good weight, taking pencil or ink, and the rulings are correctly spaced and weather proof. and have round corners, board covers and round back, so as to open flat.

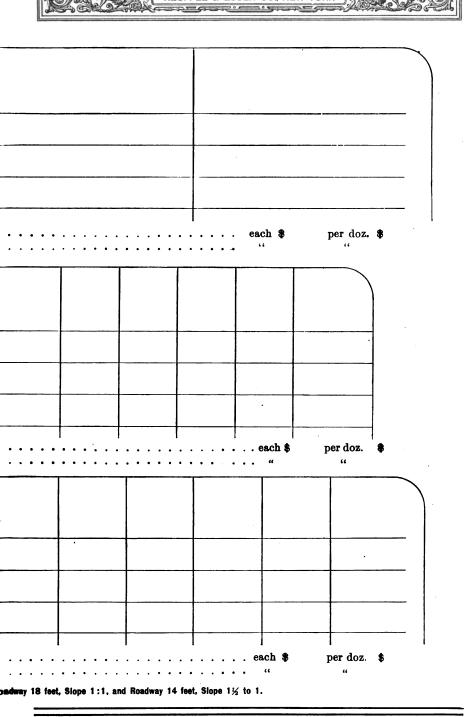
MADE TO ORDER.



Roadway 18 feet, Slope 1:1, and Roadway 14 feet, slope 11/2 to 1.

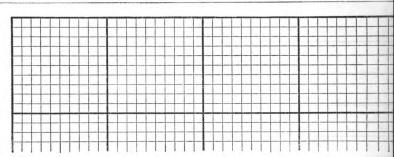
KEUFFEL & ESSER CO. NEW YORK

								<u>.</u>		
	·									
365. 366.			$, \frac{48}{8} \times 7\frac{1}{4}$					and Hall do.	's Table do.	s
			<u> </u>		T	Ť				
	Ì									
370.	Level	Book.	1} × 6 <u>}</u> :	in., 80	leaves.	with Ha	il's Tab	les	1	
371.			ike No. 8						• • •	• • • •
				ĺ						
									İ	
	V									
		+-								
		ļ								





CROSS SEC



375 S. Cross-section Book, $4\frac{1}{2} \times 7\frac{1}{4}$ in., 10×10 to the inch, 80 leaves, with Ha 375. Cross-section Book, $5\frac{1}{2} \times 7\frac{1}{2}$ in., 10×10 to the inch, 80 leaves, with Ha 376. Cross-section Book, $6\frac{1}{2} \times 8\frac{1}{2}$ in., 10×10 to the inch, 80 leaves, with Ha

SECTION.

	_		CUT OR FILL.							
Sta.	Elev.	Grade	Left C.	Right						

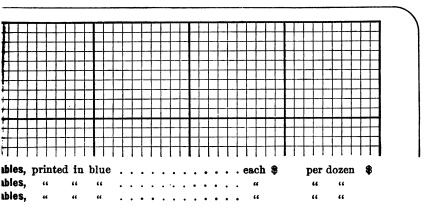
380. Earthworks Book, $5 \times 7\frac{3}{4}$ in., 80 leaves, with Keith's and Hall's Tab

-					-
				1 7	1
					-

385. Topographical Book, $5\frac{1}{2} \times 8\frac{1}{8}$ in., right-hand page 4×4 to the inch,



ON BOOKS.



						1				1			
	Al	REA	'S			C	ubi	c Y	ds.		Re	mai	rks
EXC	VATI	ON	Em	nban	kment	Exc	av.	Em	ıbank,				
ee pag	e 44)	• • •			• • • •	. eac	:h \$	11	per d	ozen	\$		
		1000											

.... each \$ per dozen \$



ENGINEER'S FIELD BOOKS.

AS DESCRIBED ON PAGES 44 TO 49 BUT WITH IMITATION LEATHER COVERS.

360 A.	Field	Book,	like	No.	8 6 0 but	with 1	Imi ta tion Leat	her
	Cov	7er,		· · .			each \$	per doz. 🏶
361 S. A.	do.	do.	like	No.	361 S.	do.	"	"
361 A.	do.	do.	like	No.	361	do.	"	"
363 A.	do.	do.	like	No.	363	do.	"	44
364 A.	do.	do.	like	No.	364	do.	44	"
365 A.	do.	d o.	like	No.	365	do.	46	"
366 A.	do.	do.	like	No.	866	do.	"	"
370 A.	do.	do.	like	No.	370	do.	44	44
371 A.	do.	do.	like	No.	371	do.	"	"
373 A.	do.	do.	like	No.	373	do.	44	"
374 A.	do.	do.	like	No.	374	do.	4	46
375 S. A.	do.	do.	like	No.	375 S.	do.	u	4
375 A.	do.	do.	like	No.	375	do.	"	u
376 A.	do.	do.	like	No.	376	do.	6	"
380 A.	do.	do.	like	No.	380	do.	ű	".
385 A.	d o.	do.	like	No.	385	do.	"	u

ENGINEER'S DUPLICATING FIELD BOOKS.


GENUINE LEATHER COVERS.

Original, as well as duplicate pages, are numbered. Original sheets are perforated, and may be placed in loose leaf folders if desired. On the inside of the back cover is a container holding six carbon papers in oil paper sheath. With Keith's and Hall's Tables.

361 D.	Field	Book,	rulir	ıg lik	ke No.	361 but with	n carbon pe	aper
	and	duplic	cate s	heet,			.each 🕏	per doz. 🕏
363 D.	do.	do.	like	No.	863	do.		"
366 D.	do.	do.	like	No.	36 6	do.	u	"
371 D.	do.	do.	like	No.	371	do.	"	"
374 D.	đo.	do.	like	No.	374	do.	,,	"



LOOSE LEAF FIELD BOOKS.



The binders have stiff covers of Black Imitation Leather, are extremely strong and durable and most suitable for rough field use. The mechanism is durable, works easily and its six rings guard against tearing of the sheets. Hall's Tables, printed on a heavy xylonite fly leaf, are included with the binders.

389.	Binder	only	for	Loose	Leaf	Field	Books,	71×41	in.			each \$
390.	"	"	"	"	"	66	"	61×4	"			44

We furnish loose leaves in sets of 50 leaves, which is about the carrying capacity of the binder. These leaves are not machine ruled but printed from an engraving like our Field Books and the ink is waterproof.

366

The following Loose Leaves fit Binder No. 389:

N361 L, Field Book rulings like No. 861

N 363 L. Mining Transit Book rulings like No. 363

N366 L, Transit Book rulings "

N374 L, Level Book rulings " " 874

The following Loose Leaves fit Binder No. 390:

N 371 L, (Level Book rulings like No. 371)

N 361L, N 363L, N 366L, N 371L, N 374L, Leaves for Loose Leaf Field Books, per set of 50 leaves N 861L is old No. 361%L. etc.

SURVEYOR'S CONVERSION TABLES.

395. Surveyor's Conversion Tables, rods to feet, chains to feet and vice versa; printed on tough paper in pamphlet form, with extra wide blank margin so that they can be trimmed to fit the field book into which they are inserted. each \$ post-paid \$



DRAWING INSTRUMENTS.

Before the war very few drawing instruments had been made in the United States; they were imported almost entirely from Europe. Among the imported drawing instruments our PARAGON brand occupied a unique position by reason of their extremely high quality. These instruments are specimens of the craftsman's art at its best; they cannot be produced by machinery. The artisans creating PARAGON instruments served a long period of apprenticeship, and their degree of technical proficiency can be attained only after years of training.

For those, who, in addition to accuracy and quality of workmanship, demand that beauty of finish and artistic touch which is characteristic of the work of the true craftsman, we are glad to announce that we are again able to furnish PARAGON DRAWING INSTRUMENTS fully up to the high standard of pre-war excellence.

DRAWING INSTRUMENTS NOW MADE IN THE UNITED STATES.

When in the course of the war we decided to take up the manufacture of drawing instruments in the United States, we were under the necessity of selecting designs adapted to regular manufacturing methods. This led to the production of our ANCHOR and PILOT DRAWING INSTRUMENTS, now recognized as preeminently the foremost American-made instruments. (see pages 86 to 98).

We are proud of the success attained in transplanting this industry into the United States; this involved such great effort and expense, however that we should be very loath to discontinue the manufacture of these instruments even when Europe is again able to supply drawing instruments in sufficient quantities. We trust, therefore, that we may count upon the loyal support of our patrons in the matter of keeping alive this new American industry.

ANCHOR DRAWING INSTRUMENTS represent the successful result of our efforts to produce a high-grade instrument of simplified construction, salable at a reasonable price. The symmetry of form and proper balance which we consider indispensable in any high-grade drawing instrument, have been maintained. The materials used, nickel-silver and fine tool steel, are the best obtainable. In the production of these instruments it has been our endeavor to uphold the high standard of perfection for which K & E products are well known.

PILOT DRAWING INSTRUMENTS are similar to our high-grade ANCHOR DRAWING INSTRUMENTS but are of simpler construction, intended to meet the demand for serviceable and durable instruments at a moderate price.






PARAGON INSTRUMENTS

WITH ESSER'S PATENT PIVOT JOINT.

• THE VERY BEST INSTRUMENTS MADE.

Each instrument stamped KEUFFEL & ESSER CO., or K. & E. CO., N. Y. Paragon.


We list the Paragon Compasses with Esser's Patent Pivot joint; also with the insertion pieces with round shank aligned by a steel feather and held in a spring socket. This construction dispenses with the thumbscrew. (See cuts 608, 610 R &c.)





PARAGON INSTRUMENTS.

Each instrument stamped KEUFFEL & ESSER CO., or K. & E. CO., N. Y. Paragon.




No. 611.				611 H. 612.		
611.	Compasses,	5	in.,	with fixed Needle Point, Pen, Pencil Point and Lengthening Bar	each	*
611 H.	do.	5	"	like No. 611, but with ${\bf Hairspring}$	"	
612.	do.	6 <u>1</u>	44	with 2 Steel Points, Pen, Pencil, Needle Point and Lengthening Bar	"	



PARAGON INSTRUMENTS.


Each instrument stamped KEUFFEL & ESSER CO., or K. & E. CO., N. Y. Paragon.



No. 6	06. 608.	$608\frac{1}{2}$.	610.			610 R.
606.	Plain Divid	ler, 5¾ in.	 .			each \$
607.	do.	63 "				46
608.	Hairspring	Divider, 5	in			"
608½.	do.	do. 5	u with	Joint in each le	g	"
609.	do.	do. 6	٠			"
610.	Compasses,	* '		Teedle Point, P Lengthening B	•	
610 R.	. do.	- '), but the inser hank (no thum		



Each instrument stamped KEUFFEL & ESSER CO., or K. & E. CO., N. Y Paragon.



No. 610 H.

610 HD.

610 H. Compasses, 6½ in. like No. 610, but with Hairspring . . each \$ 610 HD. do. 6½ " like No. 610H, but with improved Dotting Pen with 6 wheels "


610 K. Compasses, 64 in., with fixed Needle point, Knife Spring
Pen Point, Pencil Point and Lengthening Bar

The Knife Spring Paragon Bow Pens have a hinged upper blade actuated by a spring similar to a pocket knife, which either holds the pen open at 90 degrees or presses it firmly against the fixed blade.

Opening the pen for cleaning does not change the adjustment for width of line. For illustration of Knife Spring Pen, see page 68.



Each instrument stamped KEUFFEL & ESSER CO., or K. & E. CO., N. Y. Paragon.



431.	Three-legged Dividers, one leg adjustable for length, 6 in.
	Morocco Case, silk velvet lined each
433.	Proportional Dividers, 6½ in., for lines
435.	Proportional Dividers, finely divided for lines and circles,
	. 74 in.,
	Morocco Case, silk velvet lined



Each instrument stamped KEUFFEL & ESSER CO., or K. & E. CO., N. Y. Paragon.





No. 437.

439.

437.	Proportional Dividers, finely divided for lines and circles,
	$9\frac{1}{4}$ in., with Rack-Movement
	Morocco Case, silk velvet lined
439.	Proportional Dividers, finely divided for lines and circles, 9\frac{1}{4} in., with Rack-Movement
	Morocco Case, silk velvet lined

Paragon Proportional Dividers have Steel Legs with Adjustable Steel Points.



UNIVERSAL

PROPORTIONAL DIVIDERS.

Each instrument stamped KEUFFEL & ESSER CO., or K. & E. CO., N. Y. Paragon.



440. Universal Proportional Dividers (Registered)
 10 in., with Rack Movement, in polished
 Mahogany Case, with Table of Settings each \$

Paragon Proportional Divider No. 440 has steel legs with adjustable steel points which can be re-pointed without affecting the correctness of the instrument.

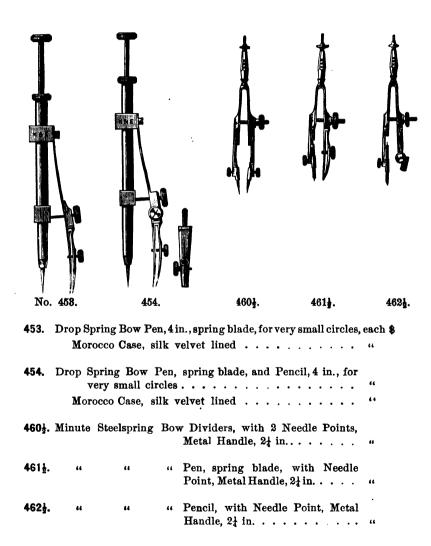
Divider No. 440 differs from the ordinary instrument of its kind in that its whole length is divided into 200 equal parts, which are further subdivided into tenths by means of a vernier. These graduations are not carried over the entire length of the instrument, because those seen in the figure from 10 to 110 reading with the vernier to 2000ths, are practically all that are necessary for the almost endless variety of purposes to which these Dividers may be applied. By this method of graduation any desired ratio may be set off. Thus, setting 483 (taken from many others in a table of settings which accompanies each instrument) gives the ratio between the diameter and the circumference of a circle; in other words, when the slide is set to this number by means of the vernier, the opening at one end will take in the diameter of a circle, and the opening between the points of the other end gives at once its circumference reduced to lineal measure. In like manner we have settings for such ratios as the diameter of a circle and the side of an equal square, feet and metres, yards and metres, etc. The list of settings for Lines, Planes and Solids, inclosed with each instrument, is much more complete than the series of fixed graduations on the best Dividers of the old style. The setting of the slide from such a table is effected more easily and more accurately than can be done by the ordinary method. By means of the fully graduated scale very small departures from a given ratio can be detected at once.

Any other desired setting not found in the list, may be obtained by means of a very simple formula given with the

table of settings.



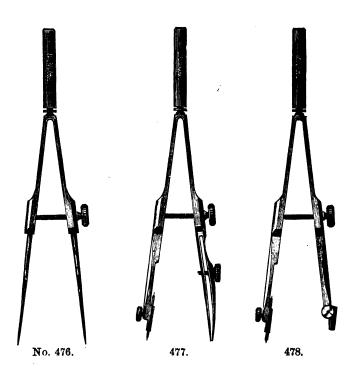
Each instrument stamped KEUFFEL & ESSER CO., or K. & E. CO., N. Y. Paragon.



Nos. 453 and 454 are the most suitable instruments for drawing small circles. In these types the center rod remains stationary while the instrument is turned and pen or pencil draw by their own weight; this, obviates slipping of the needle and scratching of the pen.




Each instrument stamped KEUFFEL & ESSER CO., or K. & E. CO., N. Y. Paragon.



476.	Steelspring	Bow	Dividers, with nickel silver Handle,	5	in.,	each	
477.	66	" I	Pen, spring blade, with Needle Point, nickel silver Handle,	5	"	••	
478.	"	" I	Pencil, with Needle Point, nickel silver Handle	5	46	**	



Each instrument stamped KEUFFEL & ESSER CO., or K. & E. CO., N. Y. Paragon.



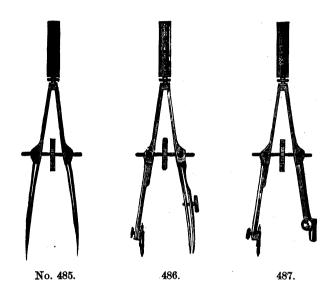
Pencil, Needle Point, nickel

silver Handle 31 "

482}.



Each instrument stamped KEUFFEL & ESSER CO., or K. & E. CO., N. Y. Paragon.



- 485. Steelspring Bow Dividers, with central thumbnut, nickel silver Handle, 33 in., each \$

Steelspring Bows Nos. 485, 486 and 487 are opened and closed by a right and left thread, which is operated by one thumbnut situated between the shanks of the instrument; this thread also holds the points rigidly and doubles the speed of the screw.

486K. Steelspring Bow Pen, central thumbnut, Knife Spring Pen,
Needle Point, nickel silver Handle, 3\frac{3}{4} in., \cdot \cd

The Knife Spring Paragon Bow Pens have a hinged upper blade actuated by a spring similar to a pocket knife, which either holds the pen open at 90 degrees or presses it firmly against the fixed blade.


Opening the pen for cleaning does not change the adjustment for width of line. For illustration of Knife Spring Pen, see page 68.



Each instrument stamped KEUFFEL & ESSER CO., or K. & E. CO., N. Y. Paragon.

PARAGON DOTTING INSTRUMENT AND BEAM COMPASS

For Circles and Straight Lines.



For Circles

No. 491.

For Straight Lines

491. Paragon Dotting Instrument, nickel silver, 12 in.,
2 Round Bars, Dotting Pen, Pen and Pencil Points,
(the Pen Points have Spring Blade) 2 Steel Needle
Points, 1 Shouldered Needle for use with Dotting
Pen, 1 Shouldered Needle for use with Pen or
Pencil Point, Micrometer Adjustment. In velvet
lined morocco Case, with bar lock each

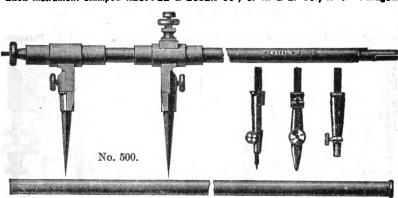
This instrument for drawing dotted circles and straight lines is of practical construction and does good work. The propelling and supporting wheels of the dotting pen travel on the drawing and are, therefore, not so liable to slip as those which travel on a straightedge. For dotting circles, the dotting pen is clamped to the bar; for dotting straight lines, along a straightedge, there is a finger piece, for attachment to the dotting pen; this also serves as a handle.

There are 6 ratchet wheels which are readily interchangeable by lifting the flat spring which holds them on their pivots. They produce the following patterns:


Nº 1	Nº 4
2	·· 5
3	6



Each instrument stamped KEUFFEL & ESSER CO., or K. & E. CO., N. Y. Paragon.



Tubular Beam Compasses, 18 in., 2 round nickel silver Bars, 2 Steel Points, Pen, Pencil and Needle Point, Micrometer Adjustment each 501. 27 in., 3 Bars do. do. do. do. 502. do. do. 88 " do. The bar of No. 502 is heavier than those of the smaller sizes. 503. Wheel Attachment for No. 500 or 501 . . . 504. " 502 . " Morocco Case, silk velvet lined, for No. 500, 501, each \$ do. do. do. if with No. 508 or 504 add




506. Beam Compasses with Rectangular Tubular Bar of nickel silver, Pen, Pencil and Needle Point, 2 Steel Points, Wheel Attachment, Micrometer Adjustment. Bar 44 in. long, divided to \(\frac{1}{20} \) inch and by vernier to \(\frac{1}{20} \) inch; and 1 meter to millimeters and by vernier to \(\frac{1}{10} \) millimeter. Instrument in polished mahogany Case

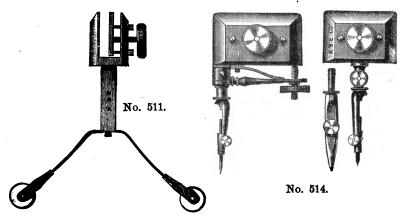
each 🕏



Each instrument stamped KEUFFEL & ESSER CO., or K. & E. CO., N. Y. Paragon.



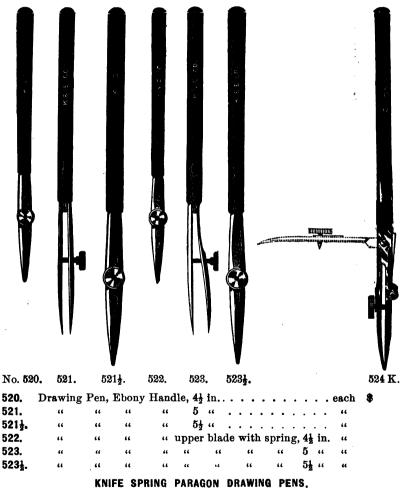
Minute Beam Compasses with 2 Steel Points, Pen, Pencil **509**. and Needle Point, Micrometer Adjustment . . . each \$ 5091. Wheel Attachment for No. 509 (for illustration see No. 511) Morocco Case, silk velvet lined, for No. 509 . . " " 509 and No. 5091 do. 510. Beam Compasses with 2 Steel Points, Pen, Pencil and Needle Point, Micrometer Adjustment. Morocco Case, silk velvet lined, for No. 510.



each 2 Wheel Attachment for No 510. Morocco Case, silk velvet lined, for No. 510 and No. 511 514.



Each instrument stamped KEUFFEL & ESSER CO., or K. & E. CO., N. Y. Paragon.



522 K. Knife Spring Paragon Drawing Pen, Ebony Handle, 4½ in.. each \$ 523 K. do. do. do. do. do. " " 5 " "

524 K. do. do. do. do. " " **5½** " "


The Knife Spring Paragon Bow Pens have a hinged upper blade actuated by a spring similar to a pocket knife, which either holds the pen open at 90 degrees or presses it firmly against the fixed blade.

Opening the pen for cleaning does not change the adjustment for width of line. Above Pens with Aluminum Handle, are furnished at the same prices.

Drawing Pens carefully set and sharpened each \$



Each instrument stamped KEUFFEL & ESSER CO., or K. & E. CO., N. Y. Paragon.




Above pens with Aluminum Handle, are furnished at the same prices.

Border Pen No. 536 may be used also as Railroad Pen by filling only the two pairs of blades with ink.



Each instrument stamped KEUFFEL & ESSER CO., or K. & E. CO., N. Y. Paragon.

PATENT PARAGON DRAWING PENS.



No. 537. 538.

539.

537. Click Paragon Drawing Pen, Patented, Ebony Handle, 4½ in., each \$ 538. do. do. do. do. " " 5 " "

539. do. do. do. " " 54" "

Above pens with Aluminum Handle, are furnished at the same prices.


The Click Patent Paragon Drawing Pens possess all the excellent qualities which have made our Paragon Pens famous. In addition they can be returned to their exact original setting after having been opened (for cleaning) while at work on a drawing.

In the Click Pens Nos. 537 to 539 the lug bearing the thread for the thumb nut ends in a steel hook which passes through a slot in the other blade, and is kept in place by a spring. The pen is opened by pushing the hook off its bearing, and is restored to its original setting by pressing the blade down, when the hook catches automatically.

Drawing Pens carefully set and sharpened each \$



Each instrument stamped KEUFFEL & ESSER CO., or K. & E. CO., N. Y. Paragon.

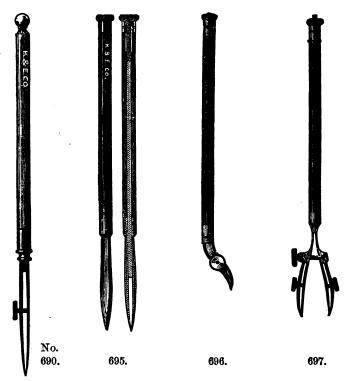


	No. 543.	545.	551.	556.	
5 43.	Railroad Pencil, Ivor	y Handle, 5 in.		each	š
545.	Railroad Pen with K & E improvement condirection, so that lines as readily as with a ru	ved, Ivory Hand sists in having be can be drawn agair	le, 5 in	" he same	
551.	Dotting Pen with 6 V The improved Dottin the purpose, as it enti- not too thin. The rese- plies no more ink to the	g Pen No. 551, is d	loubtless the best	pen for	
556.	Tracer, Ivory Handl Above instruments v at the same prices. For Nos. 601 to 612 see	vith Aluminum			
Drawing Pens carefully set and sharpened each \$					



Each instrument stamped KEUFFEL & ESSER CO, or K. & E. CO., N. Y. Paragon.

IMPROVED DRAWING PENS.



- 690. Hatching Pen, extra fine, with Pushing Screw, 6 in. . . each \$695. Improved Drawing Pen, 51 in., without thumb screw . . "
- This pen opens and closes by turning the set screw at the upper end of the handle—a decided improvement on the screw through the blades arrangement—preventing displacement of the nibs sideways. As there is no obstruction to the sight in working, this pen is preferable for fine work.
- 696. Improved Curve Pen, $4\frac{3}{4}$ in., spring blade each and the pen has a hollow handle in which a thin rod rotates. The blades being fastened to the end of the rod and being eccentric to it, turn easily and follow the smallest curve with precision. By means of a nut at the upper end of the rod, the pen can be clamped and may then be used as a regular drawing pen.
- 697. Improved Railroad Pen, 5½ in., spring blades.... each \$
 The construction of this pen is like that of No. 696 with the exception that it has two pairs of blades.

These improved pens have been extensively imitated in inferior qualities. Insist upon obtaining the Paragon brand,

Drawing Pens carefully set and sharpened each \$



Each instrument stamped KEUFFEL & ESSER CO., or K. & E. CO., N. Y. Paragon.



No. 558–1. 558–2. 558–3.

Above pens, with Aluminum Handle, are furnished at the same prices.



Drawing Pens carefully set and sharpened each \$




ESSER'S PATENT PIVOT JOINT.

IN MOROCCO POCKET CASES, SILK VELVET LINED.

SETS OF ANY OTHER COMBINATION FURNISHED TO SUIT THE PURCHASER.

Each instrument stamped KEUFFEL & ESSER CO., or K. & E. CO., N. Y. Paragon.

The Compasses in these sets are listed with insertion pieces with pentagonal shank (with thumbscrew). We furnish them, also, with the insertion pieces with round shank and spring socket (without thumbscrew) at the same price, if the compass is listed separately in that form.



Vest Pocket Set, sewed leather Pouch, about $2\frac{1}{2} \times 7$ in., with flap and button catch, containing:

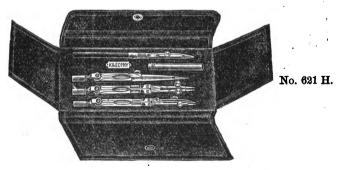
1 Compasses $6\frac{1}{4}$ in., with fixed Needle Point, Pen, .619.

Pencil Point and Lengthening Bar, No. 610, 1 Drawing Pen, Ebony Handle, 5 in., upper

blade with spring, No. 523,

1 Paragon Scale 6 in, 10, 30, 40 and 50 parts to the inch, No. 1419 P. each \$

The pouch also contains compartments for a pencil and a fountain pen. These are not covered by the flap, and therefore, are readily accessible.




621 H. Pocket Case with folding flaps containing:-

1 Compasses, 4½ in., with fixed Needle Point with
Hairspring and Pen Point, No. 604 H,
1 Compasses, 4½ in., with fixed Needle Point with
Hairspring and Pencil Point, No. 605 H,
1 Hairspring Divider, 4 in., No. 601,
1 Drawing Pen, Ebony Handle, 4½ in., upper
blade with spring, No. 522,
1 Nickel silver Box with Leads, No. 559 . . . each \$
Above Sets in Pocket Case with Bar lock furnished at same price.




Each instrument stamped KEUFFEL & ESSER CO., or K. & E. CO., N. Y. Paragon.



No. 622-1.

- 622-1. Pocket Case with folding flaps, containing:-
 - 1 Compasses, 6¼ in., with fixed Needle Point, Pen, Pencil Point and Lengthening Bar No. 610,
 - 1 Drawing Pen, Ebony Handle, 5 in., upper blade, with spring, No. 523,
 - 1 Nickel silver Box with Leads, No. 559 each \$



No. 622-2.

622-2. Pocket Case with folding flaps, containing same assortment as No. 622-1, but with addition of 1 Plain Divider, 5\frac{3}{2} in., No. 606 \cdot

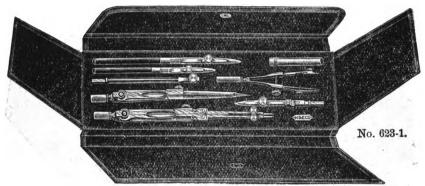
Above Sets in Pocket Case with Bar lock furnished at the same price.

See note at top of page 73, Insertion pieces with round shank (no thumbscrew).

For empty cases for instruments, see page 99.



Each instrument stamped KEUFFEL & ESSER CO., or K. & E. CO., N. Y. Paragon.



623-1. Pocket Case with folding flaps, containing:

1 Compasses, 64 in., with fixed Needle Point, Pen. Pencil Point and Lengthening Bar, No. 610,


1 Hairspring Divider, 53 in., No. 608,

1 Steelspring Bow Pen. No. 481,

1 each Drawing Pen, Ebony Handle 41 in., 51 in. upper blade with spring, Nos. 522, 5281,

1 Nickel silver Box with Leads, No. 559 . . each &

623-1 C. Pocket Case with folding flaps, containing same assortment as No. 623-1, but with Bow Pen No. 486 (with central thumbnut) in place of No. 481.



Pocket Case with folding flaps, containing same assort-623-3.

each \$

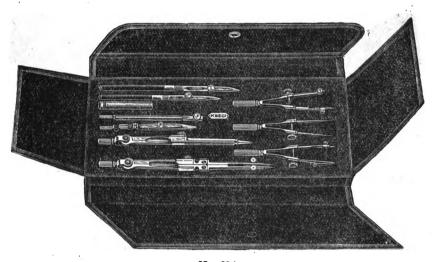
623-3 C. Pocket Case with folding flaps, containing same assortment as No. 623-3, but bows Nos. 486, 487 (with central thumbnut) in place of Nos. 481, 482 . . .

Above Sets in Pocket Case with Bar lock furnished at same price.

See note at top of page 73, Insertion pieces with round shank (no thumbscrew)



Each instrument stamped KEUFFEL & ESSER CO., or K. & E. CO., N. Y. Paragon.



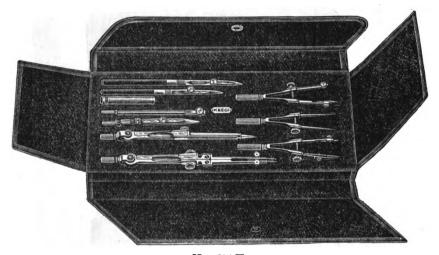
No. 624.

	110. 024.
624. Pocke	t Case with folding flaps, containing:-
Popular	1 Compasses, 61 in., with fixed Needle Point, Pen, Pencil Point and Lengthening Bar, No. 610.
	1 Hairspring Divider, 53 in., No. 608,
	1 Steelspring Bow Divider, 33 in. No. 480,
1. (1) (1) (1) (1) (1) (1) (1) (1) (1) (1)	1 do. Bow Pen, 3 ³ / ₄ " 481,
	1 do. Bow Pencil, 33 " 482,
N	1 Drawing Pen, Ebony Handle, 4½ in., upper blade with spring, No. 522,
	1 Drawing Pen, Ebony Handle, 5½ in., upper blade with spring, No. 523½,
	1 Nickel silver Box with Leads, No. 559 each \$
624 C. Pocke	as No. 624, but with Spring Bows Nos. 485, 486, 487, (central thumbnut) in place of Nos. 480, 481, 482
Above	Sets in Pocket Case with Bar-lock furnished at same price.
See note at	top of page 73, Insertion pieces with round shark (no thumbscrew).

For empty cases for instruments, see page 99



Each instrument stamped KEUFFEL & ESSER CO., or K. & E. CO., N. Y. Paragon.



No. 624 H.

- 624 H. Pocket Case with folding flaps, containing:-
 - 1 Compasses, 6\frac{1}{2} in., fixed Needle Point with Hair-spring, Pen, Pencil Point and Lengthening Bar, No. 610 H,
 - 1 Hairspring Divider, 53 in, No. 608,
 - 1 Steelspring Bow Divider, 33 in., No. 480.
 - 1 do. Bow Pen, 33 " 481.
 - 1 do. Bow Pencil, 33 " 482.
 - 1 Drawing Pen, Ebony Handle, 4½ in., upper blade with spring, No. 522.
 - 1 Drawing Pen, Ebony Handle, 5½ in., upper blade with spring, No. 523½.
 - 1 Nickel silver Box with Leads, No. 559.... each \$

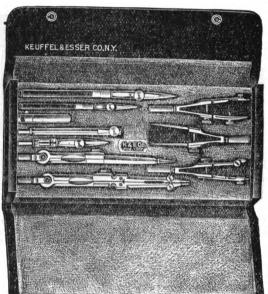
Above Sets in Pocket Cases with Bar-lock furnished at same price.

See note at top of page 73, Insertion pieces with round shank (no thumbscrew).

For empty cases for instruments, see page 99.



Each instrument stamped KEUFFEL & ESSER CO., or K. & E. CO., N. Y. Paragon.



No. 624 A.

624 A. Improved Pocket Case, with folding covers and pocket, containing:-

- 1 Compasses, 61 in., with fixed Needle Point, Pen, Pencil Point and Lengthening Bar, No. 610.
- 1 Hairspring Divider, 53 in., No. 608,
- 1 Steelspring Bow Divider, 33 in., No. 480,
- 1 do. Bow Pen. 33 " 481.
- 1 do. Bow Pencil, 33 " 482,
- 1 Drawing Pen, Ebony Handle 4½ in., upper blade with spring, No. 522,
- 1 Drawing Pen, Ebony Handle, 5½ in., upper blade with spring, No. 523½,
- 1 Nickel silver Box with Leads, No. 559 each \$

624 AC. Improved Pocket Case, with folding covers and pocket, containing same assortment as No. 624 A, but with Spring Bows Nos. 485, 486, 487 (with central thumbnut) in place of Nos. 480, 481, 482

See note at top of page 73, Insertion pieces with round shank (no thumbscrew).



Each instrument stamped KEUFFEL & ESSER CO., or K. & E. CO., N. Y. Paragon.



No. 624 D.

624 D. Morocco Case with recessed and partitioned lid with hinged cushion.

The lid is arranged for holding pencils, pen holders, pens, tacks, tack lifter, rubber, etc.; (which are shown in cut No. 624 D, but are not included in price), containing:

1 Compasses, 61 in., fixed Needle Point with Hair-

Compasses, 64 in., fixed Needle Point with Hairspring, Pen, Pencil Point and Lengthening Bar, No. 610 H,

1 Hairspring Divider, 53 in., No. 608,

1 Set Steelspring Divider and Bows, 33 in., Nos. 480, 481, 482.,

1 each Drawing Pen, Ebony Handle, $4\frac{1}{2}$ in., $5\frac{1}{2}$ in., Nos. 522, 523 $\frac{1}{2}$,

1 Nickel silver Box with Leads, No. 559 each

62410. Morocco Case with recessed lid containing same assortment as No. 624 D, but with addition of 1
Detail Drawing Pen, 6 in., upper blade with

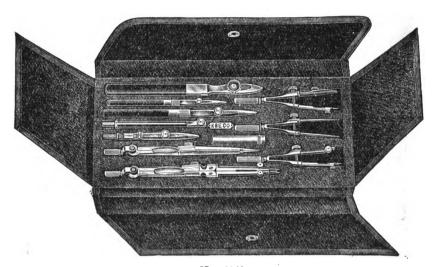
spring, flat Ebony Handle No. 558-2....

Above Sets with Spring Bows Nos. 485, 486, 487, (central thumbnut) in place of Nos. 480, 481, 482, add.... per set \$

See note at top of page 73, Insertion pieces with round shank (no thumbscrew).



Each instrument stamped KEUFFEL & ESSER CO., or K. & E. CO., N. Y. Paragon.



No. 6241.

6241. Pocket Case with folding flaps, containing:-


- 1 Compasses, 6\(\frac{1}{4}\) in., with fixed Needle Point, Pen, Pencil Point and Lengthening Bar; No. 610.
- 1 Hairspring Divider, 53 in., No. 608.
- 1 Steelspring Bow Divider, 33 in. No. 480.
- 1 do. Bow Pen, $3\frac{3}{4}$ " 481.
 - do. Bow Pencil, 33 " 482.
- 1 Drawing Pen, Ebony Handle, 4½ in., upper blade with spring, No. 522.
- 1 Drawing Pen, Ebony Handle, 5½ in., upper blade with spring, No. 523½.
- 1 Detail Drawing Pen, flat Ebony Handle 6 in., upper blade with spring, No. 558-2.
- 1 Nickel silver Box with Leads, No. 559 . . . each \$

Above Sets in Pocket Case with Bar lock furnished at same price.

See note at top of page 73, insertion pieces with round shank (no thumbscrew)



Each instrument stamped KEUFFEL & ESSER CO., or K. & E. CO., N. Y. Paragon.



N625. Pocket Case, with folding flaps, containing:-

- 1 Compasses, 6¼ in., with 2 Steel Points, Pen, Pencil, Needle Point and Lengthening Bar, No. 612,
- 1 Compasses 41 in., fixed Needle and Pen Point, No. 604 H.
- 1 do. 4½ " " " Pencil " " 605 H.
- 1 Hairspring Divider, 53 in., No. 608,
- 1 Steelspring Bow Divider, 33 in., No. 480,
- 1 do. Bow Pen, 33 " 481,
- 1 do. Bow Pencil, $3\frac{3}{4}$ " 482,
- 1 Drawing Pen with Joint, Ivory Handle, 4 in., No. 526,
- 1 Drawing Pen with Joint and Pin, Ivory Handle, 5 in., No. 527,
- 1 Drawing Pen with Joint and Pin, Ivory Handle, 5\frac{1}{2} in., No. 528,
- 1 Nickel silver Box with Leads, No. 559 each \$

Above sets in Pocket Case, with Bar lock, furnished at same price.

See note at top of page 73, Insertion pieces with round shank (no thumbscrew).



Each instrument stamped KEUFFEL & ESSER CO., or K. & E. CO., N. Y. Paragon.



628. Polished Mahogany Case, Tray lined with Silk Velvet, with Lock, containing:

> 1 Compasses, 61 in., with fixed Needle Point, Pen, Pencil Point and Lengthening Bar, No. 610,

1 Hairspring Divider, 53 in., No. 608, 1 Proportional Divider, No. 435,

1 Minute Beam Compass, with 2 Steel Points, Pen. Pencil and Needle Point, No. 509,

1 Steelspring Divider, 3³ in., No. 480,

481, dō. Bow Pen,

Bow Pencil, 3 do. 482.

Drawing Pen, Ebony Handle, 4½ in., upper blade with spring, No. 522,
 Drawing Pen, Ebony Handle, 5½ in., upper blade with spring, No. 523½,
 Improved Curve Pen, 4½ in., No. 696,

1 Horn Center with nickel silver Rim, No. 2691, 1 Nickel silver Box with Leads, No. 559 each \$

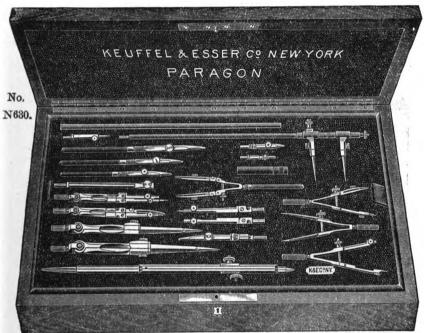
Size of tray 6×10 in.; space under tray $\frac{3}{4}$ in. high.

628 C. Above set with spring bows, Nos. 485, 486, 487, (central thumbnut) in place of Nos. 480, 481, 482, . . . add

See note at top of page 73, Insertion pieces with round shank (no thumbscrew).



Each instrument stamped KEUFFEL & ESSER CO., or K. & E. CO., N. Y. Paragon.




N630. Polished Mahogany Case, Tray lined with Silk Velvet, with Lock, cont'g:
1 Compasses, 61 in., with 2 Steel Points, Pen, Pencil, Needle Point and Lengthening Bar, No. 612, 1 Compasses, 41 in., fixed Needle and Pen Point, No. 604H, 1 Compasses, 41 in., fixed Needle and Pencil Point, No. 605 H. Hairspring Divider, 53 in., No. 608,
 Proportional Divider, No. 437,
 Tubular Beam Compass, 27 in., 3 round nickel silver Bars, 2 Steel Points, Pen, Pencil and Needle Point, No. 501. 3³ in., No. 480, 1 Steelspring Divider; Bow Pen, 481, " Bow Pencil, 33 482. 1 Drawing Pen, Ebony Handle, 41 in., upper blade with spring, No. 522, 1 Drawing Pen, Ebony Handle, 5 in., upper blade with spring, No. 523, 1 Drawing Pen, Ebony Handle, 5½ in., upper blade with spring, No. $523\frac{1}{2}$, 1 Railroad Pen, improved, Ivory Handle, 5 in.,

Size of tray 7×13 in; space under tray \(\frac{3}{4} \) in. high.

N630C. Above set with spring bows, Nos. 485, 486, 487 (central thumbnut) in place of Nos. 480, 481, 482, . . . add

1 Nickel silver Box with Leads, No. 559 each \$

No. 545.





Each instrument stamped KEUFFEL & ESSER CO., or K. & E. CO., N. Y. Paragon.


M633. Fine polished Mahogany Case, with Tray lined with Silk Velvet, Drawer nickel silver Bands and Corners, with Lock, (see illustration) containing: 1 Compasses 61 in., with fixed Needle Point, with Hairspring, Pen, Pencil Point, Lengthening Bar, Dotting Pen, No. 610 HD, 1 Compasses, 41 in., with fixed Needle and Pen Point and with Hairspring, 604 H, 1 Compasses, 41 in., with fixed Needle and Pencil Point and with Hairspring 605 H, 1 Hairspring Divider, 4 in., No. 601, 1 Plain Divider, 5\(\frac{1}{2}\) in., No. 606, 1 Hairspring Divider, 5\(\frac{1}{2}\) in., No. 608, 1 Three legged Divider, No. 431, 1 Proportional Divider Universal, with movable Points, No. 440 1 Drop Spring Bow Pen and Pencil, No. 454, 1 Set Steelspring Divider and Bows, No. 485, 486K, 487, Beam Compass 510, with Wheel Attachment 511, Drawing Pen, 41 in., No. 522 K, do. " " 523 K. do. 5} " 524 K. " 1 Detail Drawing Pen, 6 in., No. 558-2, 1 Railroad Pencil, 5 in., No. 548. 1 Improved Curve Pen, 44 in., No. 696. 1 Railroad Pen, 5 in., Ivory Handle, No. 697, 1 Dotting Pen, 6 " " " " 551, 2 Horn Centers with nickel silver rim, No. 2691, 1 Nickel Silver Box with Leads, No. 559, 1 Set (8) Paragon Scales like No. 1576 P, 1 Paper Cutter, No. 2701, 1 Protractor, No. 1228, 1 Nickel Silver Parallel Rule, No. 1751, 2 doz. each Nickel Silver Thumb Tacks, Nos. 2643, 2644, 1 Tacklifter, No. 2680, 1 each Xylonite Triangle, No. 1855, 12 in., 4 1856, 10 " 18. 19 " Curve, 1860, 1 Set of 18 Full Pans W. & N. Colors, Nos. 2920-2923, 1 Cake Chinese Ink, No. 8031 V. 1 doz. assorted Camel Hair Brushes, No. 3102, 1 each black Sable Brush, No. 3120, 1, 2, 6, 10, 14, 18, 1 "Camel Hair Brush, No. 3136, 1, 2, 3, 1 Patent Ink Slab, No. 3150, 1 Nest of Saucers, No. 3161, 1 doz. Lettering Pens, No. 3202, with Holder, 8 doz. Artist Pencils, No. 3383, 3 Boxes Leads, No. 3885, 1 Cake Pliable Rubber, No. 3452-8, 2 Cakes Alba Rubber, No. 3455 G-24, 2 " Ink Eraser, No. 3418, 3419, 1 Steel Eraser, No. 3481,

1 Pencil Pointer, No. 3507, .



ANCHOR AND PILOT DRAWING INSTRUMENTS.

Made in the United States.



A view of the assembling room of the Drawing Instrument Department of our Factory.




A view of the grinding room of the Drawing Instrument Department of our Factory.



ANCHOR DRAWING INSTRUMENTS.

The head of the Anchor Compasses is of the pivot joint type with approved straightening device for maintaining the vertical position of the handle. The various interchangeable parts have the pentagonal shank and socket, as in our Paragon Instruments. The different parts are numbered serially for identification.



	110. 11010. 11010.			A 000.	
A 646.	Plain Divider, $5\frac{3}{4}$ in	.	• • •	· · · ·	. each \$
A 648.	Hairspring Divider, 5 3 in				. "
A 650.	Compasses, 6½ in., with fixed Needl Pen and Lengthening Bar				*



DRAWING INSTRUMENTS.

Made in U.S.A.

Each instrument stamped with trade mark t and K & E Co.

Anchor Bows are designed on the exact type of our well-known Paragon all-steel spring bows. They are made of the highest grade of tool steel manufactured especially for the purpose. An elaborate heat treating equipment with temperature control insures proper hardness and temper of each part.



No. A 680.

A 661.

A 662.




DRAWING INSTRUMENTS.

Made in U. S. A.

Each instrument stamped with trade mark 🕇 and K & E Co.

These pens are of hexagonal shape, the nibs accurately set and ground. The highest grade of steel is used; as in the manufacture of the Anchor Bows, the hardening process is given special attention.




		▼	•	
	No. A 672.	A 674	1 .	
A 672.	Drawing Pen, upper blade with sp	oring, 41 in	each \$	
A 674.	Drawing Pen, upper blade with sp	oring, 5½ in	"	
559.	Fine nickel silver Lead Box, screv	, .	6 leads. "	
	For illustration of No.	559, see page 72.		
Dra	Drawing Pens carefully set and sharpened each \$			



DRAWING INSTRUMENTS.

Made in U. S. A.

Each instrument stamped with trade mark †& K & E Co. In Fine Morocco Pocket Cases, Silk Velvet Lined.



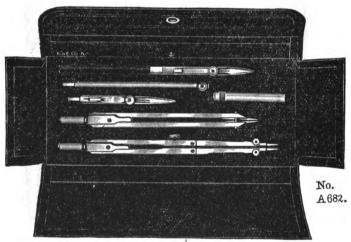
No. A680.

A 680. Pocket Case with folding flaps, containing:-

Compasses, 6½ in., with fixed Needle Point, Pen, Pencil Point and Lengthening Bar, No. A 650,
 Drawing Pen, 5½ in., upper blade with spring,

No. A 674,

1 nickel silver Box with Leads, No. 559 each \$



A 682.

Pocket Case with folding flaps, containing:
1 Compasses, 6½ in., with fixed Needle Point, Pen,
Pencil Point and Lengthening Bar, No. A 650,

1 Plain Divider, 5¾ in., No. A 646,

1 Drawing Pen, 5¾ in., upper blade with spring,

No. A 674, 1 Nickel silver Box with Leads, No. 559,

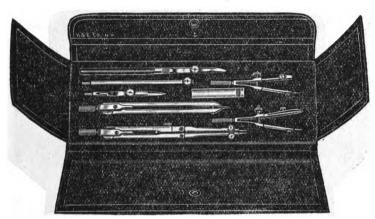


DRAWING INSTRUMENTS.

Made in U. S. A.

Each instrument stamped with trade mark $\overset{\bullet}{\mathbf{T}}$ and K & E Co.

In Fine Morocco Pocket Cases, Silk Velvet Lined.



No. 6841.

A 684.	Pocket Case with folding flaps, containing:- 1 Compasses, 6½ in., with fixed Needle Point, Pen, Pencil Point and Lengthening Bar, No. A 650, 1 Plain Divider, 5½ in., No. A 646, 1 Steelspring Bow Pen, 8½ in., No. A 661, 1 Drawing Pen, 5½ in., upper blade with spring, No. A 674, 1 Nickel silver Box with Leads, No. 559,
A 6841	Pocket Case with folding flaps, containing:-
A 0042.	1 Compasses, 6½ in., with fixed Needle Point, Pen, Pencil Point and Lengthening Bar, No. A 650,
	1 Plain Divider, 5\frac{3}{2} in., No. A 646,
	1 Steelspring Bow Pen, 31 in., No. A 661,
	1 Steelspring Bow Pencil, 31 in., No. A 662,
	1 Drawing Pen, 5½ in., upper blade with spring, No. A 674.
	1 Nickel silver Box with Leads, No. 559, each \$
A 685.	Pocket Case with folding flaps, containing:-
	1 Compasses, 6½ in., with fixed Needle Point, Pen, Pencil Point and Lengthening bar, No. A 650,
	1 Plain Divider, $5\frac{3}{4}$ in., No. A 646,
	1 Steelspring Bow Pen, 31 in., No. A 661,
	1 Steelspring Bow Pencil, 31 in., No. A 662,
	1 Drawing Pen, 4½ in., upper blade with spring, No. A 672,
	1 Drawing Pen, 5½ in., upper blade with spring, No. A 674,
	1 Nickel silver Box with Leads, No. 559, each \$



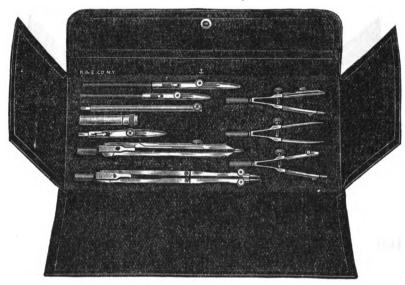
ANCHOR

DRAWING INSTRUMENTS.

Made in U.S. A.

Each instrument stamped with trade mark 🕇 and K & E Co.

In Fine Morocco Pocket Cases, Silk Velvet Lined.



No. A 686.

A 685⅓.	Pocl	ket Case with folding flaps, containing:-
	1	Compasses, 6½ in., with fixed Needle Point, Pen, Pencil Point and Lengthening Bar, No. A 650,
	1	Plain Divider, 53 in., No. A 646,
		Steelspring Bow Divider, 3\frac{1}{2} in., No. A 660,
	· î	Steelspring Bow Pen, 3½ in., A 661,
	ī	Steelspring Bow Pencil, 34 in., No. A 662,
		Drawing Pen, 5½ in, upper blade with spring,
		No. A 674,
	1	Nickel silver Box with Leads, No. 559, each \$
A 686.	Poc	ket Case with folding flaps (illustrated above), containing:
		Compasses, 61 in., with fixed Needle Point, Pen,
		Pencil Point and Lengthening Bar, No. A 650,
	1	Hairspring Divider, 53 in., No. A 648,
	1	Steelspring Bow Divider, 3\frac{1}{2} in., No. A 660,
	1	Steelspring Bow Pen, 3\frac{1}{2} in., No. A 661,
	1	Steelspring Bow Pencil, 31 in., No. A 662,
	1	Drawing Pen, 41 in., upper blade with spring, No. A 672.
	1	Drawing Pen, 5½ in., upper blade with spring, No. A 674,
	1	Nickel silver Boy with Leads No. 550



DRAWING INSTRUMENTS.

Made in the U.S.A.

When the great war suddenly shut off the usual sources of supply, we began the manufacture of drawing instruments in our factories in Hoboken. Encouraged by the success of our first efforts, we created a special department, with the most modern machinery and equipment, which enabled us to make all parts of these instruments under our own supervision. This special department has since grown into a complete factory employing a large number of workmen who are specialists in the art of making drawing instruments.

In the process of development, the designs of these instruments have been constantly changing, due to suggestions made by professional draftsmen and as a result of our own endeavors to design instruments which could be manufactured by the most up-to-date American methods. In the production of

MINUSA DRAWING INSTRUMENTS

we have finally succeeded in turning out a high-grade instrument at a minimum cost.

These instruments embody high quality, graceful design, perfect balance, fine finish and practicability, and yet are not hand-made, but manufactured by automatic machinery. Exact uniformity of each part of these instruments has been obtained by the use of jigs and tools of great precision; we are, therefore, able to furnish machine-made instruments in which all parts are interchangeable.

We have established the manufacture of drawing instruments as an essential American industry, but continuance of the line in American hands is dependent upon the support and co-operation of the American draftsman and student.

MINUSA COMPASSES.



Fig. 1.

The cylindrical shape of the Minusa Compasses and Dividers most readily conforms to that of the hand, and those working with drawing instruments during long periods find that they can use this type of instrument with the least discomfort. The instruments are light and extremely rigid, graceful



DRAWING INSTRUMENTS.

Made in the U.S.A.

in appearance and well balanced; the material used in their construction (the finest quality of nickel silver) is of a high degree of density and hardness. As all these instruments are finished with a grained finish, they have not the glossy, cheap appearance which is produced by the Buffing Wheel on low priced inferior drawing instruments. The beauty of the design of the instrument is shown in the illustration, but its perfect balance can only be appreciated by actual use.

An important feature of these compasses is the method of inserting the various detachable parts; we have adhered to the pentagonal shank and socket as illustrated in Figure 2.

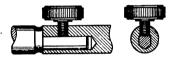


Fig. 2.

The pentagonal shank engages in a socket of the same shape and is held in place by a set screw which presses the bevelled part of the shank into the corresponding V groove in the socket. This construction, besides ensuring a positive alignment when the parts are inserted, gives the leg an unbroken line which enhances the appearance of the instrument. Owing to the exactness of our manufacturing processes, these various parts are all interchangeable, and should any be lost can be replaced without trouble.

Another important feature is the method of clamping the lead and needle point.

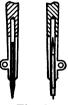


Fig. 3.

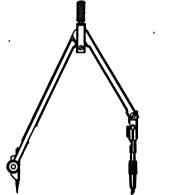
Figure 3 shows this well designed construction, which gives a firm grip on the lead without danger of breakage and affords an easy adjustment for setting the lead and needle point to the same length. Other forms of construction expose the lead to the liability of breakage, or in cases where the contact surface is small, the lead may slip no matter how tightly it may be clamped.



DRAWING INSTRUMENTS.

Made in the U.S.A.

The illustrations (Figures 4 and 5) show the importance of having a kneejoint in each leg. Figure 5 shows, how, at any spread of the compass, the needle-leg and pencil-leg (or pen) may be set perpendicularly to the paper, thereby giving the instrument a symmetrical appearance and perfect balance. By way of contrast, an instrument with a knee-joint in one leg only, is shown in Figure 4.



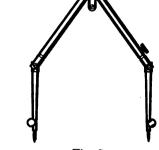
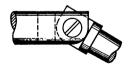


Fig. 4.

Fig. 5.

The construction of the knee-joint is shown in Figure 6. As the bearing faces of the tongue and joint are carefully made with parallel surfaces, the taper screw, properly set in the process of manufacture, requires no further adjustment; this screw causes the upper leg to exert the proper pressure on the tongue of the lower leg and there is smooth and even resistance without any lost motion. The legs are held firmly in any position in which they may be set.






Fig. 6.

Particular care is exercised in the making and fitting of all screws and screw heads, as these adjuncts although apparently unimportant, are really vital parts of the instrument.



DRAWING INSTRUMENTS.

. Made in the U. S. A.

MINUSA DIVIDERS.

The dividers are made with the same care in regard to workmanship, and are of the same high-grade nickel silver as the compasses. The tapering legs add to the perfect balance and neat appearance of these instruments.



Fig. 8.

The plain divider, as shown in Figure 7, requires no further explanation. In the hairspring divider there is an improvement to enable the divider to be readily set to an exact spacing, a slow motion arrangement being provided on one leg of the divider (Figure 8). The needle points are made of the best grade steel, carefully hardened and tempered, and rigidly set into the legs without the use of clamp screws; there is, therefore, nothing to obstruct the view in setting the divider.

MINUSA RULING PENS.

The drawing pen is that part of a draftsman's outfit which is in most constant use and the one, therefore, in which defects in quality or construction most readily become apparent.

A specially equipped division of our factory, (a view of which is shown on page 86), takes care of the grinding, polishing and sharpening of these instruments.



Minusa ruling pens are made of the best quality high grade tool steel, manufactured especially for the purpose, in accordance with our own specifications. Not only has our laboratory gone into the selection of the proper steel very exhaustively, but we have installed a most elaborate heat treating equipment, which, by means of temperature control apparatus, enables us to subject our steel instruments to the proper heat treatment. These advantages make for uniformity which ensures the proper hardness and temper of each part.

Minusa pens are made in the $4\frac{1}{2}$ " and $5\frac{1}{2}$ " lengths, with one spring blade, and are rounded in shape to conform with the general appearance of the other Minusa instruments.



MINUSA TRADE MARK

DRAWING INSTRUMENTS.

Made in the U.S.A.

MINUSA STEEL SPRING BOWS

(with nickel silver legs)

In these instruments we have developed several new features which would warrant description in detail.

It is important in any type of bow instrument to have a practically uniform spring action throughout the entire range of the instrument. In the all-steel type instrument, exemplified by our PARAGON grade, the upper half of each leg constitutes a long spring in itself and smooth action is readily obtained; with the steel spring head, however, in which a small round spring of uniform cross section (Figure 9) takes all of the action upon itself, the force exercised by the spring upon the legs is naturally much greater when the spring is under a strain than when it is relaxed. Furthermore, with a spring of this kind, if an even pressure be applied at each end by pressing the legs together, the strain is not taken up throughout the spring, but is concentrated at the center where the handle is attached.







Fig. 10.

In order to attain a uniform tension with the legs in any position, a taper in the thickness of the spring from the center towards both ends (as shown in Figure 10) is provided. This arrangement exemplifies the well known principle of the cantilever spring, the cross section of which diminishes on a parabolic curve towards the ends where the pressure is applied; as the spring action is equally strong at all points, every part of the spring head takes up the strain, and a uniform pressure is exerted on the legs throughout their entire range, thus ensuring a smooth, even motion of the adjusting screw.

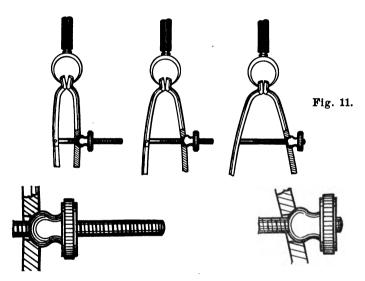
We have spared no expense in the development and manufacture of this special shaped spring, and feel confident that it is a feature which will be appreciated by the draftsman.



DRAWING INSTRUMENTS.

Made in the U.S.A.

The well-known principle of the ball and socket is used where the adjusting screw nut is in contact with the leg of the bow instrument, the leg being counter-sunk to act as a socket for the ball face of the adjusting screw nut.



The construction of the ball and socket joint can be seen from the three illustrations (Figure 11). We call attention to the fact that the threads of the adjusting screw cannot rub on the sides of the clearance hole. This is an important detail as it overcomes the possibility of a thread of the screw becoming damaged.

In the bow pen and pencil the needle clamp and nut are attached in such a manner that they cannot accidentally become separated from the leg; this construction obviates a frequent objection to the use of the usual type of bow instrument.

In the bow divider the needle points are fastened directly into the legs, (movable points are unnecessary on the divider), and thus there is nothing to obstruct the view in making precise settings.

Many draftsmen prefer bow instruments provided with a center thumbnut instead of the usual single screw, as this arrangment allows double motion, and necessitates, therefore, only half the number of turns generally required to set the legs of the bow to the desired spread. Furthermore, the stiffness of the bow is not dependent on the strength of the spring as both legs are held rigidly by the screw.




MINUSA TRADE MARK

DRAWING INSTRUMENTS.

Made in the U.S.A.

Each instrument stamped "Minusa" and K & E Co.



Pen, Pencil Point, and Lengthening Bar, . .

N759. Lead Box, containing 3 Leads.

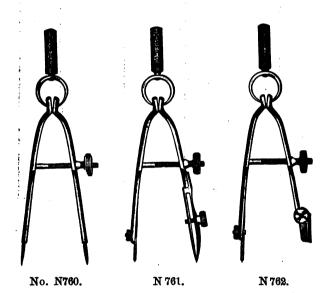


MINUSA TRADE MARK

DRAWING INSTRUMENTS.

Made in the U.S.A.

Each Instrument stamped "Minusa" and K & E CO.

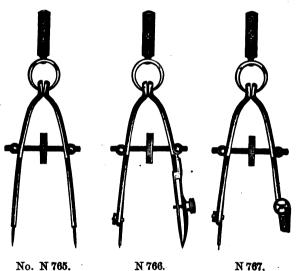




DRAWING INSTRUMENTS.

Made in the U.S.A.

Each Instrument stamped "Minusa" and K & E Co.



N 766.

N 767.

N765.	Steelspring Bow Divider, with central thumbnut, nickel
	silver Handle, 3\frac{1}{2} in each \$
N766.	Steelspring Bow Pen, with central thumbnut, Spring Blade, with adjustable Needle Point, nickel silver Handle, 84 in. "
M767	Steelspring Bow Pencil, with central thumbnut, with
M/0/.	adjustable Needle Point, nickel silver Handle, 31 in



DRAWING INSTRUMENTS.

Made in the U.S.A.

Each Instrument stamped "Minusa" and K & E Co.




N772.	Drawing Pen, upper blade with spring, 4½ in each \$
N774.	Drawing Pen, upper blade with spring, $5\frac{1}{2}$ in
N775.	Drawing Pen, upper blade with spring, 5½ in., detachable
	Handle with pricker point
N777.	Detail Pen, upper blade with spring, 6 in



DRAWING INSTRUMENTS.

Made in the U.S. A.

Each Instrument stamped "Minusa" and K & E Co.




No. N 786.

N780. Pocket Case, containing:-

1 Compasses, 6½ in., with fixed Needle Point, Pen, Pencil Point and Lengthening Bar, No. N750,
1 Drawing Pen, 5½ in., upper blade with spring, No. N774.

1 Lead Box containing 3 leads, No. N759. each \$



No. N 782.

N782. Pecket Case containing:

1 Compasses, 6½ in., with fixed Needle Point, Pen,
Pencil Point, and Lengthening Bar, No. N750,

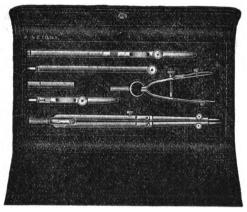
1 Plain Divider, 5½ in., No. N746,
1 Drawing Pen, 5½ in., upper blade with spring,
No. N774.

1 Lead Box containing 3 leads, No. N759, each \$



MINUSA TRADE MARK

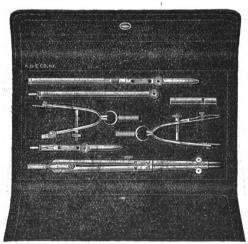
DRAWING INSTRUMENTS.



No. N 788.

N783. Pocket Case containing:-

- Compasses, 6; in., with fixed Needle Point, Pen, Pencil Point and Lengthening Bar, No. N750.
 Drawing Pen, 5; in., upper blade with spring, No. N774.
- 1 Steelspring Bow Pen, 34 in., No. N761. 1 Lead Box, containing 8 leads, No. N759, each \$



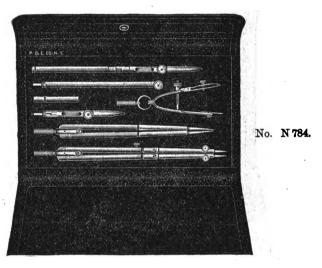
No. N 7834.

N7831. Pocket Case, containing same assortment as No. N 783 but with the addition of 1 Steelspring Bow Pencil, No. N762, each \$



MINUSA TRADE MARK

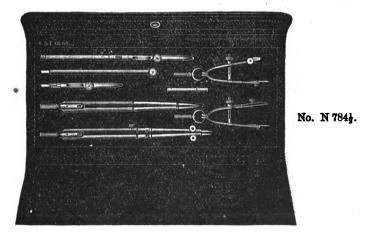
DRAWING INSTRUMENTS.



N784. Pocket Case containing:-

1 Compasses 6½ in., with fixed Needle Point, Pen, Pencil Point, and Lengthening Bar, No. N750,
1 Plain Divider, 5½ in., No. N746,
1 Steelspring Bow Pen, 3½ in., No N761,
1 Drawing Pen, 5½ in., upper blade with spring, No. N774,

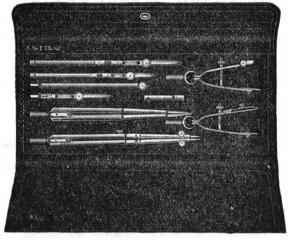
1 Lead Box, containing 3 leads, No. N759, each \$



N784. Pocket Case containing same assortment as No. N784 but with the addition of 1 Steelspring Bow Pencil No. N762, each \$



TRADE MARK



No. N 785.

N785. Pocket Case containing:-

Cret Case containing:

1 Compasses, 6½ in., No. N750,

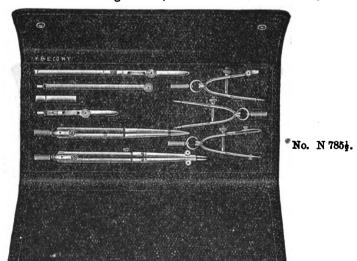
1 Plain Divider, 5½ in., No. N746,

1 Steelspring Bow Pen, 8½ in., No. N761,

1 Steelspring Bow Pencil, 8½ in. No. N762,

2 Drawing Pens, 4½ in. and 5½ in., Nos. N 772 and N 774,

1 Lead Box containing 8 leads, No. N 759 each \$



N7851. Pocket Case containing same assortment as No. N 785 but with the addition of Bow Divider No. N760 and without

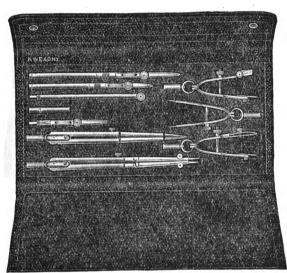


MINUSA TRADE MARK

DRAWING INSTRUMENTS.

Made in the U.S. A.

Each Instrument stamped "Minusa" and K & E Co.



No. N 786.

N786. Pocket Case containing:-

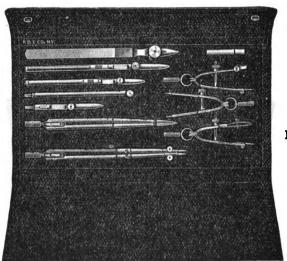
- 1 Compasses 61 in., with fixed Needle Point, Pen, Pencil Point and Lengthening Bar, No. N750,
- 1 Hairspring Divider, 5½ in. No. N748,
- 1 Steelspring Bow Divider, 3½ in., No. N760,
- 1 Steelspring Bow Pen, 3½ in., No. N761,
- 1 Steelspring Bow Pencil, 3½ in., No. N762,
- 1 Drawing Pen, 41 in., No. N772.
- 1 Drawing Pen, 5½ in., No. N774,
- 1 Lead Box containing 3 leads, No. N759 each \$



DRAWING INSTRUMENTS.

Made in the U.S.A.

Each Instrument stamped "Minusa" and K & E Co.



No. N 7861.

n/661. Focket Case containing:-	
1 Compasses 6½ in., with fixed Needle Point, Pen, Pencil Point and Lengthening Bar, No. N750.	
1 Plain Divider 5\frac{3}{4} in., No. N746,	
1 Steelspring Bow Divider, 31 in., No. N760,	
1 Steelspring Bow Pen, 31 in., No. N761,	
1 Steelspring Bow Pencil, 3\frac{1}{2} in., No. N762,	
1 Drawing Pen 41 in., No. N772,	
1 Drawing Pen 5½ in., No. N774,	
1 Detail Pen, 6½ in., No. N777,	
1 Lead Box containing 3 leads, No. N759 each \$	
N786. Pocket Case containing:-	
Same assortment as No. N786; but with Hairspring Divider No. N748	
N787. Pocket Case containing:	
1 Compasses 61 in., with fixed Needle Point, Pen,	
Pencil Point and Lengthening Bar, No. N750,	
1 Hairspring Divider, 53 in., No. N748,	
1 Steelspring Bow Divider, 31 in , No. N760,	
1 Steelspring Bow Pen, 31 in., No. N761,	
1 Steelspring Bow Pencil, 3½ in., No. N762,	
1 Drawing Pen, 41 in., No. N772,	
1 Drawing Pen, 5½ in., No. N774,	
1 Payzant Lettering Pen, No. 6,	
1 Lead Box containing 8 leads, No. N759 each #	




DRAWING INSTRUMENTS.

Made in U.S.A.

Each instrument stamped with trade mark

In the Pilot Compass we have developed a serviceable instrument at a low price. A friction spring under the fork retains the handle in any desired position.



946.	Plain Divider, $5\frac{3}{4}$ in each \$
948.	Hairspring Divider, $5\frac{3}{4}$ in
950.	Compasses, 6½ in., with fixed Needle Point, Pen, Pencil
	Point and Lengthening Bar

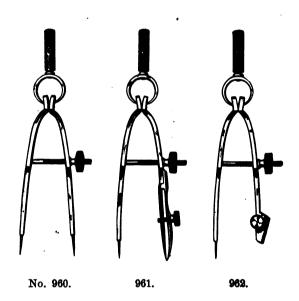


DRAWING INSTRUMENTS

Made in U.S. A.

Each instrument stamped with trade mark $\overline{\mathbb{Q}}$

Pilot Bows have legs made of nickel silver and a steel spring bow head. This head is so designed as to give uniform tension throughout the entire range.



960.	Steelspring Bow Divider, nickel silver Handle, 31 in each \$
9 61.	Steelspring Bow Pen, Spring Blade, with Needle Point, nickel silver Handle, 31 in
962.	Steelspring Bow Pencil, with Needle Point, nickel silver Handle, 8½ in




DRAWING INSTRUMENTS.

Made in U.S. A.

Each instrument stamped with trade mark $\overline{\mathbf{Q}}$

Pilot Pens, round in shape, are well made and carefully hardened and tempered.



No. 972.


974.



DRAWING INSTRUMENTS.

Made in U.S. A.

Each instrument stamped with trade mark $\overline{\mathbb{Q}}$



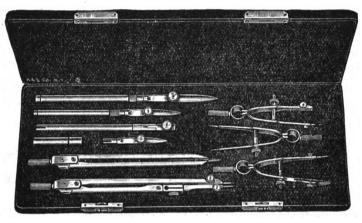
	No. 982.
980.	Pocket Case containing: 1 Compasses, 6½ in., with fixed Needle Point, Pen, Pencil Point and Lengthening Bar, No. 950, 1 Drawing Pen, 5½ in., upper blade with spring, No. 974, 1 Lead Box containing 3 leads, No. 959, each \$
982.	Pocket Case containing:-
	1 Compasses, 61 in., with fixed Needle Point, Pen, Pencil Point and Lengthening Bar, No. 950,
	1 Plain Divider, 5\frac{3}{2} in., No. 946,
	1 Drawing Pen, 5½ in., upper blade with spring, No. 974, 1 Lead Box containing 8 leads, No. 959,
984.	Pocket Case containing:-
	1 Compasses, 64 in., with fixed Needle Point, Pen, Pencil Point and Lengthening Bar, No. 950,
	1 Plain Divider, 5 ³ in., No. 946,
	1 Steelspring Bow Pen, 31 in., No. 961,
	1 Drawing Pen, 5½ in., upper blade with spring, No. 974, 1 Lead Box containing 8 leads, No. 959, each \$
984 }.	Pocket Case containing:-
•	1 Compasses, 61 in., with fixed Needle Point, Pen, Pencil Point, and Lengthening Bar, No. 950,
	1 Plain Divider, 53 in, No 946,
	1 Steelspring Bow Pen, 31 in., No. 961,
	1 Steelspring Bow Pencil, 3½ in., No. 962, 1 Drawing Pen, 5½ in., upper blade with spring, No. 974,
	1 Lead Box containing 3 leads, No. 959,



PILOT DRAWING INSTRUMENTS.

Made in U.S. A.

Each instrument stamped with trade mark $\overline{\mathbb{O}}$



	No. 986.	
985.	Pocket Case containing: 1 Compasses, 6\frac{1}{2} in, with fixed Needle Point, Pen, Pencil Point and Lengthening Bar, No. 950, 1 Plain Divider, 5\frac{2}{3} in., No. 946, 1 Steelspring Bow Pen, 3\frac{1}{2} in., No. 961, 1 Steelspring Bow Pencil, 8\frac{1}{2} in., No. 962, 1 Drawing Pen, 4\frac{1}{2} in., upper blade with spring, No. 972, 1 Drawing Pen, 5\frac{1}{2} in., upper blade with spring, No. 974, 1 Lead Box containing 8 leads, No. 959, each	. \$
985½.	Pocket Case containing: 1 Compasses, 6½ in., with fixed Needle Point, Pen, Pencil Point and Lengthening Bar, No. 950, 1 Plain Divider, 5¾ in., No. 946, 1 Steelspring Bow Divider, 3½ in., No. 960, 1 Steelspring Bow Pen, 3½ in., No. 961, 1 Steelspring Bow Pencil, 3½ in., No. 962, 1 Drawing Pen, 5½ in., upper blade with spring, No. 974, 1 Lead Box containing 3 leads, No. 959,	
986.	Pocket Case (as illustrated above) containing: 1 Compasses, 6½ in., with fixed Needle Point, Pen, Pencil Point and Lengthening Bar, No. 950, 1 Plain Divider, 5½ in., No. 946, 1 Steelspring Bow Divider, 3½ in., No. 960, 1 Steelspring Bow Pen, 3½ in., No. 961, 1 Steelspring Bow Pencil, 3½ in., No. 962, 1 Drawing Pen, 4½ in., upper blade with spring, No. 972, 1 Drawing Pen, 5½ in., upper blade with spring, No. 974, 1 Lead Box containing 8 leads, No. 959,	
9 8 6 H	l. like No. 986 but with Hairspring Divider, No. 948 instead	



SEPARATE PARTS

FOR

PARAGON BRAND INSTRUMENTS.

To accommodate our customers we keep in stock separate parts for our Mathematical Instruments, as listed below. While we can replace parts for compasses, we can replace neither the compasses (to be fitted to parts), nor the three-cornered steel legs of compasses. To repair points which are not detachable from the compasses (fixed points) is generally not advisable.

As all inserts to compasses are carefully fitted by hand, they are not interchangeable, but must be fitted to the instrument. The charge for such fitting is included in the following prices.

PARTS FOR PARAGON INSTRUMENTS.

211 1	coints	, Ne	eare	P	oin	ts,	, 1	OI	. ()OI	mĮ	180	sse	8	•	•	•	each	٦
do			Ċ	lo.				"	I	3e	am	1 (Co	m	pa	88	es	44	
s fo	r Cor	npas	ses															46	
for	Drav	ving	Per	ns .														"	
"		do.																"	
"		do.																44	
"	Bow	Ins	trun	nen	ts													"	
"		d	lo.															"	
"		d	lo.	N	os.	4	60	j t	to	48	2 <u>}</u>							"	
th r	ight :	and	left	Th	res	ıd	fo	r	No	s.	4	35	to	4	87			"	
١																		"	
dles				.														"	
	do	do. rs for Cor for Drav " " Bow " th right:	do. s for Compas for Drawing do. Bow Ins dth right and	do. s for Compasses for Drawing Per do. do. Bow Instrum do. do. h right and left	do. do. s for Compasses for Drawing Pens . do do Bow Instrumen do. do. N th right and left Th	do. do. rs for Compasses for Drawing Pens do Bow Instruments do. do. Nos. th right and left Three	do. do. s for Compasses for Drawing Pens do do Bow Instruments . do do th right and left Thread	do. do. s for Compasses for Drawing Pens do do Bow Instruments do do thright and left Thread for	do. do. " s for Compasses for Drawing Pens do do Bow Instruments do do th right and left Thread for	do. do. "I s for Compasses for Drawing Pens do do Bow Instruments do do the right and left Thread for No.	do. do. "Ber s for Compasses	do. do. "Beam rs for Compasses for Drawing Pens do do do do do the do do do	do. do. "Beam of s for Compasses	do. do. "Beam Consister Compasses	do. do. "Beam Comes for Compasses	do. do. "Beam Compars for Compasses	do. do. "Beam Compass s for Compasses	do. do. "Beam Compasses s for Compasses do. "Beam Compasses do. "Gor Drawing Pens do. "G	s for Compasses

PARTS FOR

ANCHOR AND PILOT INSTRUMENTS.

Pen Points, Pencil Points, Needle Points, for Compasses	each 8
Lengthening Bars for Compasses	"
Ebony Handles for Drawing Pens	"
Aluminum do. " do	44
Nickel Silver Handles for Bows Nos. A660, A661, A662,	44
and 960, 961, 962	44
Screws and Nuts	46

We have the best facilities for Repairing and Cleaning Drawing Instruments and Sharpening Ruling Pens.



CASES FOR DRAWING INSTRUMENTS.

We make and furnish well-made velvet lined cases for drawing instruments. Below are listed some of the usual sizes.

When ordering a case separate from the instruments, it is necessary to send on the instruments to insure their proper fitting in the tray.

The price of the case includes the fitting of the instruments.

WOODEN CASES WITH LOCK AND TRAY.

These Cases are made of thoroughly seasoned wood, have a tray to hold the instruments, and under the tray, room for colors, brushes, etc.

Partitions under the tray for tools, colors, etc., can be added at slight additional cost.

The dimensions refer to the size of the tray in the box.

	Size (of Tray.			Mahogany, Brass Hingesand Shield, Tray lined with Yelvet.											Mahogany polished, nickel Silver Shield, Hinges and Lock plated, Tray lined with Silk Velvet.						
No. 992.															No. 994.							
B.	5	× 9	in.							each	8								each	*		
C.	5	\times 12 $\frac{1}{2}$	- 46	•	. •			•		"									66			
D.	6	\times 10	"	•			•	•	•	"				•					"			
		\times 18										•							"			
G.	10	× 14	"	•		•	•	•	•	"		•	. •	•	•		•		"			

Cases of mahogany, oak or other wood, with drawers, nickel silver or plated corners, bands, name plate, escutcheon etc., made to order.

POCKET CASES

WITH FOLDING FLAPS.

These Cases are covered with morocco, velvet lined with four flaps, with button lock as illustrated on pages 90, etc.

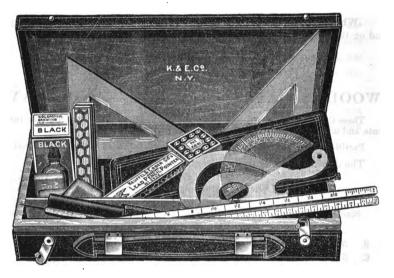
Siz		Lined with Velvet. No. 996.										Lined with Silk Velvet. No. 998.												
A.	3	×	6	in.								each	\$								each	\$		
B.	31	×	$7\frac{1}{2}$	"												•					"			
C.	3 1	×	81	"								"									"			
D.	$3\frac{1}{2}$	×	$9\frac{1}{2}$	"								44									44			
E.	4	×	91	"				•													"			
F.	4}	×	$9\frac{3}{4}$	"		•													•		66			
G.	43	×	10	"								"						•			"			
H.	5]	×	10	"	•	•				•		"				•	•	•			"			

For other cases, see page 100.



CARRYING CASE FOR DRAWING TOOLS.

(Dress Suit Case Style.)



No. 990.

990. Sewed Leather Carrying Case for Drawing Tools each \$

Fine Sewed Sole Leather Case, natural color, $13\frac{1}{2} \times 7\frac{1}{2} \times 2\frac{1}{2}$ in., with grip handle and nickelplated safety hooks, lined with wood and partitioned for set of instruments, triangles, curves, scales, pencils, thumbtacks, rubbers, liquid ink, pencil pointer, etc. A neat, convenient, and durable case for students and others who carry their drawing tools about.

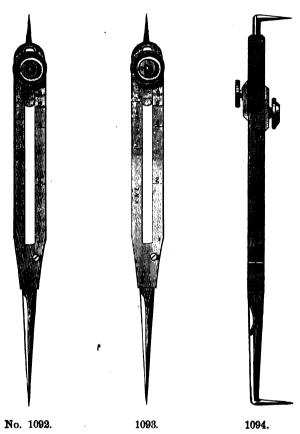
EXTRA-FINE POCKET CASES, FANCY LEATHER, WITH FOLDING FLAPS.

We furnish to order Pocket Cases with Folding Flaps (see illustration of No. 624, page 76 or of No. 624A, page 78,) of finest workmanship, lined with silk velvet and covered with fancy leather, such as Walrus, Genuine morocco, Pigskin, Alligator, Russia leather, Seal, Lizard etc. Such cases are very appropriate for gifts. Prices on application.

For other empty cases for instruments, see page 99.



PROPORTIONAL DIVIDERS.



affecting accuracy.


For other Proportional Dividers, see pages 57, 58, and 59.



PANTOGRAPHS

with Wheel Supports.

For Reducing from 6:1 to 1:1 or Enlarging from 1:1 to 1:6 in all ratios.



No. 1127.

1127. Pantograph of hollow, square brass bars, 28 in., connected by pivot joints. The left-hand bar is graduated and has a vernier and micrometer adjustment. Convenient contrivance for operating the pencil from the tracing point. Iron weight with two adjustable needle points to fix its position on the drawing board. With Pencil Point, two Steel Points, one box of 5-inch Leads and Directions; in wooden Case with lock and key each \$

Pantograph No. 1127 is of high quality and workmanship. It moves on casters and is not suspended from a standard. Although this causes a little more friction, it makes the instrument better adapted for use in a limited space. It can also be stored in its case more readily than the suspended pantographs, as it does not require setting up like the latter. This pantograph is adapted especially for reducing, but can be used for enlarging.

SUSPENDED PANTOGRAPHS.

Suspended Pantographs, (Nos. 1122 to 1131) are very delicate instruments. There is no friction of the supports of the bars on the drawing, as the entire mechanism is suspended.

Of the Suspended Pantographs only Nos. 1122 to 1124 C will reproduce in all ratios from the size of the original to 1:20 or 20:1, as only these pantographs have the arrangement for placing the pole within the parallelogram (interchanging the pole for one of the tracing points). Other suspended pantographs do not have this arrangement, and reproduce only within the limits stated in the description of each.

Precision Pantographs Nos. 1122 to 1124 C, on account of their fine mechanical construction, are especially adapted for very accurate reproductions, and are highly recommended to Civil and Mechanical Engineers, Topographers, Hydrographers, Engravers and Lithographers.

Suspended Pantographs Nos. 1129 to 1131 are of simpler construction, although of the same class of workmanship and material as Nos. 1122 to 1124C. These instruments are recommended to Designers, Pattern Makers, etc., for drawings where the highest degree of accuracy is not required.

Suspended Pantographs Nos. 1132 to 1134 have wooden bars which are not graduated throughout; they are, therefore, limited to the ratios for which they are marked, as stated in their description. Within their range they are good, reliable instruments.



PRECISION PANTOGRAPHS.

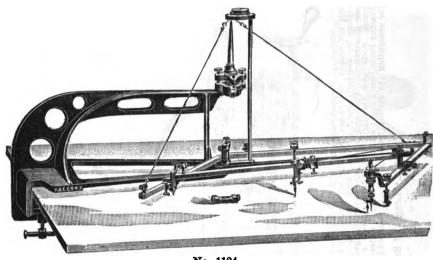
For Reproducing to even scale, enlarging up to 1:20 and reducing up to 20:1 in all ratios.

83 inches.



PRECISION PANTOGRAPHS.

For Reproducing to even scale, entarging up to 1:20 and reducing up to 20:1 in all ratios.



No. 1124.

1124. Suspended Precision Pantograph, extra large adjustable clamping Standard, the base of which is raised off the board, so that the drawing can be slipped under it. Hollow square metal bars, 24 in., connected by pivot joints, graduated throughout, the sliding sockets with vernier and micrometer adjustments. Extra supporting bar and appliances for setting up the instrument with the pole within the parallelogram, to reproduce in the size of the original. Pole and pencil point interchangeable. Convenient contrivance for operating the pencil from the tracing point.

Instrument, with adjustable Tracing Point, Pencil Point with 8 Brass Weights, 2 Steel Points, 1 Spirit Level, 1 box of 5-inch Leads, Directions and Formula for computing the setting for any ratio; in polished hardwood Case with lock and key, separate Box for Standard each \$

1124C. do. do. do. but bars 38 in.

This suspended Pantograph has a large, brace-shaped standard of great stability and rigidity, held in position by a clamp screw. The base of the standard is raised off the board to admit of slipping the drawing under it, a great convenience when reducing drawings. The vertical support of the standard is adjusted by a 4-screw leveling head and its adjustment controlled by means of a sensitive cross level with fork-shaped support, resting on the ball pole of the base of the standard. This level is removed after the vertical support has been adjusted.

The advantage of the extra-large, brace-shaped standard is that the instrument is clamped to the table or board, thus doing away with weights and avoiding damage to the board from the fastening screw. There are no leveling screws in the base to injure the board or the drawing, and the standard is easily adjusted by means of its four leveling screws (like on surveying instruments).



SUSPENDED PANTOGRAPHS.

For Reducing from 20:1 to 5:4 or Enlarging from 1:20 to 4:5 in all ratios.

No. 1129

edges of the sliding sockets are beveled to facilitate the reading of ratios. Tracing and Pencil Point are interchange-Case, with lock and key. Weights, 2 Steel Points, 1 box of 5-inch Leads, Directions and Formula for computing the setting for any ratic; in hardwood able. Plain solid iron Standard with 1 extra Weight. Instrument, with adjustable Tracing Point, Pencil Point with 3 Brass Suspended Pantograph of hollow, square metal bars, connected by cone joints; the bars are fully graduated and the

1129. 1130.

Length of Bars, 28 inches.
" " 88 " .
" " 38 " .

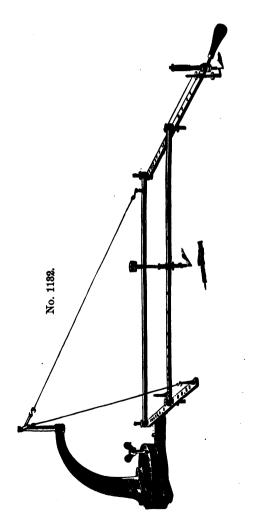


SUSPENDED PANTOGRAPHS

WITH WOODEN BARS.

For Reducing and Enlarging in the following ratios:

5:4, 4:3, 3:2, 5:3, 2:1, 5:2, 3:1, 4:1, 5:1, 6:1, 8:1, 10:1, 12:1, 20:1, or vice-versa.

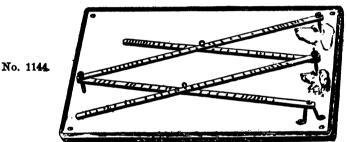




PANTOGRAPHS OF HARDWOOD.

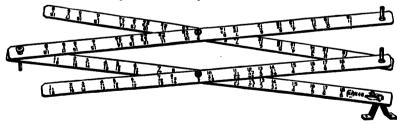
Pantographs 1148-1145 have our improved tracer and lead holders and take the usual Artist Lead, which is interchangeable with the steel tracer. These points are held by a screw sleeve. All metal parts are nickel plated.





1144. Pantograph of polished Hardwood, fancy lined, bars
21 in, metal foot, tracer and lead point interchangeable; for reducing and enlarging drawings in 34
ratios, from 8:1 to 1½:1 or vice-versa; in plain box,
with Directions each

1145. Pantograph do. do. do. but bars
41 in. and joints formed by bolts and thumb nuts.

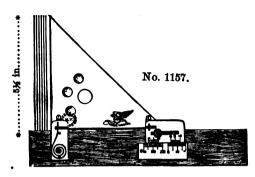


No. 1149.

- 1148. Pantograph of Hardwood, nickelplated mountings, adjustable lead, bars 21 in.; for reducing and enlarging drawings in 25 ratios, 8: 1 to 1½: 1; in plain box, with Directions, each
- 1149. Pantograph of Hardwood, nickelplated mountings, lead pencil and tracer interchangeable, in tubular holders, bars 21 in.; for reducing and enlarging drawings in 18 ratios, from 8: 1, to 1½: 1; in plain box, with Directions.




SECTION LINERS.



1157. Casey's Section Liner, triangle of Xylonite (transparent), straightedge of boxwood, nickel silver Mountings, a very reliable and simple instrument. There is hardly any practice required to operate it to perfection. By the 2 scales with verniers, on the metal plates, the distances are regulated to Thoth inch or Toth millimeter, each \$

BOTH'S PATENT

SECTION LINER AND SCALE DIVIDER.



No. 1160.

1160. Both's Patent Section Liner and Scale Divider, nickel silver, base 143 in. Protractor graduated to degrees, with Vernier reading to five minutes. Instrument in wooden Case, with full Directions for setting and using . each \$\$

Both's Patent Section Liner and Scale Divider is the easiest to manipulate, the most rapid and exact in execution, the finest in workmanship and the most durable of any hitherto known.


The essential parts of Both's Patent Section Liner are: a flat rack bar 14% in. long bearing an accurately cut rack 9 in. long with 24 teeth to the inch, and a nicely fitted carriage made to slide on the rack bar: to this are attached the semi-circular protractor graduated to degrees, the pivoted ruler arm extending 10 in. beyond the protractor, and the mechanism for uniformly advancing the ruler arm. This mechanism consists of a steel pawl which engages in the teeth of the rack bar, taking from one to six teeth at a time, according to the take-up to which the adjusting nut has been set. The slide and with it the ruler arm, are made to advance on the rack bar by pressing on a knob which causes the pawl to engage in a tooth of the rack.

The comfort and satisfaction attending the use of this instrument, the assurance of being able to do absolutely accurate work in less time than with any other, its easy adjustment for section-lining or for scales, its great scope, together with durability and neatness, make it without exception a superior instrument and a valuable and most useful addition to the outfit of every draughtsman who knows and appreciates the value of good tools.

of good tools.



SIMPLEX SECTION LINER.




No. 1166.

- 1166. Simplex Section Liner, hardwood base, rod 15 in., rule 7 in.,
 held on the drawing by pins at bottom of base each \$
- 1166C. Simplex Section Liner, like No. 1166, but with heavy transparent xylonite arm in place of wooden arm

The Simplex is a simple section liner with which fairly good work can be done. It will space up to about % in. and is very easy to handle.

ELLIPSOGRAPH.



No. 1181.

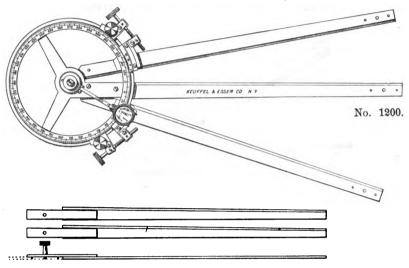
1179. Ellipsograph, brass, nickelplated, fine quality, 6 in. bar, with pen and pencil point (in one piece). In case, . . . each \$

This instrument draws ellipses of any shape, from 4 inches to 11 inches major axis, with great accuracy. Its construction is shown by the illustration. The pen-pencil point can be taken off and stored compactly in the case.

1181. Ellipsograph, like No. 1179, but with 9 in. bar. In case, . . each \$
This instrument draws ellipses of any shape, from 6 inches to 18 inches major axis, with great accuracy.



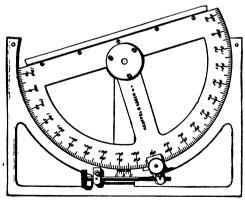
METAL PROTRACTORS.



1200. Three-Arm Protractor or Station Pointer; Instrument in Hardwood Case, with Screwdriver each \$

Protractor as made by us for the U. S. Navy, Bronze Circle 6½ in., divided on solid silver to half degrees, numbered in opposite directions from 0 to 350 and from 360 to 10, with 2 verniers reading to 1 minute. Both verniers with tangent screw. Magnifying lens on central arm. Two interchangeable Tubular Centers & in. diameter, with glass bottom, removable cylinder for center with spring point for marking center exactly. Three nickel silver arms, 17 in. long, each with extension piece with setscrew to lengthen to 27% in. beyond edge of circle.

PARAGON PROTRACTORS.



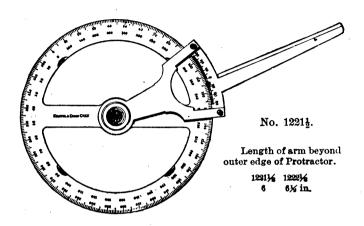
No. 1210.

1210. Crozet Protractor, 8 in., nickel silver, divided to ½ degrees, small Horncenter, Vernier reading to 1 minute, with tangent screw; in velvet-lined Case each

This is a very practical protractor. When used along a straightedge or T square angles are set off without bringing the center over the starting point.



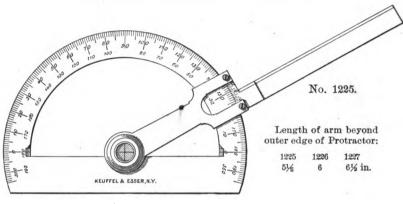
PARAGON PROTRACTORS.



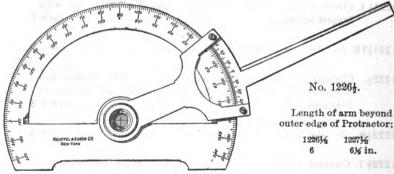
1221] .	Circular nickel silver Protractor, 8 in., with Horncenter and Movable Arm, div. to ½ degrees, long Vernier reading to 1 minute,
1221½M.	do. do. but in Mahogany Case, each \$
1221 <u>1</u> T.	Circular nickel silver Protractor, like No. 1231, but with Tangent Screw each \$
1221 <u>}</u> T/	M. do. do. but in Mahogany Case, each 4
1222½.	Circular nickel silver Protractor, 10 in., with Horncenter and Movable Arm, div. to ½ degrees, long Vernier reading to 1 minute,
1222½M.	do. do. but in Mahogany Case, each \$
1222] T.	Circular nickel silver Protractor, like 12223, but with Tangent Screw each \$
1222 ∳ TR	1.do. do. but in Mahogany Case, each \$
	Polished Mahogany Case for Nos. 1221½, 1222½, 1221½T, 1222½T



PARAGON PROTRACTORS.

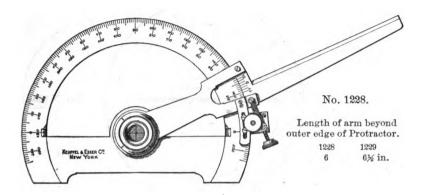


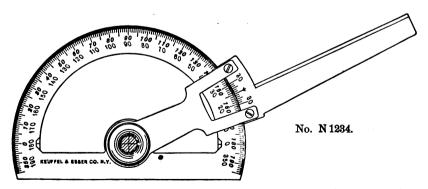
1225. Semicircular nickel silver Protractor, 6 in., with Horncenter and Movable Arm, div. to } degrees, Vernier read'g to 5 minutes, each \$ 1225M. do. do. but in Mahogany Case, 1226. Semicircular nickel silver Protractor, 8 in., with Horncenter and Movable Arm, div. to 1 degrees, Vernier read'g to 1 minute, 1226M. do. do. but in Mahogany Case, 1227. Semicircular nickel silver Protractor, 10 in., with Horncenter and Movable Arm, div. to 1 degrees, Vernier read'g to 1 minute, 1227M. do. but in Mahogany Case, . . do.





PARAGON PROTRACTORS.

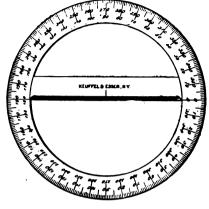




N1234. Semicircular nickel silver Protractor, 5 in , divided to half degrees, with Vernier reading to 5 minutes, small Horncenter, Movable Arm extending 3 inches beyond outer edge; in Box, each

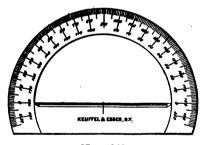


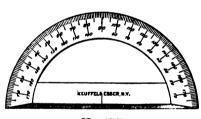
PARAGON PROTRACTORS.



No. N 1235.

N1235. Circular nickel silver Protractor, 6 in., beveled edge, divided to ½ degrees each





No. 1242.

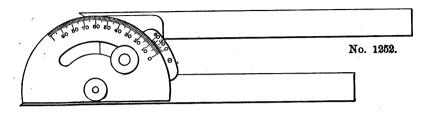
No. 1247.

Center on inner edge

1241.	Semicircular	ni					actor, 5 legrees,		•						<i>-</i>	*
1242.	do.	6	"	"	"	1 2	"	•		•			•		66	٠.
1243.	do.	6	"	"	"	1	"				۰	•	•		"	
4045							uter edge	_				_	_			
1245.	Semicircular	ni	ickel	silver	Pr	otr	actor, 4	in	l.,	b	ev	el€	ed	ed	ge,	
1245.	Semicircular	ni					actor, 4 legrees,		•						<u> </u>	8
1246. 1246.	Semicircular do.				to	1 (•	•		•	•	•	•	<u> </u>	
		5		di vide d	to	1 (1/2	degrees,		•	•					each	
1246.	do.	5 6	"	divided "	to "	1 (1/2 1/2	legrees, "		•	•		•		•	each "	



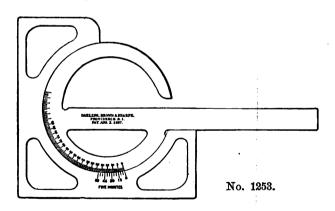
LIMB PROTRACTORS.



1252.	Machinist's Limb Protractor,	ste	el .	•	•	•	•			each	\$
1252 C	Mahogany Case for No. 1252									"	

This Protractor has blades about 9 inches long. The arc is of 4 in. diameter, graduated to degrees, with vernier reading to 5 minutes. A clamping screw securely holds the blades at any angle and serves as knob handle.

Either blade can be used against a T square, giving any angle and its complement from 0° to 90°, so that it is practically an adjustable triangle.

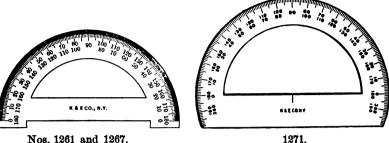


1253.	Draftsman's Steel Protractor, with Directions	 . each	8
10500	Morocco Core for No. 1959		

This Protractor is of sheet steel, graduated on one side to degrees, with vernier reading to 5 minutes. The blade is 8 ½ inches long. It is used chiefly in connection with a 7 square or Straight Edge. Being perfectly flush on both sides, it can be used either side up and on either edge of the blade. This makes it particularly convenient in dividing circles, transferring angles, drawing oblique lines at right angles to each other or laying off given angles on each side of a line without changing the setting.



PLAIN METAL PROTRACTORS.



Nos. 1261 and 1267.

Nickel Silver.

1258. Highgrade Semicircular Protractor, 41 in., div. to 1 degrees, each \$

1260.	Semicircula	r Protractor,	44 "	"	" 1	46	"
1261.	do.	do.	5] "	"	" 1	66	"
1263.	do.	do.	7≟ "	"	u 🖟	44	66

Brass.

	Semicircular	Protractor,	3 3 :	in.,	di v ided	to	1 deg	rees,	each	8
1266.	do.	do.			44	"	1		"	
1267.	do.	do.	$5\frac{1}{4}$	"	"	"	1	"	"	

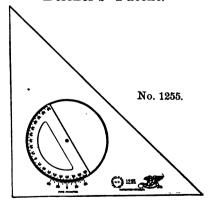
Brass "White Enameled."

1270.	Semicircular	Protractor,	8 3	in.,	livided	to 1	degrees,	each	\$
1271.	do.	do.	41	"	"	" 1	"	"	

The advantage of the brass "white enameled" protractor over the ordinary brass protractor lies in the fact that in the "white enameled" protractor the black graduations and numbers stand out prominently against a white background; this facilitates reading and obviates the possibility of errors.

ADJUSTABLE PROTRACTOR TRIANGLE.

Belcher's Patent.



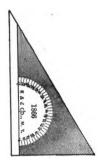
1255. Adjustable Protractor Triangle, 8 in. xylonite, (trans-

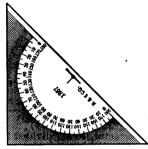
The semicircular protractor, 3½ in. diam., is graduated to single degrees, numbered 0-90 at every 10 degrees in both directions, double vernier reading to 5 minutes. It revolves in a circular groove, where it is held by a spring. The triangle and protractor are flush on both sides so that either side can be used for drawing slopes in opposite directions, etc. The base line of the protractor has a drawing edge.




XYLONITE PROTRACTORS.

(Transparent)







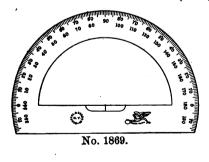
No. 1866.

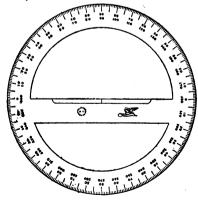
1867.

1868.

1866. Xylonite Protractor Triangle, 30 × 60°, 6 in., div. to 1° each \$ 1867. Xylonite Protractor Triangle, 45°, 5 " " 1° " 1868. Xylonite Semicircular Protractor, flat, 4 in., div. to 1° " 1868. Xylonite Semicircular Protractor, flat, 4 in., div. to 1° " 1868. Xylonite Semicircular Protractor, flat, 4 in., div. to 1° " 1868. Xylonite Semicircular Protractor, flat, 4 in., div. to 1° " 1869. " 186

BEVELED EDGE. (Transparent)



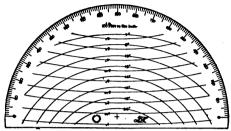


1872.

1869.	Semicircular	Xylonite	Protractor,	beveled	edge,	6	in.,	ј °,	each	\$
1870.	do.	do.	do.	"	"	8	"	10	"	
1871.	Circular	do.	do.	"	"	6	"	jo.	"	
1872.	do.	do.	do.	"	u	8	46	į٥	"	
1873.	do.	do.	do.	41	"	10	"	70	"	

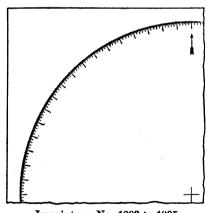


RAILROAD CURVE PROTRACTOR.



No. 1878. (Transparent)

PAPER PROTRACTORS.



Imprint on No. 1297.

Imprint on No. 1293 to 1295.

Circular, 14 in.

1293.	Vegetable Tracing	Paper,14 in	. diam.	div.	₫°,	Sheet	15 <u>₹</u> x21	in.,	each	\$
1294.	Drawing Paper,	14 "	"	"	1°	"	$15\frac{1}{2}$ x 20	"	"	
1295	Bristol Board	14 "	"	"	10	"	161-20	"	"	

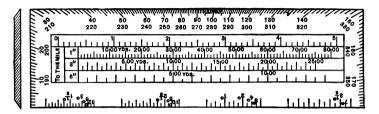
1230.	Dristor Doard,	14	"	"	"	4	"	10 ² X 20	"	"	
		Ci	rcu	lar, 8	in.						
1296.	Bristol Board,	8	in.	diam.	div.	ì°,	Sheet	10 x12	in	,each	*
1296 T	. Vegetable Tracing Paper	, 8	"	"	"	10.	"	9⅓x12	"66	"	
	S	em	icir	cular,	5 in.						

1297. Bristol Board, 5 in. diam. div. ½°, Sheet 5¼ x 7 in., each \$



MILITARY PROTRACTOR.


(TRANSPARENT)



No. N 1305.

N1305. Square Xylonite (transparent) Protractor, $6 \times 1\frac{3}{4}$ in., beveled edges, whole degrees. Scales, 1, 2, 3 and 4 in. to the mile, reading to yards. Scale of Chords. Scale of inches in tenths on lower edge each \$

BOXWOOD PROTRACTOR.



No. 1810.

1310.	. Square Boxwood Protractor, $6 \times 1\frac{3}{4}$ in. Whole deg	rees,
	Scales: $\frac{1}{4}$, $\frac{1}{2}$, $\frac{3}{4}$, 1 inch to the foot, Scale of Che	ords,
	Diagonal Scales	each



PARAGON AND BOXWOOD SCALES

Machine-divided. U. S. St'd.

The U.S. St'd. machine-divided Paragon and Boxwood Scales manufactured by us, are of the best selected material, of proper width and thickness, and of finest finish. They are for quality and accuracy superior to any others on the market.

Although we list and carry in stock a very large assortment of scales, we are often called upon to make

SPECIAL SCALES TO ORDER.

To avoid error and tedious and delaying correspondence, we give directions for ordering such Scales.

There are two distinctly different ways of dividing a scale:

the "open divided" and the "full divided or Chain Scale."

OPEN DIVIDED SCALES

are illustrated under A, B, C. They are generally used in architectural or mechanical drawing, and are divided into inches or parts of inches, which represent feet or full inches. The units are marked along the whole length of the edge and only the end units are subdivided into inches and fractions.

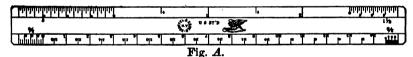


Fig. A represents an open divided Scale with four different divisions, two on each edge. Two of these divisions are numbered to read from the right, the other two from the left. (When two divisions are to be placed on one edge, one must be the double of the other, like $\frac{1}{8} \times \frac{1}{4}$, $\frac{3}{8} \times \frac{3}{4}$, 2×4 , etc.)



Fig. B represents an open divided Scale with two different divisions, one on each edge; each edge reading from right to left and from left to right.

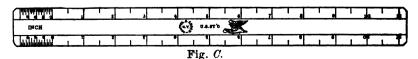


Fig. C represents an open divided Scale with only one division, the same on both edges; one edge reads from right to left, the other from left to right.



In ordering open divided Scales it is, therefore, necessary to state that they are to be open divided; length, shape and material, how many different divisions are wanted, which on each edge and whether the numbers should read from right to left, or from left to right or both ways, should also be specified. Of course, they can read both ways only when there is but one division on each edge. If other than the usual numbering is wanted, this must also be explained in the order.

FULL DIVIDED OR CHAIN SCALES

are those on which equal divisions and subdivisions are carried along the whole length of the divided part. Therefore, only one kind of division can be made on one edge. They are generally divided into decimals of inches or feet, continuous numbering every 10 divisions, and are used by Surveyors and Civil Engineers, but they can be divided inches to the foot, as shown in figure E.



Fig. D represents a Chain Scale with two different divisions, one on each edge, each of which reads from right to left and from left to right (both ways).



Fig. E.

Fig. E represents a Chain Scale with two different divisions, one on each edge, each of which reads from left to right.

In ordering Chain Scales it is, therefore, necessary to state that they are to be Chain Scales; length, shape and material, which divisions are wanted and whether they should read from right to left, or from left to right, or both ways, and how they are to be numbered, should also be indicated.

The price of special scales to order depends on so many factors, that it is not feasible to give any directions for estimating their cost. We shall be pleased to quote a price on receipt of an accurate description of the scale wanted.

The safest way to order a Special Scale is to use our printed forms for ordering scales, which are furnished on request. In the absence of a printed form, state material, shape and length of scale wanted, and send a sketch showing divisions and numbering. It is not necessary that the sketch should show correct or actual divisions, if the value of the divisions (in inches, etc.) is stated and the divisions and numberings are indicated.

Bevels on opposite side.

We furnish any of our flat scales with the two bevels on opposite sides and carry some of the more frequently used scales of this style in stock. (See No. 1391PR. &c.)

Scales with any divisions, also in foreign measures, made to order.



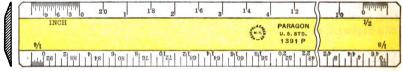
OPEN DIVIDED PARAGON SCALES.

Machine Divided, U. S. St'd.

Each Scale Stamped Paragon.

Paragon Scales are made of the best seasoned Boxwood. The bevels are coated with a material resembling ivory, which will permanently remain white and is not liable to shrink. They combine durability and distinctness, and will not tire nor injure the eyes.

DIVIDED: INCH TO THE FOOT.



No. 1891 P.

1390 P.	Flat Para	gon S	cale, 6	in.	div.	ġ,	1 ,	<u>}</u> ,	1	in.	to	the	foot,	each	\$
1391 P.	(lo.	12	46	"	"	"	"	"	"	"	"	**	"	
1391 PA.		lo.	12	"	"	8,	1 ,	흏,	₹,	"	"	"	"	"	
1391 PB.	, ć	lo.	12	"	"	8,	1 ,	₹,	11	, "	"	"	"	"	

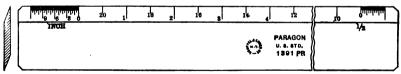
||, ||, ||, 1, " Scale No. 1892P has the advantage of covering 100 feet on 1/2 inch, 50 feet on 1/4 inch, and 25 feet on 1/4 inch scale.

124 "

1392 P.

do.

1394 P. Flat Paragon Scale, 24 in., div. 1, 1, 1 in. to the foot, each \$



No. 1391 PR.

Bevels on Opposite Sides.

1391 PR. Flat Paragon Scale, 12 in., div. 1, 1, 1 in. to the foot, each \$



No. 1396 P.

1396 P. Flat Paragon Scale, 12 in. div. 3, 3, 11, 3 in. to the foot, each \$ Flat Paragon Scales with other divisions, one or both sides divided, made to order, see page 120

KEUFFEL'& ESSER CO.

ORDER FOR SPECIAL SCALES.

Please read all questions and answer all that apply to the scale wanted

Flat Scales.

1	8	1	2	1		1
	2 bevels		evels	oppos	ite bevels	1 bevel
	t is length of so	1.			_	
How	is each edge to	be gradus	ted and nu	mbered?:		·
Edge	1.					
"	2.					
44	3.					
"	A .					
If in	ch to the foot,	is it to be	open divid	ed or cont	inuous	
In w	hich direction is	s each edg	e to be nun	bered? fro	m right to left :	from left to
r	ight? both ways	s ?			•••••	
	here any specia				•	•
	arks					
						••••••

 $\mathsf{Digitized}\,\mathsf{by}\,Google$

OVER

Triangular Scales.

Of what material is the scale to be? Boxwood? Paragon (white liped)? Of which cross-section? What is the length of the scale to be? (State length of graduated part, not of the blank, unless special length blank is wanted.)..... How is each edge to be graduated and numbered?: Edge 1. 2. 3. 4. 5. If inch to the foot, is it to be open divided or continuous?..... In which direction is each edge to be numbered? from right to left? left to right? both ways? Are there any special directions about relative length of graduation marks? Remarks

It is always safest to send a sketch. This need not be accurate if the value of the divisions (units) is stated and the divisions and numberings are indicated.

OVER



OPEN DIVIDED PARAGON SCALES.

Each Scale Stamped Paragon.

A				dd				Jill	thatal		TTT		distal	ahihihihihihihihihihihihihihihihihihihi
	. 8/8	11/2				8		PARAC 0.8.8 130	ION T'D 9P					8 %
V	lulabalus 9	ľ	ह्य	9	ካ	ľ	9	8	8	Į.	٩ī	ľ	द्य	Surlandaridad

No. 1399 P.

Both sides beveled and divided.

1399 P. Flat Paragon Pocket Scale, 6 in., div. $\frac{1}{8}$, $\frac{1}{4}$, $\frac{1}{2}$, $1 \times \frac{3}{8}$, $\frac{3}{4}$, $1\frac{1}{2}$, 3 in. to the foot; in leather Sheath each \$ Scale 1399 P. is less than one inch wide and very convenient for the pocket. It has all the usual scales employed by the building professions.

A		uhhhh	idididida A	uduld				 -				(Little	hinhhin		Lutula	e ddiddd	andalah	• Hillinkinkinkinkinkinkinkinkinkinkinkinkinki
	8/8.	11/2						Ser.		PARAG u. 8, 8 1402	ro.					-		3
		8 0	8	8 8	•1	8,8	اه	r's	8	2,6	0,1	8	9,9	z	8,3	ľ	0 9	

No. 1402 P.

Both sides beveled and divided.

1400 P. Flat Paragon Scale, 12 in., div. \(\frac{1}{2}\), \(\frac{1}\), \(\frac{1}\), \(\frac{1}{2}\), \(\fr

PARAGON CHAIN SCALES.

Machine Divided, U. S. St'd.

DIVIDED: INCHES AND TENTHS.



No. 1415 P.

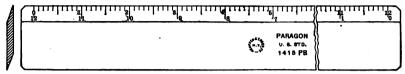
1410 P.	Flat Paragon Chain Scal	le, 6	in.,	div.	10×50	parts	to	the	inch,	each \$
1411 P.	do.	6	"	"	20×40	46	"	"	"	46
1412 P.	do.	6	"	"	30 × 6 0	٤.	"	"	"	66
1413 P.	do.	6	"	"	80×100) "	"	66	"	66
1415 P.	do.	12	"	"	10×50	"	"	"	"	66
1416 P.	do.	12	"	"	20×40	"	"	"	"	46
1417 P.	do.	12	"	"	30×60	"	"	"	"	"
1418 P.	do.	12	"	"	80×100) "	"	"	"	"

Flat Paragon Scales with other divisions, one or both sides divided, made to order, see page 120.



PARAGON CHAIN SCALES.

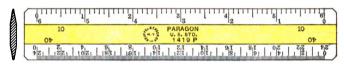
Each Scale Stamped Paragon.



No. 1415 PR.

Bevels on opposite sides.

1415 PR.	Flat Paragon Chain Scale,	12 i	n.	div.	$10 \times 50 p$	arts	to	the i	'n.,	each 🏶	
1416 PR.	do.	12	"	"	20×40	"	"	"	"	"	
1417 PR.	do.	12	"	"	30×60	"	"	"	"	"	
1418 PR.	do.	12	"	"	80×100	"	"	"	u	"	



No. 1419 P.

Both sides beveled and divided.

1419 P. F	lat Parage	on Pock	et Scale, 6 in.,	div. 10, 40, 30 and 50	
	parts t	o the i	nch; in leather	Sheath	each 🏶
1420P.	do.	do.	6 in., div. 10	, 20, 40 and 50 parts to	
	inch; i	a leather	Sheath		"

Scales 1419 P and 1420 P are less than one inch wide and very convenient for the pocket.

DIVIDED: FOOT IN HUNDREDTHS.



No. 1426P.

1425 P. Flat Paragon Chain Scale, 12 in., div. 100×500 parts to the foot, each \$

1426 P.	do.	12 "	"	200×400	"	"	"	"	"
1427 P.	do.	12 "	"	300×600	"	"	"	"	"
1428 P.	do،	12 "	"	800×1000	"	"	"	"	"

Flat Paragon Scales with other divisions, one or both sides divided, made to order, see page 120.



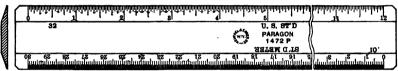
PARAGON SCALES.



No. 1462 P.

1460 P. I	lat Paragon Scale,	10	cm.,	div.	mm.	and	half	$\mathbf{m}\mathbf{m}$	•		each	\$
1461 P.	do.	20	46	44	"	"	**	"			"	
1462 P.	do.	80	"	"	"	"	"	"			"	
1463 P.	do.	50	"	"	"	"	"	"			"	

DIVIDED: INCHES AND METRIC MEASURE.



No. 1472 P.

1472 P.	Flat Paragon Scale	80	cm.,	div.	32nds.	in.	and	half	mm.,	each	\$
1473 P.	do.	50	"	66	"	"	"	"	"	"	

These scales are divided into inches on one edge and into metric measure on the other, which makes them very convenient for converting plans from one system into the other.

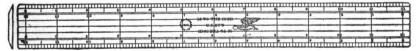
METRIC COMPARING SCALES.



No. 1482 P.

1482 P. Flat Paragon Scale, (white facing) 30 cm., inch and metric comparing scale, div. mm. and 16ths in. on median line, (no bevels) each \$

UNDERWRITER'S SCALES.



No. 1487.

- 1486. Underwriter's Scale, flat, transparent xylonite, 6 in., both edges beveled, one edge divided 10 parts to the inch, the other 50 parts to the inch; the inch graduations are carried across the scale...... each \$
- 1487. Underwriter's Scale, flat, like No.1486, but 12 in. . . . "


 Flat Paragon Scales with other divisions, one or both sides divided, made to order, see page 120.



PARAGON SCALES IN SETS.

Flat Scales in Sets represent the most perfected form of Draftsman's Scales. They are put up and arranged in a manner to make their use the most practical, time saving and economical. The Scales are arranged as the illustration shows, in a neat and strong mahogany box with a separate space for each scale plainly numbered so that the scale of the desired division can be found at a glance. In this manner the scales, which are as valuable and more delicate than compasses and dividers, are protected as well as the latter. It is unreasonable that scales should be allowed to take care of themselves while compasses are preserved in velvet-lined cases.

Each Scale Stamped Paragon.



No. 1576 P.

PARAGON SCALES, OPEN DIVIDED.

Each Scale has the same division on both edges one edge reading from left to right, the other edge from right to left. See figure C, page 190:

1575 P.	Set of 4 Paragon Scales, 12 in.		
	divided: $\frac{1}{8}$, $\frac{1}{4}$, $\frac{1}{2}$, 1 inch to the foot	set	8
1576 P.	Set of 8 Paragon Scales, 12 in.		
	divided: $\frac{1}{8}$, $\frac{1}{4}$, $\frac{2}{8}$, $\frac{1}{2}$, $\frac{3}{4}$, 1, $1\frac{1}{2}$, 3 inches to the foot	"	
1577 P.	Set of 12 Paragon Scales, 12 in.		
	divided: $\frac{1}{8}$, $\frac{1}{4}$, $\frac{3}{8}$, $\frac{1}{2}$, $\frac{3}{4}$, 1, $1\frac{1}{2}$, 2, 3, 4, 6 inches to the foot		
	and 1 inch full size	"	

PARAGON CHAIN SCALES.

Each Scale has two different divisions, one on each edge, each of which is numbered to read both ways. See figure D, page 121.

1584 P. Set of 4 Paragon Scales, 12 in. divided: 10, 20, 30, 40, 50, 60, 80, 100 parts to the inch. set Each Scale has only one division, the same on both edges, and

Each Scale has only one division, the same on both edges, and is numbered to read both ways on each edge.

1592 P. Set of 6 Paragon Scales, 12 in.
divided: 10, 20, 30, 40, 50, 60 parts to the inch set

1593 P. Set of 8 Paragon Scales, 12 in. divided: 10, 20, 30, 40, 50, 60, 80, 100 parts to the inch. "

PARAGON METRIC SCALES.

1598 P. Set of 6 Paragon Scales, 30 cm.
divided metric measure: .01 .02 .03 .05 .025 .0125

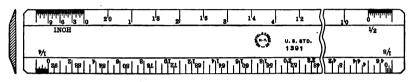
1599 P. Set of 6 Paragon Scales, 50 cm.
divided metric measure: .01 .02 .03 .05 .025 .0125

Sets of Scales with other divisions made to order. See page 120.



Machine Divided, U. S. St'd.

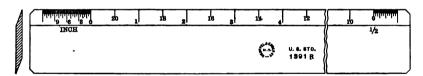
DIVIDED: INCH TO THE FOOT.



No. 1391.

1390. Flat Boxwood Scale, 6 in., div. \(\frac{1}{8}\), \(\frac{1}{4}\), \(\frac{1}{2}\), 1 in. to the foot, . . each \(\frac{3}{8}\)

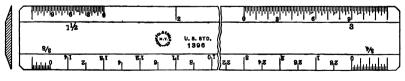
1391. do. 12 " " " " " " " " . . .



No. 1891 R.

Bevels on opposite sides.

1391 R. Flat Boxwood Scale, 12 in., div. 1/8, 1/2, 1 in. to the foot, each \$



No. 1396.

1396. Flat Boxwood Scale, 12 in., div. 3/8, 3/4, 11/2, 8 in. to the foot, . each \$

Flat Boxwood Scales with other divisions, one or both sides divided, made to order, see page 120.

For Flat Paragon Scales, see pages 122 etc.

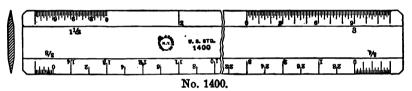


A		adalahadal	uladul	Mahhhh	ւկո					idid.		The last	ddiddid	dadada	kidabildadılılılılılılı	7
	Γ	8/2	11/2				(3)	u.	300	7					8 1/8	\Box
V		ndalabel	وا	4	ſ	ካ	 9	L	ſ	٩	ſ	9	ľ	Ŧ	Indiada de	J
							No	. 1	399							

Both sides beveled and divided.

1399. Flat Boxwood Pocket Scale, 6 in., \(\frac{1}{6}\),

Scale 1899 is less than one inch wide, and very convenient for the pocket. It has all the scales usually employed by the building professions.

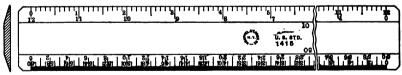


Both Sides Beveled and Divided.

1400. Flat Boxwood Scale, 12 in., div. \(\frac{1}{6}\), \(\frac{1}{2}\), \(\frac{1}{2}\), \(\frac{3}{4}\), \(\frac{3}{4}\), \(\frac{3}{4}\), \(\frac{3}{4}\), \(\frac{3}{4}\), \(\frac{1}{2}\), \(3\) in. to \(ft\). each \(\frac{3}{6}\)

CHAIN SCALES

DIVIDED: INCHES AND TENTHS.



No. 1415.

1410. Flat	Boxwood Cha	in Scale	, 6	in.,	div.	10×50 pa	rts	to	thei	ach, e	each \$
1411.	do.	do.	6	"	"	20×40	"	"	"	"	"
1412.	do.	do.	6	"	"	30×60	"	"	"	"	"
1415.	do.	do.	12	"	"	10×50	"	"	"	"	"
1416.	do.	do.	12	"	"	20×40	"	"	"	"	"
1417.	do.	do.	12	"	"	80×60	46	"	"	"	"

Flat Boxwood Scales with other divisions, one or both sides divided, made to order, see page 120.

For Flat Paragon Scales, see pages 122 etc.



A	<u>funtind</u>		uluuluud
	10	м.v.5 U. 8. 8ТО. — 1419	10
V	1 3 2 1 1 0 2 1 1 0 2 1 1 0 1 1 0 1		Si Si Si Si Si Si Si Si Si Si Si Si Si S

No. 1419.

1419. Flat Boxwood Pocket Scale, 6 in., both sides beveled and divided, div. 10, 40, 30 and 50 parts to the inch; in leather Sheath,

1420. Flat Boxwood Pocket Scale, 6 in., both sides beveied and divided, div. 10, 20, 40 and 50 parts to the inch; in leather Sheath,

Scales 1419 and 1420 are less than one inch wide and very convenient for the pocket.

MISCELLANEOUS DIVISIONS.

A	<u>արդուկուկուկուկուկուկուկուկ</u>	* ***********************************	
	16	الم الم الم الم الم الم الم الم الم الم	
V		յլ <u>անդիսին իրանին իրանի անդիսին իրանին և Ար</u>	

No. 1453.

1480. do. do. 6 " " 16ths in. × mm. "
1481. do, do. 12 " " " × " "

A	Tar bidadabla?	10	2	8 9	4	5 8	6	7 7	8	9 6	10	\հունունում
	1/2 SIZE						PROPO	RTION	AL INC	HES		FULL SIZE
	İ			C.	v. š		T, 1888,	BY L.F.	RONDIN	ELLA, PU	ILA-@1916	
P							. S. STD.		1	490 R		

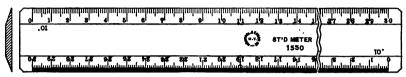
No. 1490 R.

This Scale is designed especially for the use of Mechanical and Machine Draftsmen. It contains the Scales most used in practice: 16, 14, 14 and full size in inches, two scales on each edge, with the unit beyond the zero point subdivided.

For Scales for Indicator Diagrams, see page 254. For Flat Paragon Scales, see pages 122 etc.




DIVIDED: METRIC MEASURE.



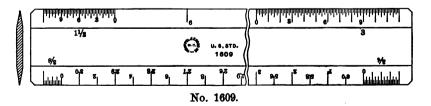
No. 1550.

15 30 . F	lat Boxwood Scale,	10	cm.	div.	mm.	and	half	mm		each \$
1540.	do.	20	44	44	"	"	"	"	•	"
155 0.	do.	30	"	"	"	"	"	"		"
1560.	do.	50	"	"	"	"	"	"		"

PLAIN FLAT BOXWOOD SCALES.



1605. Flat Boxwood Scale, 6 in., div. ½, ½, ½, 1 in. to the foot . each ₹
1606. do. 12 " " " " " " " " " " " " "

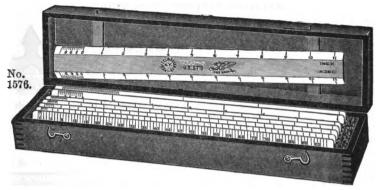


1609. Flat Boxwood Scale, 12 in., $\frac{1}{8}$, $\frac{1}{4}$, $\frac{1}{2}$, $1 \times \frac{2}{8}$, $\frac{2}{4}$, $1\frac{1}{2}$, 3 in. to the foot, each \$

For Scales for Indicator Diagrams, see page 254.
For Fiat Paragon Scales, see pages 122 etc.



FINE QUALITY BOXWOOD SCALES IN SETS.



OPEN DIVIDED SCALES.

Each Scale has the same division on both edges, one edge reading from left to right, other edge from right to left. See figure C, page 120	
1575. Set of 4 Boxwood Scales, 12 in. divided: $\frac{1}{8}$, $\frac{1}{4}$, $\frac{1}{2}$, 1 inch to the foot set	t \$
1576. Set of 8 Boxwood Scales, 12 in. divided: \(\frac{1}{8}, \frac{1}{4}, \frac{3}{8}, \frac{1}{2}, \frac{3}{4}, 1, 1\frac{1}{2}, 3 \) inches to the foot . "	
1577. Set of 12 Boxwood Scales, 12 in. divided: \(\frac{1}{6}, \frac{1}{4}, \frac{3}{8}, \frac{1}{2}, \frac{3}{4}, \frac{1}{12}, 2, 3, 4, 6 \) inches to the foot, and \(\frac{1}{16} \) inch full size \(\cdots \cdot	
CUAIN SCALES	

Each Scale has two different divisions, one on each edge, each of which is numbered to read both ways. See figure D, page 121.

1584. Set of 4 Boxwood Scales, 12 in.

divided: 10, 20, 30, 40, 50, 60, 80, 100 parts to the inch-set

Each Scale has only one division, the same on both edges, and is numbered to read both ways on each edge.

1592. Set of 6 Boxwood Scales, 12 in.

divided: 10, 20, 30, 40, 50, 60 parts to the inch . . .

1593. Set of 8 Boxwood Scales, 12 in.

divided: 10, 20, 30, 40, 50, 60, 80, 100 parts to the inch "

METRIC SCALES.

1598. Set of 6 Boxwood Scales, 30 cm.

divided: metric measure .01, .02, .03, .05, .025, .0125

1599. Set of 6 Boxwood Scales, 50 cm.


divided: metric measure .01, .02, .08, .05, .025, .0125

Sets of Scales with other divisions made to order, see page 120.



TRIANGULAR PARAGON SCALES.

MACHINE DIVIDED. U. S. ST'D.



Improved shape

1655 P. 1665 P.

50

Usual shape.

The Paragon Scales have the improved shape, shown in above cut, which prevents the divisions wearing off by friction and insures better contact with the drawing and a better angle of vision. The bevels bearing the divisions are lined with a material resembling ivory, like the Flat Paragon Scales.

Each Scale Stamped Paragon.

Madadadada	- 1	7	. 1	7	נייןייין ויין	בייויין ייניין ייניין ייניין ייניין ייניין	
Au 1 , 1 , 1	7 / 7 / 2	/7/	7/7	14/4/	7/7/	- / + Libbilatt	2

No. 1621 P.

	T	rian	gular	Pa	rage	on	Sc	ale	s,	Arc	hit	ecť	8,							
1620 P.	6	in.,	div.	3,	3 18,	1,	1,	₹,	<u>₁</u> ,	₹,	1,	1 }	3	in.	to	the	foot,	16 j	in.,	each 🕏
1621 P.	12	"	"	"	"	"	"	"	"	"	"	"	"	"	"	"	"	"	"	"
1622 P.	12	"	"	븅,	1 ,	<u>3</u> ,	<u>↓</u> ,	₹,	1,	1 <u>}</u> ,	2,	3,	4	"	"	"	"	"	"	"
1623 P.	18	"	"	"	"	"	"	"	"	"	"	"	"	"	"	"	"	"	"	"
1624 P.	24	. "	"	"	"	"	"	"	"	"	"	"	"	"	"	"	"	"	"	66

No. 1631 P.

Triangular Paragon Chain Scales, Engineer's,

										-		•						
1630 P.	6	in.,	div.	10,	20,	30,	40,	50,	60	parts	to	the	inch				each 🎗	ţ
1631 P.	12	"	"	66	"	"	"	"	"	"	"	"	"				"	
1632 P.	18	"	"	"	"	"	"	"	"	"	"	"	"				"	
1633 P.	24	"	"	"	"	"	"	"	"	"	"	"	"				"	
1634 P.	12	"	66.	20,	30,	40,	50,	60,	80	"	"	"	44				"	
1635 P.	Tr	iang	ular	Para	gon	Cha	in 8	cale	,									
		12	n. di	v. 1	00,	200,	300	, 40	10, 8	500, 60	00	part	s to tl	he	fo	ot	; "	
1637 N.P	12 in. div. 100, 200, 300, 400, 500, 600 parts to the foot " 1637 N.P. Triangular Paragon Scale, Mechanical Engineer's 18 in. div. 1×2, 1½×3, 4½×9, 6×18, 12×24, full size in 10ths. "																	
The scales 18 and 24 in. to the foot represent enlargement or magnification, while those from 1½ to 9 in. to the foot represent reduction.																		
	Metric Triangular Paragon Scale,																	
1645 P.	20	cm.	div.	.01	٠. ا)2	.03	.05	.()25 .	012	B5 .					each	\$

Digitized by GOOGIC



TRIANGULAR BOXWOOD SCALES WITH WHITE EDGES.

MACHINE DIVIDED U. S. ST'D.

No. 1621W.

Triangular Boxwood Scales, white edges, Architect's,

1620 W.	6	in.,	di▼.	8 3 3 ,	16	g,	1,	흏,	₫,	₹,	1,	11,	8	in.	to	the	foot,	16	in.,	each 🏶
1621 W.	12	"	"	"	"	"	"	"	"	"	"	"	"	"	"	"	"	"	"	"
1622 W.	12	"	"	ļ.] .	å.	ł.	3 .	1.	11.	2.	3.	4	"	"	"	"	"	"	"

No. 1631W.

SHEATHS FOR TRIANGULAR SCALES.

In ordering, please state whether for Paragon, White Edge or Plain Boxwood Scale.

1619 A.	Sheaths	for 6 in.	scale	•	•	•	•	•			•										each 🏶
1619 B.	do.	12 "	"		•																"
1619 C.	do.	18 "	"																		"
1619 D.	do.	24 "	"	•																	"
	These	e sheaths	are o	f s	to	ut	c	ar	db	оа	rd	l, 1	in	ed	w	rit	h	ve	lv	et	

Triangular scales of any style, with any divisions, also in foreign measures made to order. See page 120.



TRIANGULAR BOXWOOD SCALES.

MACHINE DIVIDED U. S. STD.

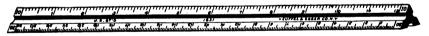
No. 1621.

Triangular Boxwood Scales, Architect's,

1620.	6 ir	. div	3,	3 16,	1 ,	1 ,	흏,	<u>↓</u> ,	₹,	1,	11,	3	in.	to	the	foot,	1,6	in.,	each \$
1621.	12 "	"	"	"	"	"	"	"	"	"	"	"	"	"	".	"	"	"	"
1621 M	.12 "	"	ġ,	┧,	3 ,	<u>1</u> ,	3 ,	1,	, 1	<u>}</u> ,						ot, e inch	, <u>†</u>	in.	•
1622.	12 "	"	1 ,	1 ,	3 ,	<u>1</u> ,	ŧ,	1,	11	, 2,	8,	4	"	"	"	"	"	"	*
1623.	18 "		"	u	"	"	"	"	"	"	"	"	"	"	"	"	"	"	æ

TRIANGULAR CHAIN SCALES, (Boxwood.)

MACHINE DIVIDED U. S. ST'D.



No. 1681.

Triangular Boxwood Chain Scales, Engineer's,

Triangular Scales of any style with any divisions, also in foreign measures, made to order. See page 120.

For Sheaths for Scales, see page 133.

For Flat Boxwood Scales, see pages 127 etc.



TRIANGULAR BOXWOOD SCALES.

MACHINE DIVIDED U. S. ST'D.

1638.	Triangular Boxwood Combination Scale, 12 in.(copyrighted
	by Prof. L. F. Rondinella), 1 face (flat) div.: $\frac{1}{8}$, $\frac{1}{4}$, $\frac{1}{2}$
	and full size (proportional inches), 1 face (grooved) $\frac{1}{8}$,
$\frac{3}{16}$, $\frac{1}{4}$, $\frac{3}{8}$ inches to the foot, 1 face (grooved) $10x50$	$\frac{8}{16}$, $\frac{1}{4}$, $\frac{8}{8}$ inches to the foot, 1 face (grooved) 10x50 parts
	to the inch each \$

1637 N. Triangular Boxwood Scale, Mechanical Engineer's 18 in. div. 1×2 , 11×3 , 41×9 , 6×18 , 12×24 , full size in 10ths. "

The scales 18 and 24 in. to the foot represent enlargement or magnification, while those from 11/4 to 9 in. to the foot represent reduction.

METRIC TRIANGULAR SCALES. (Boxwood.)



each 1645. Triangular Boxwood Scale, 20 cm., div. .01 .02 .03 .05 .025 .0125

1655. do.

1665. do.

Triangular Scales of any style with any divisions, also in foreign measures, made to order. See page 120.

For Nos. 1675 etc., see page 186.

PATENT SCALE GUARDS.





No. N1691.

N1691. Patent Guards for Triangular Scales, nickel silver . . . each \$

For Sheaths for Scales, see page 133.

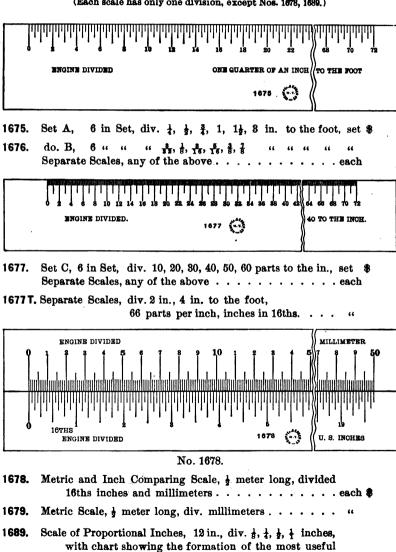


PAPER SCALES.

PRINTED ON BRISTOL BOARD FROM ENGINE DIVIDED PLATES.

19 × 1% inches.

(Each scale has only one division, except Nos. 1678, 1689.)



alphabets used for lettering purposes.



MAP MEASURES.

(CHARTOMETERS.)




No. 1692.







1694 A.



1695.

- 1694 B. Map Measure, like No. 1694 A, but 1½ in. diam. "
- 1695. Map Measure, watch pattern, nickelplated, 13 in. diam., three numbered dials, registers 100 feet in feet, inches and eighths inches, with device for setting back to zero; with directions......

To measure a line, the instrument is set to zero, and the wheel is run over the map, (the instrument being held perpendicularly) following closely the line or distance to be measured. The index hands on the dial will then indicate the length of the line in feet, inches and eighths inches.



EXTENSION MEASURES.

Door and window frames, heights of ceilings, etc., can be measured readily and accurately with these useful rules. They can be quickly extended within a window or other opening to the exact distance between any two points, and can be CLAMPED so that they will maintain the length to which they have been extended. The extension rule can be used between points not accessible for measuring with a tape.

արողու	2 3 3 (MS 119 200 11111111111111111111111111111111111	m Z			1699.	41	lıtı	40 111	28	27 Kac 926
1699 A.	Extension Measure,	2	feet,	2	fold	extending	to	4	feet,	each \$
1699 B.	do.	3	"	2	"	"	"	6	"	"
1699 C.	do.	4	44	2	44	. "	"	8	"	"
1699 D.	do.	5	"	2	"	44	"	10	"	"

Extension Measures No. 1699 A to D are of hardwood with brass trimmings. Readings are taken opposite the end of the first section for all measurements beyond the first section. They are graduated in feet, inches and eighths of inches, and are provided with a clamping device.

SHRINKAGE RULES.

ENGINE DIVIDED.



These Shrinkage Rules are of hardwood, brass tipped, both sides divided, about 11/4 in. wide by 1/4 in. thick and divided into eights, tenths, twelfths and sixteenths inches. They are superior to all others in quality, accuracy and finish.

1700.	Shrinkage Rule,	24 ₁₀	=	24 in.	(1 foot	=	12.1 in.)	each	
1701.	do.	$24\frac{1}{4}$	=	24 "	(1 "	=	12 ½ in)	"	
1701] .	do.	$24\frac{3}{8}$	=	24 "	(1 "	=	$12\frac{3}{16}$ in.)	"	
1702.	do.	$24\frac{1}{2}$	=	24 "	(1 "	=	12 ½ in.)	"	
1702½.	do.	24§	=	24 "	(1 "	==	$12\frac{5}{16}$ in.)	"	
1704.	do.	$25\frac{1}{2}$	=	24 "	(1 "	=	12 🚦 in.)	"	
1705.	do.	26	=	24 "	(1 "	=	13 in.)	"	

1701 for Cast iron. 1701 Brass and Aluminum. 1702 Steel. 1702 Zinc and Lead.

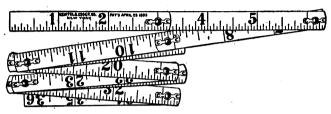
For Nos. 1720 etc., see page 142.

Rules for any other shrinkage made to order. Prices on application.



K & E FOLDING STEEL POCKET RULES.

SPRING JOINTS.



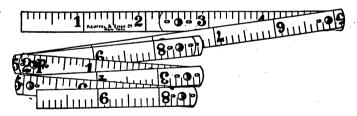
No. 1727.

These Rules are made of carefully tempered spring steel, % in. wide and graduated on both sides. They fold up smaller than any other rule; the 12-fold three-foot rule is only % in. thick X 3% in. long when folded.

The divisions are sharp and accurate and the numbering is very distinct. It runs in opposite directions on the two sides. The aligning springs at the joints hold the rule in a rigid straight line when it is opened, without in any way interfering with folding it.

Divided $\frac{1}{16} \times \frac{1}{16}$ In.

1725. K & E Steel Pocket Rule, 1 foot, 4 fold, div. $\frac{1}{16} \times \frac{1}{16}$ in., each \$ 1726. " " 2 " 8 " " do. " " 1727. " " " 3 " 12 " " do. " "



No. 1727 D. (100ths-foot side.)

Divided: $\frac{1}{16}$ in. $\times \frac{1}{100}$ ft.

1725 D. K & E Steel Pocket Rule 1 foot, 4 fold, $\frac{1}{16}$ in. $\times \frac{1}{10}$ ft. each \$ 1726 D. " 2 "8 do. do. " "

1727 D. " 3 "12 "do. do. " "

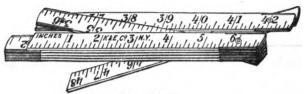
As the rules 1725 D to 1727 D have one side divided to 10ths and 100ths of a foot, they are useful to the Civil Engineer inconnection with measuring with tapes or band chains. The numbering on these rules begins at

Divided: $\frac{1}{16}$ in. \times mm.



K&E FOLDING POCKET RULES.

SPRING JOINTS, HARDWOOD, YELLOW FINISH; % in. WIDE.



No. 1780-4.

1730-2.	K & E Pock	et Rule	, 2	feet	, 4:	fold,	$\operatorname{div} \cdot \frac{1}{1}$	$\times \frac{1}{16}$	in.,	metal	tips (doz.\$
1730-3.		do.										
1730-4.	do.	do.	4	"	8	"	"	do.	"	"	u	*
1730-5.	do.	do.	5	u	10	"	"	do.	"	u	46	44
1730-6.	do.	do.	6	"	12	"	"	άo.	"	"	"	•
1730-8.	do.	do.	8	"	16	"	"	do.	u	"	u ·	66.
1730-5F.	K & E Pock	et Rule,										
			5	feet	, 10	fold	, di v.	8×16	in.,			
	do.											"
1730-4D.	K & E Pock	et Rule,	4	feet,	8 f c	ld,di	iv. <u>1</u> 6ir	ı.×10	fţ.,		"	"
1700 00								_				
1 /3U-6D.	do.	do.	6	"	12	"	"	d o.	"	"	"	".

Nos. 1730-2 to 1732-4 M are provided with ingenious spring joints, which hold the rule in a straight line when open, so that vertical or horizontal distances may be easily measured. The ends are provided with metal tips, to protect them against wear.

SPRING JOINTS, HARDWOOD, YELLOW FINISH; 3/8 IN. WIDE.



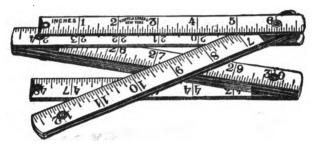
1736-3. K & E Pocket Rule, 3 feet, 9 fold, div. 16 × 16 in, metal tips, each \$

No. 1738-3 is made like numbers 1730-2, etc., but is in 4-inch joints and only % in wide. The 3 foot rule, when closed, measures only %x?xz inches. This miniature rule is therefore very convenient for the pocket. It is just as accurate as the larger rules.



K&E FOLDING POCKET RULES.

SPRING JOINTS, HARDWOOD, WHITE FINISH; 5/8 IN. WIDE.



No. 1740-4.

1740-2 to 1742-4-M. K & E Folding Pocket Rules have a white finish on which the black graduations and figures are much more distinct and legible than on the yellow rules.

1740-2.	White	Pocket	Rule	2 ft	., 4	fold,	di v .	1 16×1 16	in., 1	metal	tips,	each	*
1740-3.	do.	do.	do.	3 "	6	"	"	do.	,,		"	"	
1740-4.	do.	do.	do.	4 "	8	"	"	do.	,,	"	"	"	
1740-5.	do.	do.	do	5 "	10	"	"	do.	"	"	"	"	
1740-6.	do.	do.	do.	6 "	12	"	"	do.	"	"	"	"	
1740-8.	d o.	do.	do.	8 "	16	"	"	do.	"	"	"	"	
1740-4-D.	do.	do.	do.	4 "	8	"	" 1	in.>	100	ft.	"	"	
1740-6-D.	d o.	do.	do.	6 "	12	"	" d	lo.	do.	"	46	ĸ	
1742-4-M.	do.	do. r	netric,	4 "	8	"	" 1	in. >	(mm	. "	u	4	



K & E FOLDING RULES.

NARROW.



No. 1746-3.

1746-3. Ivorine Pocket Rule, 3 ft., 9 fold, div. $\frac{1}{16} \times \frac{1}{16}$ in., metal tips, each \$

SCALE RULES.

No 1720.



- 1720. Ivory Joint Rule, 2 feet, 4 fold nickel silver mounted, 24 in. to \(\frac{1}{3}\), first 6 in. to \(\frac{1}{16}\), 12 in. to \(\frac{1}{10}\), 12 in. to \(\frac{1}{10}\), and the inside edges are beveled and have Scales of \(\frac{1}{16}\), \(\frac{1}{3}
- 1721. Boxwood Joint Rule, 2 feet, 4 fold, nickel silver mounted, 24 in. to \(\frac{1}{8}\), first 5 into \(\frac{1}{18}\), 12 in. to \(\frac{1}{10}\), edge divided: foot to \(\frac{1}{10}\). The inside edges are beveled and have Scales of \(\frac{1}{18}\), \(\frac{1}{3}\), \(\f
- 1722. Boxwood Joint Rule, 2 feet 4 fold, Brass mounted, 24 in., graduated to \(\frac{1}{8}\), 12 in. to \(\frac{1}{18}\), 12 in. to \(\frac{1}{16}\), \(\frac{1}{8}\), \(\frac{1



ROLLING PARALLEL RULES.

FINEST QUALITY.

Our Metal Rolling Parallel Rules are constructed to insure the greatest possible accuracy of motion and are also much heavier than those generally offered. The metal guard over the axle is so shaped that it forms a convenient handle.



No. 1751.


NICKEL SILVER.

1751.	Parallel Rule,	12	in.,	weight	about	32	oz.;	in	plain	Box	•	each	8
1753.	do.	18	"	"	46.	54	"	46	"	"		66	
1754.	do.	24	"	"	"	72	44	"	"	"		"	
1754 H	. do.	24	"	**	"	10	lb.	"	"	"		"	

Parallel Rule No. 1754H is extra heavy (about ¾ in. thick) and is recommended as the most reliable parallel rule for the most accurate work.

BRASS.

1756.	Parallel Rule,	12	in.,	weigl	ht :	about	32	oz.;	in	plain	Box	•	each	\$
1758.	do.	18	"	"		"	54	"	"	"	"		"	
1759.	do.	24	"	"		"	72	"	"	"	"		66	
	Mahogany B	oxe	s for	Nos.	17	51 to 1	1759)	1	3 1	l 8 .	24	in.	
						eac	h (B						



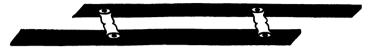
MAPLE, XYLONITE LINED.

(Transparent Edges.)											
1882.	Xylonite Line	l Rolling	Parallel	Rule, N	Nickelplate	l Mountings,	12in. \$				
1884.	do.	do.	do.	do.	"	. "	18 "				

These Parallel Rules are substantially made and very accurate. The metal guard over the axle materially adds to their weight. The blade is of maple with beveled transparent Xylonite edges.



FOLDING PARALLEL RULES.



No. 1782.

Folding Parallel Rules, Ebonized Hardwood, Nickelplated Brass Bars, $\frac{1780}{6} \qquad \frac{1782}{12} \qquad \frac{1783}{15} \qquad \frac{1784}{18} \qquad \frac{1785}{24 \text{ in.}}$ each

SIGSBEE'S PATENT PARALLEL RULES. U. S. Navy Pattern.



No. 1796.

1796.	Sigsbee's	Patent 1	Parallel l	Rules, I	Ebony,	15 in.,	•		•	•	•	•	each s	\$
1797.	"	"	"	"	"	18 "		•					"	
1798.	"	. "	"	"	"	24 "							44	

These Parallel Rules have nickelplated brass mountings and the bars are pivoted, so that the rule can be laid over, (stepping) to cover any distance.

EBONY.

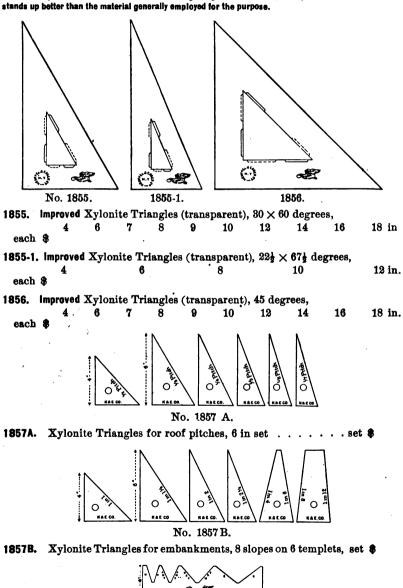
On account of the extreme scarcity of real Ebony, the trades using this material have been forced to substitute stained wood of various kinds, while they have retained the designation Ebony.


We have followed this custom in describing our goods, although we furnish BLACK BOXWOOD where we designate Ebony. We have adopted black BOXWOOD because it is even superior to Ebony in hardness, smoothness and color.



(TRANSPARENT) TRIANGLES.

The Xylonite which we use in manufacturing our goods, is made specially for such tools, and

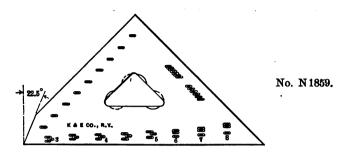




1858. Xylonite Lettering Templets, 8 in set



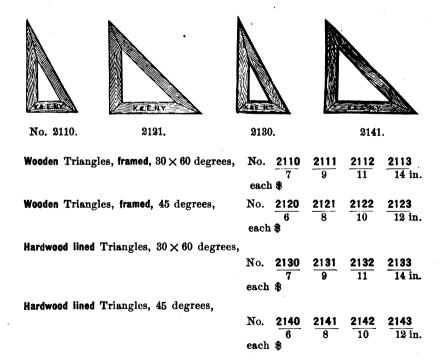
LETTERING TRIANGLE.



N1859. Xylonite Lettering Triangle, 6 in. each \$

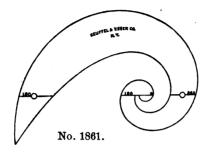
Xylonite Lettering Triangle, No. N 1859 has the form of a 6 inch, 45 degree triangle, with one 45 degree corner cut off to form an angle of 67% degrees. It has a number of oblong, beveled slots, permitting the insertion of a chisel-pointed pencil for the purpose of drawing horizontal guide lines to facilitate lettering. Directions furnished with each Lettering Triangle.

WOODEN TRIANGLES.





LOGARITHMIC SPIRAL CURVE. (Transparent.)

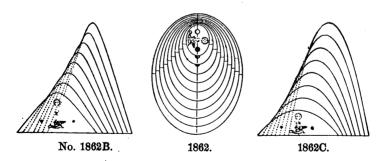


1861. Logarithmic Spiral Curve, Xylonite, 8 in., with Directions.

This curve is constructed on mathematical principles and contains every curve within the limit of its size. It is a tool of large scope and useful also for various calculations. Full Directions are furnished with it.

Book 117. The Logarithmic Spiral Curve. By Wm. Cox. This pamphlet (10 pages) explains the origin of logarithms, describes the method of constructing this curve and illustrates its use by means of several practical examples.

ELLIPSES, HYPERBOLAS, PARABOLAS.



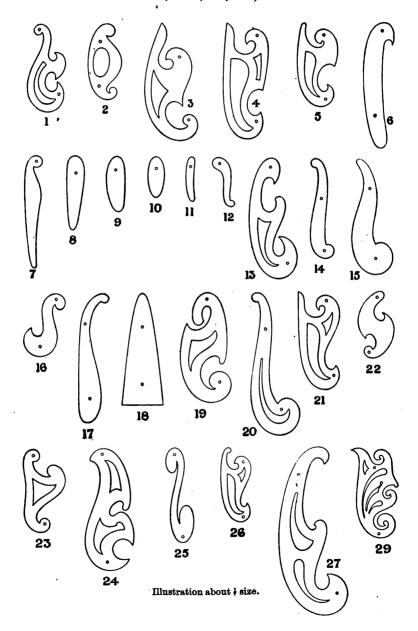
XYLONITE (Transparent)

1862. Xylonite Ellipses, set of 10, major axis, 1\frac{1}{2} to 6 in. (by \frac{1}{3} in.) set \$\frac{1}{3}\$ 1862A: do. do. 6. .. 2 .. 41 .. The ratio of the axes of ellipses is 3:4. Both axes are marked. 1862B. Xylonite Hyperbolas, set of 8, height 2 to $5\frac{1}{2}$ in. (by $\frac{1}{2}$ in.) 1862C. do. Parabolas 11 11 54 11 1862D. do. 31 " 14 " do. " 11 "



IRREGULAR (FRENCH) CURVES.

Xylonite (transparent).





IRREGULAR CURVES.

1860. Xylonite (Transparent) Irregular Curves.

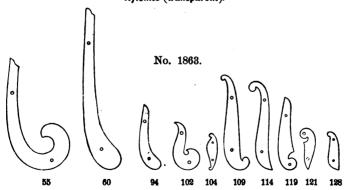
Pattern No.	Pattern No.	Pattern No.
1 each 🕏	11 each \$	21 each \$
2	12	22
8	13	23
4	14	24
5 "	15	25
6	16 "	26
7	17 "	27
8	18 "	29 "
9	19	
10	20 "	

In ordering, please state catalogue and pattern number.

CURVES FOR MECHANICAL ENGINEERS,

IN SETS


Xylonite (transparent).



1863. Set of 10 Xylonite Curves (transparent), for Mechanical Engineers, containing: Nos. 55, 60, 94, 102, 104, 109, 114, 119, 121, 128 of No. 1864, (page 151); in wooden box, set . . .



SHIP CURVES (Copenhagen). Xylonite (transparent)



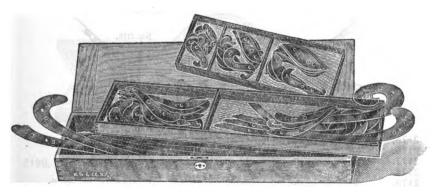


COPENHAGEN SHIP CURVES

No. 1864. Xylonite (transparent)


Pattern	Pattern	Pattern	Pattern
No.	No.	No.	No.
31 each \$	62 each \$	92 each 🛊	122 . · . each \$
32 "	63 "	93 "	128 "
83	64	94 "	124
84 "	65	95 "	125 "
85 "	66 "	96 "	126 "
86 "	67 "	97	127 "
87 "	68	98	128
38 "	69 "	99	129 "
89 "	70 "	100	130 "
40 ,,	71 "	101 "	181
41 "	72 "	102 "	182 "
42	73 "	108	133 "
48 "	74 "	104 "	134 "
44 "	75 "	105 "	135 "
45	76 "	106	136 "
46 "	77 "	107	187 "
47 "	78 "	108 "	138 "
48 "	79 "	109 "	139 "
49 "	80 "	110 "	140 "
50 "	81 "	111 "	141 "
51 "	82 "	112 "	142 "
52 "	83 "	118 "	148 "
58 "	84 "	114 "	144 · "
54 "	85 "	115 "	145 "
55 "	86 "	116 "	146 "
56 "	87 "	117 "	147
57	88 "	118 "	148 "
58 "	89	119 "	149 "
59 "	90 "	120 "	150 ".
60 "	91 "	121 "	151 "
61 "			

In ordering, please state catalogue and pattern number.





ADJUSTABLE CURVE RULES.

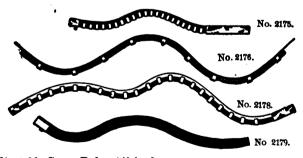


No. 2174.

2174. Flexible Curve Rule, (Patented). 12 18 24 80 in. long.

This new flexible curve rule embodies all the advantages, without any of the drawbacks, of the ordinary curve rules, which for certain classes of work are often too thick and clumsy. It will also be found preferable to splines, as the latter require heavy weights to keep them in place.

The principle underlying the construction of this rule represents a new departure for curve rules. The material is black xylonite, notched from opposite edges, thus making the rule very flexible. On one edge is a ruling strip of black xylonite, and on the other a wire for retaining the rule in any curve into which it may be bent. Each extremity ends in a tangent.



2175.	Adjustable	Curve Rule,	144 in. l	ong			each 🏶
2176.	do.	do.	80 "	"			"
2177.	do.	do.	cheaper	constructi	on, 12 in. l	ong	66
2178.	do.	do.	"	66	24 "	"	"
2179.	do.	do.	plain	7	15		31 in.
			eac	h 🕏			

These patent curve rules consist of a ruling edge of rubber (except No. 2176, which has steel ruling edge) in combination with a bar of soft lead. They will hold any curve into which they are bent.



SPLINES AND SPLINE WEIGHTS.



Section of 2185. No. 2185 with 2186 or 2186-1.

1859 B.	Black Xylonite Sp 24 each \$	lines, groov 30	ed, 36	42	48	in.
2185.	Wood Splines, great \$6	ooved,	48		60	in.

These Splines are grooved as shown in the section, to admit the finger of the weights which hold them in position.

2186. Lead Weights for Splines, with finger, about 33 pounds..each \$

2186-1. Lead do. " do. " " 8 " . . .



No. 2190.

2190. Set of Splines and Spline Weights; in strong wooden Box, cont'g:

4 Spline Weights, No. 2186,

1 each Xylonite Splines, No. 1859B, 24, 30, 36, 42, 48 in.

1 " Wood " " 2185, 36, 48, 60 " set \$



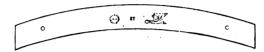
RAILROAD CURVES.

These curves are cut by special machinery and are true circular curves. They are the same on both edges, so that either edge can be used. Our curves will be found far more accurate than any others. Their edges have the same hand finish (not polish) as our other rylonite tools.

as our other xylonite tools.


They are put up in wooden boxes, with partitions (except No. 1891) to prevent warping of the curves from mutual pressure while in the box. Each compartment is plainly stamped with the value of the curves contained in it, so that the required curve is easily picked out.

XYLONITE RAILROAD CURVES.



1891. Xylonite (transparent) Railroad Curves. 17 in set, viz: 12, 15, 18, 21, 24, 27, 30, 33, 36, 39, 42, 45, 48, 51, 54, 57, 60 in. radius; in wooden box. set

1891 B. Xylonite (transparent) Railroad Curves, 50 in set, viz.: 1½, 2, 2½, 3, 3½ 4, 4½, 5, 5½, 6, 6½, 7, 7½, 8, 8½, 9, 9½, 10, 10½, 11, 11½, 12, 14, 16, 18, 20, 22, 24, 26, 28, 30, 32, 34, 36, 38, 40, 45, 50, 55, 60, 65, 70, 75, 80, 85, 90, 95, 100, 110, 120 in. radius; in wooden box with partitions.



No. 1891 C. (Box with partitions)



1891 C. Xylonite (transparent) Railroad Curves, with Tangent, 55 in set, viz.: 3, 3\frac{1}{2}, 4, 4\frac{1}{2}, 5, 6, 7, 8, 9, 10, 11, 12, 13, 14, 15, 16, 17, 18, 19, 20, 21 22, 23, 24, 25, 26, 27, 28, 30, 32, 34, 35, 36, 38, 40, 45, 50, 55, 60, 65, 70, 75, 80, 90, 100, 110 120, 130, 140, 150, 160, 170, 180, 190, 200 in radius; in wooden box with partitions. set \$





1891 D. Xylonite (transparent) Railroad Curves, with Tangent. marked in degrees and inches, to scale 100 feet = 1 inch, 41 in set, viz.:

```
0^{\circ}.30' = 114.59 \text{ in}.
                          3^{\circ}.30' = 16.37 \text{ in.}
                                                                             8^{\circ}.30' = 6.75 \text{ in.}
                                                            = 9.55 \text{ in.}
                                                    6°.15′ = 9.17 "
                          3°.45′ = 15.28 "
                                                                             8^{\circ}.45' = 6.55 \text{ } ...
        = 57.30 "
                                                    6°.30′ = 8.82 "
1°.15' = 45.84 "
                          40
                                 = 14.33 "
                                                                             90
                                                                                     = 6.37 "
1°.30' = 38.20 "
                          4^{\circ}.15' = 13.48 "
                                                    6^{\circ}.45' = 8.49 "
                                                                             9^{\circ}.15' =
                                                                                        6.20 "
                          4°.30′ = 12.73 "
                                                    70.
1°.45′ = 32.74 "
                                                            = 8.19 "
                                                                             9^{\circ}.30' =
                                                                                        6.04 "
                                                    7°.15′ =
                          4°.45' = 12.07 "
                                                                             9^{\circ}.45' =
        = 28.65 "
                                                               7.91 "
                                                                                        5.88 "
                         5°
2°.15′ = 25.47 "
                                                    7°.30′ = 7.64 "
                                                                            10°
                                 = 11.46 "
                                                                                        5.74 "
                                                    7°.45′ =
                                                                            10°.30'
2°.30′ = 22.92 "
                          5°.15′ = 10.92 "
                                                               7.40 "
                                                                                        5.46 "
                                                    8°
                                                                            110
                          5^{\circ}.30' = 10.42 "
2°.45′ = 20.84 "
                                                            = 7.17 "
                                                                                        5.22 "
80
                                                    8^{\circ}.15' = 6.95 "
                          5^{\circ}.45' =
                                      9.97 "
                                                                           11^{\circ}.30' = 4.99 "
        = 19.10 "
3^{\circ}.15' = 17.63 "
                         in wooden box with partitions.
```

1891 E. Xylonite Railroad Curves, with Tangent, marked in degrees and inches, to scale 100 feet = 1 inch, 55 in set, viz.:

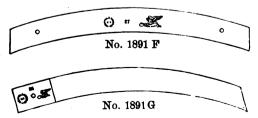
```
11^{\circ}.30' = 4.99 \text{ in.}
0^{\circ}.15' = 229.18 \text{ in.}
                           3^{\circ}.45' = 15.28 \text{ in.}
                                                       7^{\circ}.15' = 7.91 \text{ in.}
                                                      7°.30′ = 7.64 "
7°.45′ = 7.40 "
                          4°
0°.30′ =114.59 "
0°.45′ = 76.39 "
                                                                               12°.
                                   = 14.33 "
                                                                                        = 4.78 "
                          4^{\circ}.15' = 13.48 \text{ }

4^{\circ}.80' = 12.73 \text{ }
                                                                               12°.30′
                                                                                       ' = 4.59 ··
                                                      ġ°
                                                                               13°
        = 57.80 "
                                                               = 7.17 "
                                                                                        = 4.42 "
                                                                               13°.80'
1^{\circ}.15' = 45.84 "
                           4^{\circ}.45' = 12\ 07 "
                                                      8^{\circ}.15' = 6.95 "
                                                                                        = 4.25 "
                          5°
                                                                               14°
1°.30′ = 38.20 "
                                                      8°.30′ = 6 75 "
                                      11.46 "
                                                                                        = 4.10 "
1°.45′ = 32.74 "
                                                                               14°.80'
                          5^{\circ}.15' = 10.92 "
                                                      8^{\circ}.45' = 6.55 "
                                                                                        ≔ 8.96 "
                                                                               15°
                          5^{\circ}.30' =
                                                      ٩°
        = 28.65 "
                                      10.42 "
                                                               = 6.87 "
                                                                                        = 3.83
                          5^{\circ}.45' =
                                                                               16°
2°.15' = 25.47 "
                                                      9°.15′ = 6.20 "
                                        9.97 "
                                                                                        = 8.59 "
                          в°
                                                                               17°
2°.30' = 22 92 "
                                                      9^{\circ}.30' = 6.04 "
                                       9.55 "
                                                                                        = 8 38 "
                                                      9°.45′ = 5.88 "
                          6^{\circ}.15' =
                                                                               18°
2°.45′ = 20.84 "
                                       9.17 "
                                                                                        = 8.20  "
                                                     10°.
                                                                               19°
       = 19.10 "
                          6°.80'
                                       8.82 "
                                                                                        = 8.08 "
                                                               = 5.74 "
                          6°.45′
3°.15′ = 17.63 "
                                                     10°.30′
                                       8.49 "
                                                              = 5.46 "
                                                                               20°
                                                                                        = 2.88 "
                                                     11°
3°.30' = 16.37 "
                                       8.19 "
                                                               = 5.22 "
```

in wooden box with partitions. (see cut, page 154) set \$

These Xylonite Railroad Curves are made to correct radii, to a scale of 1 inch - 100 feet, both edges having the same radius. Formula: radius - ½ chord + sin. ½ angle - 50 + sin. ½ angle. The short tangents are very useful, as they enable the beginning of the curve to be correctly located on the drawing by means of the radial line separating the tangent from the curve. These curves can also be used for the formula ½ arc ÷ sin ½ angle, the difference being negligible.

SEPARATE RAILROAD CURVES.

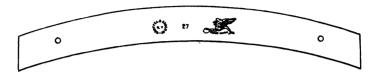


Railroad Curves, as described above, cut to order to any desired scale or radius.

1891 F. Separate (transparent) Xylonite Railroad Curves.... each \$
1891 G. do. do. do. with 3 in. Tangent "

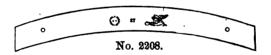


WOODEN RAILROAD CURVES.



- 2200. Wooden Railroad Curves, 10 in set, viz.: 12, 24, 36, 48, 60, 72, 84, 96, 108, 120 in. radius; in wooden Box.... set \$
- 2202. Wooden Railroad Curves, 17 in set, viz.: 12, 15, 18, 21, 24, 27, 30, 33, 36, 89, 42, 45, 48, 51, 54, 57, 60 in. radius; in wooden Box
- 2204. Wooden Railroad Curves, 44 in set, viz.: 3, 3\frac{1}{2}, 4, 4\frac{1}{2}, 5, 5\frac{1}{2}, 6, 6\frac{1}{2}, 7, 7\frac{1}{2}, 8, 8\frac{1}{2}, 9, 9\frac{1}{2}, 10, 12, 14, 16, 18, 20, 22, 24, 27, 30, 33, 36, 39, 42, 48, 54, 60, 66, 72, 78, 84, 90, 100, 110, 120, 130, 140, 160, 180, 200 in. radius; in wooden Box "

SEPARATE RAILROAD CURVES.



Railroad Curves, as described above, cut to order to any desired radius.

2208. Separate Wooden Railroad Curves each \$

CARDBOARD RAILROAD CURVES.

- 2210. Cardboard Railroad Curves, 30 in set, viz. . 1\frac{1}{2}, 2, 2\frac{1}{2}, 3, 3\frac{1}{2},
 4, 4\frac{1}{2}, 5, 5\frac{1}{2}, 6, 7, 8, 9, 10, 11, 12, 14, 16, 18, 20, 22, 24,
 26, 28, 30, 35, 40, 45, 50, 60 in. radius; in wooden Box . set \$



STRAIGHTEDGES.



No. 1886.

1886. Xylonite Lined Straightedges, Maple, square edges,

18 24 30

36

60 in. 54

each \$

KENDEL & COMP CO. N.Y.

No. 2250.

2250. Hardwood Straightedges, thick, one edge beveled,

12 each \$

15 18 24

42

REMOTEL & FROM CO. N

No. 2260.

2260. Hardwood lined Straightedges, thin, square edges,

60

each

each \$

72 120 in. 84 96

No. 2270.

2270. Mahogany Straightedges, Ebony lined, thin, square edges, 86


24 30

54

42 48

For Metal Straightedges, see page 163.

BARS FOR BEAM COMPASSES.



No. 2280. 7 in. thick.

1/2 in. thick.

2280. Hardwood Bars for Beam Compasses No. 509.

24

30

30

36

42

60 in.

each \$

2282. Hardwood Bars for Beam Compasses Nos. 510 and 772,

24

36 42


each \$

in ordering these bars, please state catalogue number of beam compasses.



WOODEN T SQUARES.

K. & E. CO. PATTERN.



We call attention to the K. & E. Co. pattern of double-head (shifting) I Squares. These I Squares have two swivels, of which the smaller serves as pivot on which the head shifts, while the larger, placed near the end of the blade for better leverage, and passing through an arched recess in the upper head, clamps the shifting head rigidly. The two heads of these I Squares are separated to the extent of the thickness of the blade, and either head is made to lie flush with the drawing board so that a triangle can be applied up to the edge of the board by passing it between the two heads of the I Square. A glance at the illustration will show the great superiority of these I Squares over all others.



No. 2300.

2300. Wooden Blade and fixed Head.


15 18 21 24 30 36 42 48 54 60 72 in.



WOODEN T SQUARES.



2330. Maple Blade, Black Walnut fixed Head, 24 30 36 42 n.




2360. Hardwood lined Blade, Black Walnut fixed Head,
24 30 36 42 48 54 60

24 30 36 42 48 54 60 72 in.

2370. Hardwood lined Blade, Black Walnut shifting double Head, K. & E. Co. pattern, with two fine, brass milled-head swivels,

24 80 86 42 48 54 60 72 in.




2400. Mahogany Head and Blade, Ebony lined, beveled edge, fixed Head.


The blade of No. 2400 is tapered and very wide at the base, to prevent spring at the further (free) end. The drawing edge is in line with the middle of the head.

36 42 48 54 in.

each &



WOODEN T SQUARES.



2410. Mahogany Head and Blade, Ebony lined, fixed Head,

24 80 86 42

each \$

2420. Mahogany Head and Blade, Ebony lined, shifting double Head, K. & E. Co. pattern, with two fine brass milled-head swivels,


80 86 42 4

48 54 in.

in.

each \$

See Note about Ebony, page 144.



1887. Xylonite Lined T Squares, Maple blade, ebonized fixed head,

15 18 24 30 36 42 48 54 60 72 in.

each \$

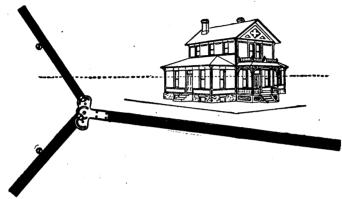
1888. Xylonite Lined T Squares, Maple blade, ebonized shifting head K. & E. Co. pattern, with 2 fine brass swivels. The 15 and 18-in. squares have one swivel.

15 18 24 30 36 42 48 54 60 72 in.



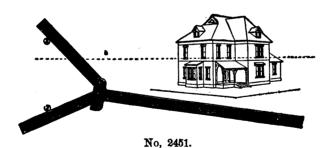
CENTROLINEADS

FOR PERSPECTIVE DRAWING



No. N 2450.

N2450. Centrolinead, hardwood, ebonized, brass mountings, Blade
42 in., both edges beveled, Arms 15 in., with two Studs . each
N2450 is old No. 2450-2.



2451. Centrolinead, hardwood, brass swivels, with two Studs,

Blade 24 in., Arms 10 in. each \$

2453.

do.

do.

do. "

36 "

12 "

Centrolineads are used when the vanishing point of a perspective drawing is beyond the drawing board. To use the instrument from the right-hand side one of the blades can be shifted to the socket in the other end of the cross head.

Directions furnished with Centrolineads.



METAL TRIANGLES.

STEEL, NICKELPLATED.



No. 2002.



No. 2003.

2002. Steel Triangles, nickelplated, open center, 30×60 degrees, $8 10\frac{1}{2} 15$ in.

each \$

2003. Steel Triangles, nickelplated, open center, 45 degrees,

10

12 in.

each \$

NICKEL SILVER.



No. 2007.



No. 2008.

2007. Nickel Silver Triangles, open center, 30 × 60 degrees,

10 12

14 in.

2008. Nickel Silver Triangles, open center, 45 degrees,

each \$

10

12 in.

each \$

Nos. 2007 and 2008 have ivory buttons near the corners, to prevent soiling of the drawing. These buttons are thin and tiat, to leave no impression on the paper.



METAL STRAIGHTEDGES.



No. 2018.

2018. Steel Straightedges, flexible, enameled, one side white, other side black.

18	24	30	36	60	72	in.	long.
1 <u>1</u>	$1\frac{1}{2}$	$1\frac{1}{2}$	1 ½	2	2	in.	wide.

each \$

The Flexible Steel Straightedges are of well-tempered spring steel 0.02 in. thick, and are coated with a flexible permanent enamel. They can be coiled up without injury, for carrying in hand baggage. (The 48-in. straightedge weighs but 10 oz.).

77	No. 2020.
	No. 2022.
1	

No. 2030.

2020. Steel Straightedges, nickelplated, with square edges,

15	18	24	30	36	42	48	60	72 in. long
1 1	11	1 1 1	13	2	$2\frac{1}{4}$	$2\frac{1}{2}$	$2\frac{3}{4}$	3 " wide
¥0 ·	20 20	18	18	18	18	11	19	10 " thick

2022. Steel Straightedges, nickelplated, extra heavy, with square edges,

36	42	48	60	72	84	96 in. long
2	$2\frac{1}{4}$	$2\frac{1}{2}$	$2\frac{8}{4}$.3	$3\frac{1}{4}$	3½ " wide
18	9 64	82	$\frac{11}{64}$	18	$\frac{1}{6}\frac{3}{4}$	37 " thick

each 🏶

2030. Steel Straightedges, nickelplated, one edge beveled,

15	18	24	30	36	42	48	54	60	72 in.	long
11	11/4	1 1	1 3	2	$2\frac{1}{4}$	$2\frac{1}{2}$	25	$2\frac{3}{4}$	3 "	wide
14	14	13	18	18	10	10	874	8	<u>5</u> "	thick

each \$

each &

2035. Nickel Silver Straightedges, one edge beveled,


	30	36	42	in.	long
	13	2	$2\frac{1}{4}$	"	wide
	10	8	8	"	thick
each 🕏					

D. Dividing Metal Straightedges to sixteenths inches . . . per foot \$



STEEL T SQUARES.

NICKELPLATED BLADES.



2040. Protractor T Squares, Steel Blade nickelplated, with nickel silver double Protractor Head, the outside one reading to 1 minute, the inside one to 5 minutes, both with vernier.

30	36	in. long
11	$1\frac{1}{2}$	" wide
1,e	16	" thick
	11	11 11

each \$

The double protractor makes this ${\bf T}$ square especially adapted for plotting and of great advantage in mapping mine surveys.




2043. Protractor T Squares, Steel Blade nickelplated, shifting Bronze Head, with Protractor divided to half degrees, Vernier on end of blade reading to minutes.

24	30	36	42	in. long
11	11	11/2	13	" wide
18	1 16	16	14	" thick



STEEL T SQUARES.



2045. T Squares, Steel Blade, nickeiplated, fixed enameled Steel Head,


•	18	24	30	86	42 in. long
	11	11/4	11/2	11	1¾ " wide
	18	18	16	18	i thick
each					



2050. T Squares, Steel Blade, nickelplated, shifting enameled Steel Head, with nickelplated swivel,

	18	24	80	36	42 in. long
	11/4	11	11	11	1¾ " wide
each \$	18	18	18	प्रेंड	14 " thick

ENGRAVER'S T SQUARES.



No. 2060.

2060. Engraver's T Squares, Steel Blade, fixed Brass Head,


4 6 8 10 12 i



No. 2065.

2065. Engraver's T Squares, Steel Blade, shifting Brass Head, with swivel,

4 6 8 10 12 in
each \$



DRAFTING ROOM FURNITURE.

Our catalogue lists all Drafting Room Furniture in one group, thus facilitating the selection of this very important part of the office equipment of the Engineer, Architect and Draftsman.

Our assortment of Modern Drafting Room Furniture comprises the latest and most complete line and the most improved designs in Blueprinting Apparatus, Drawing Tables, Chests of Drawers, Filing Cabinets, etc., for the Drafting Room of the professional and of schools.

All these goods are of our own manufacture, and special facilities for making them have been provided in our factory. This is important, as it gives us absolute control of the quality of every component part of our products. Our workmanship is of the highest grade and we guarantee every piece of our Drafting Room Furniture to be exactly as we represent it.

The Hudson Drawing Tables No. 2599, pp. 189 to 191, are designed to meet the demand for a very substantial but inexpensive drawing table. While they are well made and compare very favorably with similar goods of other makes, they do not compare in quality and selection of material with our extra fine office furniture here listed.

It is impossible to show quality and finish of such goods by illustration and description, and the buyer who does not want to be disappointed must rely on the reputation and standing of the manufacturer.

We are so well convinced of the superior quality of our Drafting Room Furniture that we will take back, at our expense, any article which does not prove satisfactory to the buyer upon receipt.




PRINT FRAMES AND BATH TRAYS.

SUPERIOR QUALITY PRINT FRAMES OF SOLID OAK.

These print frames differ greatly from those usually offered. They are made of carefully selected, thoroughly seasoned cak, are of perfect workmanship and have brass trimmings. The springs are as heavy and as numerous as the strength of the glass will allow, to insure perfect contact. The spring catches for the bars are protected by wooden casings, as shown in the cut. The spring bars are metal-tipped at both ends to reduce wear. The frames are made to stand the exposure to the weather incidental to their use. The great advantage of solid oak frames of best quality and workmanship, over the cheaper kind, is their lesser liability to warp and shrink and thereby to break the glass.

For sizes larger than 24×30 in, only Plate Glass should be used, on account of its greater strength. It makes better prints and will be found more advantageous also for the smaller sizes.

The Pads listed with the frames are a thick elastic padded cotton fabric. (For Felt Pads, see page 169.)



Ship'g weight frames about

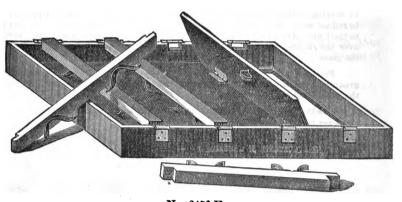
No. 2455 M.

rames							210. 1	. 200
bout		Printing Surface				Frame on	ly.	
35 To	2455 E.	20×24	in.	•			each \$	
40 D	2455 G.	24 ×30	"	•		•	"	
70 D	2455 H.	80×42	"				"	1
85 To	2455 L.	36×48	"				"	ļ
120 d	2455 M.	36×60	"				66	
140 To	2455 0.	42×60	"				"	- 1
170 D	2455 P.	42×72	"				46	J

In ordering Print Frames please state whether pad is wanted, and whether double-thick or polished plate glass, or none. See Nos. N 2458 to 2461, page 169.



PRINT FRAMES. TRADE QUALITY, HARDWOOD.



Ship'g weight frames No. 2456 H.

rames bout		Printing Surface	3		F	rame	only.
35 To	2456 E.	20×24	in.		each	\$	```
40 Tb	2456 G.	24×30	"		.44		
70 Ib	2456 H.	30×42	"		66		
85 To	2456 L.	86×48	"		"		
120 Tb	2456 M.	36×60	"		44		j
	9456 in old	No 9457					•

In ordering Print Frames please state whether pad is wanted, and whether double-thick or polished plate glass, or none. See Nos. N 2458 to 2461, page 169.

PRINT FRAMES FOR PATENT OFFICE DRAWINGS, etc.

25 To N2457 A. 11×16 in., hardwood, each \$ 30 To N2457 C. 16×21 " " "

N 2457 is old No. 2458.

In ordering Print Frames please state whether pad is wanted, and whether doublethick or polished plate glass, or none. See Nos. N 2458 to 2461, page 169.



•		POLISH	IED P	LATE	GLASS.					Ship'g
			Printing Surface.		Size.					weight about
N 2458 E.	Polished	plate glass	20×24	in.,	21 ×25	in.,	•	•	each 🏶	39 To
N 2458 G.	do.	do.	24×30	"	25 ×31	"	•		"	55 To
N 2458 H.	do.	do.	30×42	"	81 ×43	•			"	94 D
N 2458 L.	do.	do.	36×48	"	37 1 ×49 <u>1</u>	"	•			182 T D
N 2458 M.	do.	do.	36×60	"	$87\frac{1}{4} \times 61\frac{1}{4}$	- 44	•	•	44	154 To
N 2458 O.	do.	do.	42×60	"	$43\frac{1}{4} \times 61\frac{1}{4}$	44			46	176 To
N 2458 P.	do.	do.	42×72	**	431×731	,,	• ,	•	"	2009 To

Note: N 2458 E-L cut scant 1 in. N 2458 M-P cut exact.

DOUBLE THICK GLASS.

			Printing Surface		Size.						
2459 A.	\mathbf{Double}	thick glass	11×16	in.,	11 § ×16§	in.,	•	•	•	.each 🕏	10 1 b
2459 C.	do.	do.	16×21	"	$16\frac{7}{8} \times 21\frac{7}{8}$	"		•	•	. "	14 B
2459 E.	do.	do.	20×24	"	21 ×25	"			•	. "	89 To
2459 G.	do.	do.	24 ×80	"	25 ×31	"				. "	55 Tb
Note: 245	9 A-C cu	t exact.			•						

2459 E-G cut scant 1 in.


PADS FOR PRINT FRAMES.

Padded Cotton.	Feit.
11×16 in	2461 A each 💲
16×21 "	2461 C "
20×24 " 2460 E each \$	2461 E "
24×30 " 2460 G "	2461 G "
80×42 " 2460 H. "	2461 H
36×48 " 2460 L " ·	2461 L
36×60 " 2460 M ."	2461 M
42×60 " 2460 0 "	2461 0
42×72 " 2460 P "	2461 P "

Digitized by Google



PRINT FRAMES ON WHEEL CARRIAGE.



Ship'g weight frame and

carri-	Carriage with Frame.												
age, about		٦	Without glas										
220 Ib	2462 G.	24×30	in.,				. each	\$					
250 D	2462 H.	30×42	"				44						
300 To	2462 L.	36×4 8	"				. "						
350 D	2462 M.	36×60	"				. "						
400 Ib	2462 0.	42×60	"				. "						
470 D	2462 P.	42×72	"				. "						

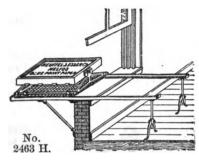
In ordering Print Frames please state whether pad is wanted, and whether doublethick or polished plate glass, or none. See Nos. N 2458 to 2461 page 169.

The above prices cover crating for shipment.

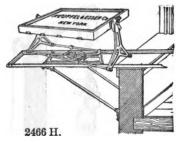
The Carriages are of iron, of most practical and substantial construction. They have one pair of wheels on a common axle and two swiveling wheels. The print frame revolves in the standards and is provided with two spring stops which hold it horisontal and also serve as brakes to hold the frame at any slant during exposure. The Print Frames are our regular solid oak frames, as listed on page 167.



PRINT FRAMES ON CARRIAGE. ON RAILS, FOR EXPOSING OUTSIDE OF WINDOW.



Frame and Mountings (carriage, rails and supports).



Frame on Revolving Carriage, on rails.

Ship'g weight frame and mountings,

Frame and Mountings.

•	Printing Surface.		W	it glass pad				
2463 H.	30×42	in.,		•	•	each	*)
2463 L.	86×48	"	•	•	•	"		- }
2463 M.	86×60	"			•	")

In ordering Print Frames please state 200 th whether pad is wanted, and whether doublethick or polished plate glass, or none. See Nos. N 2458 to 2461, page 169 for polished plate glass and double thick glass.

270 Ib 340 Ib

> 250 th 300 To 365 D

about

PRINT FRAMES ON TILTING AND REVOLVING CARRIAGE, ON RAILS.

PRINT FRAMES ON TILTING CARRIAGE, OR RAILS.

Frame and Mountings.

	Printing Surface.					With an	out glass ad pad.	
2466 H.	30 × 42	in.,		•		each \$	In ordering Print Frames please s whether pad is wanted and whether do	
2466 L.	36×48	"		•	•	46	thick or polished plate glass, or none.	
2466 M.	36 × 6 0	"	•	•	•	"	Nos. N 2458 to 2461, page 169 for polis plate glass and double thick glass.	hed

The above prices include crating for shipment.


In ordering please state: 1. Width and height of open window. 3. Width of window sill. 2. Thickness of wall. 4. Height of window sill.

These frames represent the most practical, convenient and durable arrangement for exposing print frames outside of a window. The rails are of angle iron. The carriage. on four wheels, is well proportioned and less bulky and lighter than the usual variety. although stronger. The frame revolves in the standards of the carriage, which are provided with spring stops, as described under No. 2462, etc., page 170. The frames are our regular solid oak frames, as listed on page 167.

The carriage of frames No. 2466 is mounted on a turntable, so that the frame can be revolved on its vertical axis, to face the sun.



K & E VERTICAL CYLINDRICAL ELECTRICAL PRINT FRAMES.



Digitized by Google



Nos. 2468-1 to 2468-4.

In the Electrical Print Frames Nos. 2468-1 to -4, the printing surface consists of two sections of curved glass which together form a cylinder which rotates on a circular base. The lamp is suspended in the axial line of the cylinder, and its travel is delicately regulated by an adjustable hydraulic regulator. These frames require a floor space of about 36 x 42 inches.

Tracings and paper are fed between the curtain and the glass by revolving the cylinder and are held in perfect contact by the tension of the curtain. The curtain is mounted on a vertical spring roller, from which it is wrapped on to or unrolled from the cylinder, which is revolved by means of a conveniently placed hand wheel.

The lamp is of special pattern, combining maximum efficiency with perfect distribution of light. The speed and length of its travel and the locating of its starting and stopping points, are under instant control of the operator. At the end of the travel of the lamp, the current is automatically cut off.

This is a very economical apparatus because it requires only one lamp, even for large tracings, and no current is used except while the lamp is printing. Tracings and paper can be inserted and removed very quickly and conveniently.

No. 2469-2.

The Electrical Print Frame No. 2469-2 is similar to No. 2468-2, except that it has only one printing surface which forms a semi-cylinder and is revolved by hand, without any gearing.

2468-1.	Frame	com	plete '	with lamp),				about
	with	two	semi-c	ylindrica	l printing	surfaces	s, eacl	h 42 × 36 in. \$	1200 B
2468-2.	"	"	"	"	. "	"	"	42 × 48 "	1850 lb
2468-3.	"	"	"		"	"	"	42×60	1450 lb
2468-4.	"	"	46	. "	"	"	"	42×72 "	1550 lb
2469-2.			-	with lamp	•		40.	404	
	with	ı one	semı-e	cymnarica	i printing	suriace	. 42)	< 48 in 💲	. 1000 b

All of these frames can be furnished with lamps for either direct or alternating current, 110 or 220 volts.


In ordering, please state voltage, cycles and kind of current,

These prices include packing for shipment. The semi-cylindrical glasses are packed each in a separate case by an expert glass packer. We are not responsible for breakage of glass in transit, but we insure Plate Glass against breakage, for consignee's account, unless instructed not to insure.

Ship'g weight



SUPERIOR QUALITY ZINC BATH TRAYS.



No. 2480 H.

WITH DRAIN PIPE STRONG WIRED RIM AND HARDWOOD BRACES.

2480 E.	Zinc B	ath Tray	²⁰ ×24 in			•	•	•	•	•	•	•	•	each \$
2480 G.	do.	do.	24×30 " .											"
2480 H.	do.	do.	30×42 ".											"
2480 L.	do.	do.	36×48 " .											"
2480 M.	do.	do.	3 6×60 											"
248 0 0.	do.	do.	42×60 " .	•	•				•					"
2480 P.	do.	do.	42×72 " .											"

PLAIN BATH TRAYS OF ZINC, WIRED RIM.



No. 2484 E.

2484 A.	Plain Bat	h Tray,	12×17	in.		•	•	 •	٠	•	•	•	•	•	•	•	•	eε	ich	\$
2484 C.	do.	do.	17×22	"	•														u	
2484 E.	do.	do.	$20{ imes}24$	"							•								"	
2484 G.	do.	do.	24×30	"						•					•				"	

The prices of bath trays cover crating for shipment.



K & E DRAWING BOARDS.

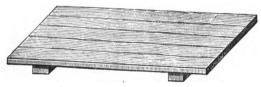
K & E Drawing Boards are the best that can be produced. They are of thoroughly seasoned, selected, narrow strips of white pine, and have a light coat of shellac. If wanted natural finish, this must be stated in the order.

Boards can be made for much less money, if other woods than white pine, which has become very scarce, are employed. They can also be made at a much cheaper figure if the material is less carefully seasoned, selected and matched, and less attention is paid to workmanship and finish.



No. 2505.


2505.	Drawing Board, white pine, with end ledges of pine,											
	both sides presenting	drawing surfaces, .		12×17	in.	each						
2506.	do.	do.		16×21	"	46						
2506}.	do.	do.		18×23	**	66						
2507.	do.	do.		20×26	"	"						
2508.	do.	do.		28×31	"	46						
2509.	do.	do.		27×34	"							
2510.	do.	do.		81×42	"	"						



No. 2520.

	pumpion,			
2521.	d o.	do.	20×26 "	"
2522.	do.	do.	23×31 "	44
2522 g.	do.	do.	26×38 "	46 -
2523.	do.	do.	31×42 "	"
2524.	do.	do.	33×55 "	"
2525.	do.	do.	36×60 "	44





2530.	Drawing Board,	white pine,	hardwood	ledges,	16×21 in.	each	8
2531.	do.	46	44	"	20×26 "	"	
2532.	do.	46	44	"	23 × 31 "	"	
2533.	do.	66	"	"	31 × 42 "	44	
2534.	do.	66	66	"	83 × 55 "	"	
2 535.	do.	"	"	"	86×60 "	46	

The Drawing Boards Nos. 2530 to 2535 possess all the qualities a good and true board should have. They are of white pine, glued up to the required width, with the heart-side of each piece of wood to the surface. A pair of hardwood ledges is screwed to the back; the screws pass through the ledges in oblong slots with metal bushings, which fit closely under the heads and yet allow the screws to move freely when drawn by the contraction of the board. A series of grooves is sunk in the board on the under side. These grooves take the transverse strength out of the wood to allow it to be controlled by the ledges, leaving at the same time its longitudinal strength nearly unimpaired.

To make the working edge perfectly smooth, allowing easy movement of the T square, a strip of ebony is let into one end of the board. The strip is sawed apart at about every inch to allow for contraction of the board.

EXTRA LARGE DRAWING BOARDS.

Ship'g These boards are of the best selected white pine with hardwood ledges weight and are the very best boards that can be made. We carry the more current about sizes in stock: other sizes are made to order.

120	D	2538.	Pinewood	Drawing Board,	36	×	72	in.			•				each	\$
180	To	"	d o.	do.	36	X	84	"							"	
120	To	, ci	do.	do.	42	X	60	44					•		"	
130	T)	. "	do.	do.	42	X	72	"	•	•					"	
140	Tb	•6	do.	do.	42	X	84	"							**	
155	10	"	d o.	do.	42	X	96	"							*6	
140			do.	do.	4 8	X	72	"							"	
155	10	• •	do.	do.	4 8	X	84	"							"	
175	TD	"	do.	do.	48	X	96	"							"	
195			do.	do.	48	X	108	"			•				"	
215	10	"	do.	do.	48	X	120	"				•			"	
200			do.	do.	54	X	96	"							66	
220	D	"	do.	d o.	54	X	108	ı					•	•	"	
285	D	44	do.	do.	54	X	120	"							"	
235	To		do.	do.	60	X	96	"							"	
245	D	**	d o.	do.	60	×	108	"							"	
255	D	44	do.	do.	60	×	120	"							66	


The above prices cover crating for shipment.

For Trestles and Horses for Boards, see page 178.



K & E PARALLEL ATTACHMENT

FOR DRAWING BOARDS AND TABLES.





The K & E Parallel Attachment insures absolutely parallel motion of the straightedge whether set horizontal or at an angle. The setting is quickly effected by releasing and tightening the clamps which hold the straightedge to the board. In the same way the straightedge can be readily removed when a T square is to be used on the board. The attachment can be applied without other directions than the above cut conveys, to any board having ledges or available space underneath.

The fixtures consist of 2 double and 2 single pulleys, (one of which is adjustable for tension of the cord), 2 clamps, the cord, and the straightedge.

2547 A. Fixtures for K & E Parallel Attachment (except straight-

		eu	(a) tor t	JOHLUS	- 7	ın.	unick	٠	٠	set
2547 B.	do.	do.	"	"	1	44	46			"
2547 C.	do.	do.	44	"	1}	"	44			46
2547 D.	do.	do.	"	44	1	"	"			"
2547 is old No.	. 2549 M.				-					

When ordering, please state thickness and size of the drawing board.



No. 2548.

2548. Hardwood Straightedge for K & E Parallel Attachment, for boards 26 81 42 55 60 72 84 96 108 120 in. each \$ \$548 is old No. 2549 P.



No. N'2549, with T.

N 2549. Maple Straightedge, xylonite (transparent) lined, for K & E Parallel Attachment,

for boards 26 81 42 55 60 72 84 96 in.

N 2549 is old No.2549 S.

T. Ledge on straightedge, for pencils and small tools,
T. is old No. 2049T.

add per foot



TRESTLES AND HORSES

FOR DRAWING BOARDS.



Wooden Trestles, made to order only. In ordering, state size of board, to determine length and spread of trestle.





Ship'g weight about

No. 2552 C.

No. 2552 D.

42 m 2552 A.	Wooden H	orses, light construction, 87 in. high, 85 in. long
42 m 2552 B.	do. .	do. like No. 2552A, fine quality, 37 in. high, 85 in. long
48 m 2552 C.	do.	do. fine quality, with removable Sloping Ledges, 87 in. high, 85 in. long
48 m 2552 D.	•	Wooden Horses, fine quality, 36 in. long, ole for height from 37 to 47 in. on level



SIMPLEX

DRAWING TABLE.



No. 2554 N.

2554 N.	Simplex Drawing Table, 38 in. high, board 86x60 in.,	Ship'g weigh about
	drawer with lock, $24\times32\times2\frac{1}{4}$ in each \$	150 To

The Simplex Drawing Table is substantially constructed; the top is a high-grade drawing board. This is a very rigid and durable table, well adapted for the drafting room in technical schools.


Quotations on other sizes of these tables or on modifications in design, promptly furnished.

K & E Parallel Ruling Attachment (page 177) can be applied to the Simplex Tables.



UNIQUE FOLDING TRESTLES

WITH DRAWING BOARD.



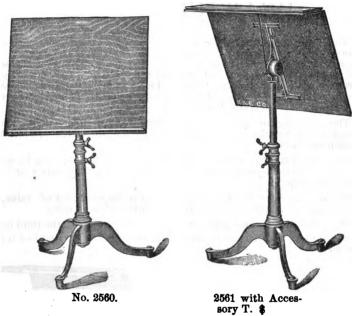
68 m 2554. Unique Trestle, Hardwood, fine Drawing Board 23 × 31 in., each \$ 70 m 2555. do. do. 81 × 42 " 80 в 2556. do. do. 88 × 55 " do. 110 m 25564. do. 86×60 " 60 b 2557. Unique Trestle, Hardwood, plain Drawing Board 23 × 31 " 70 b 2558. do. do. 81 × 42 " 80 1 2559. do. do. 88 × 55 " 110 b 25591. do. do. 86 × 60 "

The Unique Folding Trestles combine simplicity of construction with great range of adjustment and firmness in any position. The range of adjustment is from 31 to 41 inches for height, and from horizontal to about 45 degrees for slant of board. When folded, these trestles occupy but a few inches in thickness.

K & E Paraliel Ruling Attachment (page 177), can be applied to these boards.



COLLEGE DRAWING TABLES.



2560. College Drawing Table, polished ash top, 21x24 in. . . . each \$ 2561. do. do. 22x26 "

about 60 Th

Ship'g

weight

65 Tb

These tables are crated for shipment without extra charge.

ACCESSORIES FOR COLLEGE DRAWING TABLES.

- T. Top Shelf, 61 in. wide, remaining horizontal at any inclination of the table top extra each \$
- D. Top Shelf as above, but with two drawers . . . Casters on College Drawing Tables (2 casters and 1 iron foot), extra, per table

Our College Drawing Tables possess all the features of an efficient and satisfactory

DRAWING STAND FOR THE CLASS ROOM.

The top is of ashwood, highly finished, and can be clamped horizontal or at any angle by a conveniently placed clamp, which locks it absolutely and rigidly. It is attached to a strong spindle, on which it can be rotated after releasing the clamping screw. There is a sliding collar with a clamp screw on the spindle, by clamping which, the height of the table is regulated. The table stands 80 inches high and can be raised to 42 inches, and the top can be placed at any height within this range or at any inclination The top shelf or ledge (see cut No 2561 with T.) for drawing instruments, inks, etc., remains horizontal at any inclination of the table top.



FAVORITE DRAWING TABLES.


The Favorite Drawing Tables are in use in a good many offices and drafting rooms and in colleges and schools of the very highest standing. They give such perfect satisfaction that we confidently recommend them as the best of all in material, workmanship and practical construction. They are more rigid and durable than most drawing tables and have valuable improvements which are not found on other tables. Owing to their elegant appearance they are also an ornament to any office, studio or library.

The adjusting and clamping of the top to any desired slant is done by shifting a lever conveniently placed under the front of the table top, which locks the clamp absolutely.

The jointed Bracket Arm, holding the Shelf and Drawer, can be readily moved to any desired point on either side of the table and raises or lowers with the table top.

The Iron Footrest, which is detachable, is an improvement of value, and is ornamental. It admits of a comfortable position while working.

The tables are provided with casters (on two of the legs); the third leg has an iron foot to prevent the table from rolling, except when the iron foot is lifted off the floor.




No. 2570.

No. 2571 with Accessories B. C. E.



FAVORITE DRAWING TABLES.




	No. 2570.	w al
2570.	Favorite Drawing Table, ash or oak Top 21 × 24 in each \$	70
2 571.	do. do. """"22×26""	75
M.	Polished Mahogany Top extra "	
	ACCESSORIES	
FU	RNISHED TO ORDER WITH FAVORITE DRAWING TABLES.	
A.	Folding Arm with plain Shelf each \$	
B.	do. "Shelf and Drawer with Lock "	
C.	Detachable Iron Footrest	
E.	Top Shelf, without Drawers	
F.	do. with two "	
G.	Folding Arm with large Shelf, Drawer, etc., as shown	
	with table No. 2574 on next page	

These Tables are crated for shipment without extra charge.



FAVORITE DRAWING TABLE.

SPECIALLY ADAPTED FOR WATER-COLOR WORK.



Ship'g weight

75 b 2574. Favorite Drawing Table, ash or oak Top 21 × 26 in.,
Folding Arm with large Shelf, Drawer with Lock,
and two Holders for water glasses each \$

M. Polished Mahogany Top. extra "

For Accessories, see page 183.

DRAFTSMEN'S STOOLS

These stools are of practical construction and especially designed for the requirements of the draftsman. They are of good quality and firmly mounted on iron base, with casters, to allow them to be easily moved along the drawing board.

- 30 m 2593-1. Draftsman's Stool, cane seat, 201 in.each \$
- 85 p 2593-2. do. do. do. 26½ "
- 40 m 2593-3. do. do. do. 321 "
- 85 b 2593-4. do. do. swiveling cane seat with screw; raising of seat independent of
- swiveling device, 22½ in., cane seat, each \$ 40 to 2593-5. do. do. 26½ " do. "
- 45 m 2593-6. do. do. 32½ " do. "

The above prices cover crating for shipment.




No. 2593-5.



FAVORITE DRAWING TABLES

WITH WHEEL LIFT.

These tables are provided with a wheel lift consisting of a rack and pinion movement, which raises and lowers the table top. This lift is worked by a large hand wheel, and is so simple to operate that a child can handle it.



No. 2576 with Accessories, A. F. 8

Ship'g weight about 2575. Favorite Drawing Table, ash or oak Top 21 × 24 in. . . each \$ 75 lb

2576. do. do. " " " 22 × 26 " . " 75 lb

M. Polished Mahogany Top extra "

For Accessories, see page 183.


These Tables are crated for shipment without extra charge.



FAVORITE DRAWING TABLE

WITH WHEEL LIFT.

This Table has the Wheel Lift for raising and lowering the table top, as described on the preceding page. It can be converted into an Easel by setting the hinged lower edge of the table top at right angles, where it is held by catches. The rack for studies, shown in the cut, can be folded behind the table top when not in use.



Ship'g weight about

80 m 2578. Favorite Drawing Table, Polished Ash Top 26 × 26 in. each \$ FOR ACCESSORIES, SEE PAGE 183.

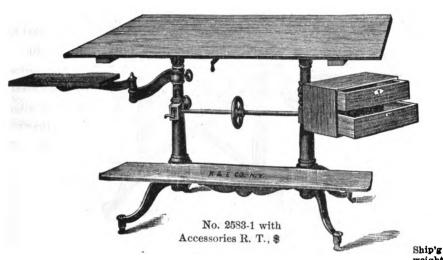
These Tables are crated for shipment without extra charge.



OFFICE

FAVORITE DRAWING TABLES.

The top of these Tables is a fine white pine drawing board. On each of the two columns is a rack and pinion for raising and lowering the top and a patent clamping attachment for adjusting the slant. The two racks and pinions are operated by one wheel (Wheel-lift) and the two clamps for the table top are locked by one lever, the handle of which is at the front edge of the table. The footrest is of hardwood. These tables are of very fine quality and highly finished.



weight about 270 lb

2583-1. Office Drawing Table, with Drawing Board 36 × 60 in., each \$ 270 hb
2583-2. do. do. " " 42 × 72 " " 300 hb

These Tables are crated for shipment without extra charge.

ACCESSORIES


FOR "OFFICE" DRAWING TABLES.

K & E Parallel Attachment (page 177) can be applied to these tables.



AMERICAN DRAWING TABLE.

The "American" is a very practical drawing table, rigid, substantial, capable of free adjustment, and durable. It is 36 in. high and can be raised to 48 in. by a rack and pinion in each of the two iron standards, operated by one large hand wheel. The top is a white pine drawing board of fine quality, hinged to the standards. It can be slanted, up to the vertical, when it can be used as an upright board. It is held rigid by iron rods with clamp screws. The footboard is of hardwood.

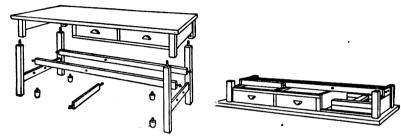




HUDSON DRAWING TABLES.

The Hudson Tables are of practical design, and well made. (See description, page 166.)

We frequently furnish drawing tables of these and similar styles in large lots to Schools and Drafting Rooms, and solicit an opportunity to submit designs and estimates when drawing tables are wanted.



To reduce cost of transportation, Hudson Drawing Tables Nos. 2599 C to 2599 W are now built with the main parts BOLTED to allow of their being "KNOCKED DOWN" for compact crating. This construction permits of setting up or taking down these tables, quickly and easily, makes them very convenient to move or transport, and does not detract in any degree from their strength or rigidity.

Raising Blocks 2 in. or 3 in. high furnished with all Hudson Drawing Tables, if desired, without extra charge.



Ship'g weight about

2599 W. Hudson Drawing Table, hardwood. The top is a drawing board of white pine 33 × 55 inches. The table stands 86 in. high. Two drawers 20 × 24 × 4 in. inside. Cabinet, about $10\frac{1}{2}$ × 29 × 20 in., with grooves for drawing boards. Made to order only.

This type represents a special drawing table with cabinet for storing drawing boards, suitable for schools.

We make drawing tables according to design or specifications. We solicit correspondence and cheerfully furnish estimates.



HUDSON DRAWING TABLES.



Ship'g weight about

185 b 2599 C. Hudson Drawing Table, hardwood. The top is a drawing board of white pine 33 × 55 inches. Two drawers, 20 × 24 × 4 in. inside. The table stands 36 in. high. each \$

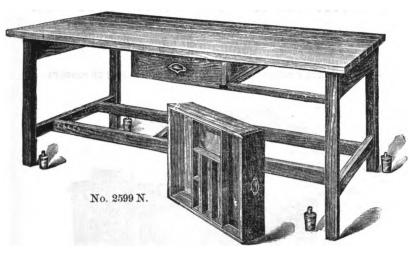


No. 2599 F.

160 b 2599 F. Hudson Drawing Table, hardwood. The top is a drawing board of white pine 36 × 60 inches. One drawer 26 × 37 × 2 in., other drawer 14 × 24 × 4 in. inside. The table stands 84 in. high.....each \$




HUDSON DRAWING TABLES.



2599 N. Hudson Drawing Table, hardwood. The top is a white pine drawing board, 42×84 inches. One drawer 20×24×4 in. inside, with partitioned sliding tray; other drawer 26×37×4 in. inside. The table stands 34 in. high, and is furnished with raising blocks 3 in. high. each \$

Ship'g weight about

250 Th



25998. Hudson Drawing Table, hardwood. The top is a drawing board of white pine, 43×84 inches. Two drawers $20 \times 24 \times 4$ in., one of them with partitioned sliding tray. Faneled cabinet with 4 drawers $81 \times 42 \times 24$ in. inside, with guard across rear end to prevent papers from working over the end. The table stands 34 in. high and is provided with raising blocks 34 in. high each \$\frac{3}{2}\$

885 T



MAGAZINE DRAWING TABLE.

QUARTERED OAK, FINEST GOLDEN OAK FINISH.

A COMPACT, PRACTICAL COMBINATION OF DRAWING TABLE AND CHEST OF DRAWERS.




No. 2594.

Ship'g weight									
about 2594.	Magazine	Drawing	Table,	quartered	oak,	${\bf finest}$	golden	oak	
260 Ib	finish						•	each	8

This combined Chest and Drawing Table is 34 in. high. The sides and back of the chest are paneled. 7 drawers 31×42 in., $2\frac{1}{2}$ in. deep, with lock. The drawers have a guard across the rear end to prevent papers from working out. The top is a fine drawing board 35×48 in., of selected white pine, and is hinged to a sliding frame, on which it can be slanted by means of supports catching in tooth plates. This sliding frame can be moved out beyond the front edge of the chest (as shown in cut) where it is held by a catch engaging automatically in a rack. The spaces on the top of the table, under the drawing board, can be used for tools, etc.



CHESTS OF DRAWERS.



No. 2596.

2595.	Chest of Drawers, quartered oak, paneled, finest golden
	oak finish, 33 in. high, top 35×48 in., 7 drawers $31 \times$
	42 in., 21 in. deep, with guard across the rear end to
	prevent papers from working out, drawers with Lock . each \$

Ship'g weight about

340 Tb

2596. Chest of Drawers, hardwood, paneled, antique oak finish similar to No. 2595, 33 in. high, top 35 × 48 in., 8 drawers 31 × 42 in., 2½ in. deep, with guard across the rear end to prevent papers from working out (no lock).

320 B

The above prices cover crating for shipment.

Chests of drawers of other dimensions or design made to order from drawings and specifications.



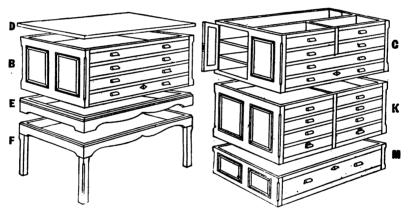
CHESTS OF DRAWERS, IN SECTIONS.

QUARTERED OAK, FINEST GOLDEN OAK FINISH.

Ship'g weight about 890 D



No. 2597. B. B. D. E.



2597 B.	Regular Section, 4 Drawers 31 ×42×21 in. inside each \$
2597 C.	Special Section, 4 Drawers 15½×20×2½ in., 2 Drawers
	151×42×21 in. inside and 3 full length Compartments
	for rolls of paper etc., both ends with door with spring
	catch
	6 in. inside
2597 D.	Polished Hardwood Top 85×48 in
2597 E.	" " Base "
2597 F.	" " Sanitary Base "
2597 K.	
2597 M.	" with 1 deep Drawer with Lock, $81 \times 42 \times 6$ in. inside

The above prices cover crating for shipment.

These Sectional Chests, consisting of base, sections and top, admit of arbitrary change in the capacity of the composite chest, in much the same manner as such changes may be effected in the well-known sectional book cases. They are of quartered cak, golden oak finish and of very best workmanship.

The drawers in Sections (B. and C.) are simultaneously locked or unlocked by an ingenious device. A chest consisting of two sections with base E, and top is 38 in. high. Sections B, and C, are 16% in. high, Section M sin., Base E, 3% in., Base F. 16% in.

The drawers have a guard across the rear end to prevent papers from working out.

CHESTS OF DRAWERS IN SECTIONS

of other sizes, for storing drawings, tracings and paper, made to order. When writing for eatimates please give all particulars, such as dimensions of chest, number and depth of drawers, kind and finish of wood, whether drawers are to be on rollers, with lock, etc., etc.



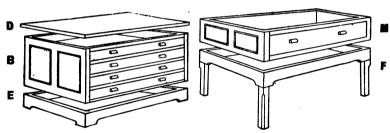
CHESTS OF DRAWERS IN SECTIONS.

HARDWOOD, ANTIQUE OAK FINISH.



No. 2598. B. B. D. E. Ship'g weight about

880 Tb



259 8 B.	Regular S	ection of	4 Drawers, $31 \times 42 \times 2\frac{1}{2}$ in. inside . each \$						
25 0 8 D.	Polished I	Iardwood	$1 \text{ Top}, 85 \times 48 \text{ in}. \dots \dots \dots \dots \dots \dots \dots$						
25 98 E.	66	"	Base						
2598 F.	. 46	"	Sanitary Base, 16½ in. high "						
2598 M.	Special sec	ction with	n one deep drawer 31 \times 42 \times 6 in. inside "						
	The above prices cover crating for shipment.								

These Sectional Chests, consisting of base, sections and top, admit of arbitrary changes in the capacity of the composite chest, in much the same manner as such changes may be effected in the well-known sectional book cases. They are thoroughly well made, of hardwood, antique oak finish. The drawers have a guard across the rear end to prevent papers from working out (no lock).

Section B is 14½ in. high,—Section M, 8 in.—Base E, 3½ in.—Base F, 16½ in.


CHESTS OF DRAWERS IN SECTIONS

of other sizes, for storing drawings, tracings and paper, made to order. When writing for estimates please give all particulars, such as dimensions of chest, number and depth of drawers, kind and finish of wood, whether drawers are to be on rollers, with lock, etc., etc.

Digitized by Google



DRAWING PINS OR THUMB TACKS.



FINE NICKEL SILVER TACKS.

TOOL STEEL POINTS, SCREWED AND RIVETED. ONE DOZEN ON A CARD.

ROUND HEAD. BEYELED HEAD.

2622. §	in.	diam.				doz. \$	2632. 홍	in.	diam.			doz. 🕏
2624. 🖠	44	"	•			"	2634. ½	"	"			"
2626. §	"	"		•	•	44	2636. §	"				"

NICKEL SILVER TACKS.

HIGHLY FINISHED. STEEL POINTS SWAGED.
ROUND HEAD.

One Gross per Box.						One Dozen on a Card.						
2640.	§ in.	diam.		g	ross \$	2643.	a ir	. diam.	gr.	\$	doz.	\$
2641.	ł "	• •			"	2644.						
N2642.	₽ ··	44			"	2645.	∯ "	"	"		"	

BRASS TACKS.

HIGHLY FINISHED. STEEL POINTS SWAGED.

ROUND HEAD.

	Une Gross per Box.						Une Dozen on a Card.					Card.	
2650.	∄ in.	diam.					gross \$	2653.	å in.	diam.	gr.	\$	doz. 🏶
2 651.	1 "	44						N2654.			"		"
N2652.	₫"	"					**	2655.	A "	44	"		"

STEEL TACKS.

NICKELPLATED. STEEL POINTS SWAGED.

ROUND HEAD.

une Gross per Box.	Une Dozen on a Card.					
2660. 🚦 in. diam gross 🕏	2663. § in diam. gr. \$ doz. \$					
2661. ½ " " "	N2664. ½ " " " "					
N2662. § " " "	2665. § " " " "					

FOR STAMPED STEEL TACKS, SEE NEXT PAGE.



2677일. 용

STAMPED STEEL TACKS.







No. 2677.

2678.

2679.

PLAIN.

	U	NG DUX	· u	"	10	v	•	
2677.	🖁 in.	diam.					doz.	\$
2678.	7 "	"		•			"	
2679.	9 "	66			•		"	

box of 12 each

2677C. 🛔 in. diam. doz. 2678C. 7 " 2679C. 🚜 "

One Dozen on a Card.

NICKELPLATED.

		0n	e Box	0	1	10	0.		
2677N.	휾	in.	diam.					box	
2678N.	7	"	66					"	
2679N.								"	

One Dozen on a Card. 2677NC. § in. diam. . . . doz. \$ 2678NC.7 " 2679NC. 16 "

These Stamped Steel Tacks are made of one piece of tough, hard steel (especially made for this purpose) and are of the very best quality. They have needle finished points, so that they make an excellent substitute for the regular thumb tacks whenever a lower priced article is desired.

TACK LIFTER.



2680. Tacklifter and Paper Knife, Brass, Nickelplated, 5% in. . . each \$

A handy and simple instrument for extracting thumb tacks. The end of the lifter is inserted under the head of the tack which it takes out without bending the point or wrenching off the head, as is frequently the case when a knife is used.

The handle of this instrument is a Paperknife, useful for removing drawings which have been glued to the board, etc.

(See also Lead Pencil File and Tacklifter page 294).

HORNCENTERS.








. each 🕏 2690. Horncenter, plain, in diam. 2691. do. with nickel silver rim, 3 in. diam. . . .








2708.

These little instruments are of important service to Draftsmen for cutting drawings from the board as well as for cutting any kind of paper or Bristol board. They are slid along the ruler or I Square and will not injure its edge, as an ordinary knife would do. The blade of these Cutters can be adjusted to cut only the thickness of the paper without striking the drawing board. The knife of No. 270 is set and clamped, while the cutter of No. 270 is adjustable by means of the thumbscrew projecting above the instrument. The knife can be removed from either instrument, for sharpening.

PAPERWEIGHTS.





2710. Lead Paperweight, covered with leather, about

4 × 2½ × ¾ in., about 2¾ pounds, each

2715. Iron Paperweight, round, with knob, about 2 pounds, each

2715. Iron Paperweight, round, with knob, about 2 pounds, . . . each \$
This Iron Paperweight is finely finished and cloth lined. The knobs are of polished hardwood.

ARKANSAS OIL STONES.



2720. Arkansas Oil Stone, hard, in case with cover, about 8 in... each \$ 2730 N. do. do. knife blade, about $3\frac{1}{2} \times \frac{3}{4} \times \frac{1}{4}$ in. "



For Paperweight and Ink Bottle Holder, see No. 3018, page 206.



BOURGEOIS' WATER COLORS.



In octagonal crystal jars with cover forming saucer.

2914. 83. Brown Ochre 54. Burnt Sienna 52. Burnt Umber

41. Dragon's Blood 88. Indian Red

2915. 65. Brilliant Yellow

44. Brown Pink 3. Chinese White

77. Dark Purple

26. Green Lake

61. Hooker's Green 45. Italian Pink

30. Ivory Black

2916. 6. Antwerp Blue

92. Brown Madder 57. Chrome Green, Dark

55. Chrome Green, Light

56. Chrome Green, Medium

18. Chrome Yellow

19. Chrome Yellow, Dark 67. Crimson Lake 109. Cypress Green, Dark 108. Cypress Green, Light 11. Emerald Green

12. Gamboge 96. Geranium Rose

2917. 117. Cadmium Deep

114. Cadmium Lemon 115. Cadmium Yellow

5. Celestial Blue

8. Light Red

53. Raw Sienna

51. Raw Umber
9. Vandyke Brown
84. Yellow Ochre

each &

28. Lamp Black

22. Naples Yellow 46. Neutral Tint

59. Olive Green

13. Payne's Grey

40. Venetian Red 87. Violet Dark Extra

each \$

14. Indigo

16. Lemon Yellow

7. Prussian Blue

60. Prussian Green

105. Rose Carthame, Dark

104. Rose Carthame, Light

63. Sap Green

100. Scarlet Lake

42. Sepia

75. Ultramarine Blue, Dark

74. Ultramarine Blue, Light 86. Violet Light Extra 43. Warm Sepia each \$

95. Cerulean Blue

112. Cobalt Blue

102. Madder Lake, Dark 101. Madder Lake, Light

each \$

2918. 119. Indian Yellow

80. Vermilion Dark 79. Vermilion Light

each &



WINSOR & NEWTON'S

WATER COLORS.







Full Pan. FP.

Half Cake.





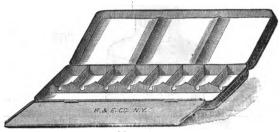
Half Pan. HP.

0000			
2920. 1. Antwerp Blue	12. Cologne Earth	28. Naples Yellow	
2. Bistre 3. Blue Black	# 18. Constant White †116. Cyprus Umber	29. Neutral Tint	
*4. British Ink	15. Dragon's Blood	30. New Blue 88. Payne's Grey	
5. Brown Ochre	17. Flake White	101. Permanent Blue	
6. Brown Pink	19. Hooker's Green,	101. Permanent Blue 84. Prussian Blue	
*7. Bronze	No. 1	85. do. Green	
8. Burnt Sienna	20. do do 2	86. Raw Sienna	
9. Burnt Umber 94. Charcoal Grey	22. Indian Red 24. Ivory Black	87. Raw Umber	
†115. Chinese Blue	25. King's Yellow	40. Roman Ochre 42. Terre Verte	
10. Chinese White	26. Lamp Black	48. Vandyka Brown	
14. Chrome, Deep	26. Lamp Black 27. Light Red	44. Venetian Red 47. Yellow Lake	
95. do. Lemon	†100. Mauve †117. Naples Yellow	47. Yellow Lake	CAKE or P
82. do. Orange 11. do. Yellow	7117. Naples Yellow	48. Yellow Ochre	Full 1
11. do. Yellow	(dee p)	doz. \$	
2021	44 7711 6	_ 1	₩
2921. 96. Alizarin Crimson	16. Emerald Green	†120. Orange Madder	
102. do. Green 108. do. Orange	18. Gamboge 21. Indigo	(Alizarin) 56. Purple Lake	
104. do. Scarlet	28. Italian Pink	57. Roman Sepia	
105. do. Yellow	106. Leitch's Blue	58. Ruben's Madder	
* 49. Black Lead	†119. Madder Carmine	41. San Green.	
50. Brown Madder 51. Carmine Lake	(Alizarin)	59. Scarlet Lake	
52. Crimson Lake	54. Mars Yellow 55. Neutral Orange	61. Sepia 62. Warm Sepia	
118. Cyanine Blue	81. Olive Green	doz.	
	•	u 02.	
2922.114. Cadmium Lemon	75. Intense Blue	98. Permanent Mauve	
69. do. Orange	76. Lemon Yellow	99. Permanent Violet	
68. do. Yellow	87. Mars Orange	77. Pale Cadmium	
†121. Cadmium Yellow	†124. Mineral Violet	Yellow 79. Pure Scarlet	•
68. Cobalt Blue	†107. Emerald Oxide	60. Scarlet Vermilion	
97. do. Green	of Chrome	†109. Illtramarine	
71. French Blue	64. Orange vermilion	Ash-grey	
†122. French Ultra-	78. Oxide of	45. Vermilion	
marine 74. Indian Purple	Chromium †108. do. transparent	125. Veronese Green 81. Viridian	
53. Indian Yellow	.100. do. stampparent	81. Viridian doz.	•
2923. 66. Aureolin	110. Gallstone	82. Purple Madder	
91. Aurora Yellow	86. Madder Carmine	112. Rose Dorée	
67. Burnt Carmine	111. do. Lake	90. Scarlet Madder 80. Rose Madder	
70. Carmine 89. Cerulean Blue	78 Pink Madder	65 Violet Carmine	
tize. Cobalt Yellow	111. do. Lake 1127. New Olive Green 78. Pink Madder 92. Primrose Aureolin	98. Yellow Carmine	
85. Field's Orange		_	
Vermilion		doz.	
2924. 84. Ultramarine Ash	Blue.	doz.	
2925. 88. Genuine Ultrams	rine	1 Cake, e	ach 🕏
Colors marked * are n	nade ONLY in CAKES; ai	nd those marked † ONLY	in PANS-



EMPTY JAPANNED TIN BOXES.

for Moist Colors in Pans.



No. 2951.

2950.	For 6	full	or	12	half	Pans									each \$	ß
2951.	" 8	"	"	16	"	"									"	
2953.	" 10	"	16	20	"	"									46	
2954.	" 12	"	"	24	• 6	"									"	
29 55.	" 16	"	"	32	"	"			_						"	
29 56.	" 18	"	"	36	"	"									66	
2958.	" 24	"	"	4 8	"	44									"	

These boxes are fitted for the moist colors listed on page 200. Brushes are listed on pages 208 etc.



Nos. 2960-2.



No. 2961.

WINSOR & NEWTON'S WATER COLORS.

2960-2.	Chinese White, in large tube	each
2960-3.	Chinese White, in small tube	
	W & N Liquids in bottles,	2964. Carmine each
		2965. Indelible Brown Ink, "
2961.	Indian Ink "	2966. Prout's Brown "
2962.	Oxgall "	2967. Sepia
2963.		2968. Blue







AND ADHESIVES.

No. 2970.

	Small (¾ oz.)	Half Pints (8 oz.)	Pints (16 oz.)	Quarts (32 oz.)
Black, Waterproof.	2969. ea. \$	2969D. ea. \$	2969E. ea. \$	2969F. ea. \$
" General.	2970. "	2970D. "	2970E. "	2970F. "
Carmine.	2971. "	2971D. "	2971E. "	2971F. "
Scarlet.	2972. "	2972D. "	2972E. "	2972F. "
Vermilion.	2973. "	2973D. "	2973E. "	2973F. "
Brick red.	2974. "	2974D. "	2974E "	2974F. "
Blue.	2975. "	2975D. "	2975E. "	2975F. "
Green.	2976. "	2976D. "	2976E. "	2976F. "
Violet.	2977. "	2977D. "	2977E. "	2977F. "
Indigo.	2978. "	2978D. "	2978E. "	2978F. "
Brown.	2979. "	2979D. "	2979E. "	2979F. "
Yellow.	2980. "	2980D. "	2980E. "	2980F. «
Orange.	2981. "	2981D. "	2981E. "	2981F. "
White.	2982. "	2982D. "	2982E. »	2982F. «







No. 2985.	2	986.		2987.	
Higgins' Drawing Boar and Library Paste,	d 3 oz. 2985.	6 oz. 2985D.	14 oz. 2985E.	half gallon 2985H.	gallon 2985G.
e	ach 🕏				
Higgins' Taurine	2 oz.	4 oz.	d pint	pint	quart.
Mucilage,	2986.	2986C.	Ź986D.	2986E.	2986F.
	ach 🕏				
Higgins' Office	-	4 oz.	7 oz.		
Paste,		2987C.	2987D.		
e	ach \$				•



COLUMBIA

LIQUID INDELIBLE DRAWING INKS.

Columbia indelible links meet all the requirements of a perfect Drawing Ink, i. e. they are always ready for use and always uniform in quality and color; they flow freely, dry readily, and are not apt to gum. This brand of ink may be thoroughly relied upon for general drafting purposes.

All these inks are indelible in that they will not re-dissolve after drying, a feature variously described as indelible, waterproof, washable, etc. Lines drawn with these inks will not blur nor be defaced by brush tints, even frequently applied, or by exposure to moisture in out-door use.

The Colored Columbia Drawing links are perfect inks of their kind, including the blue which is the most difficult color, and which has not been produced in perfection in any other ink. They all are freely miscible for producing other tints.

Columbia Inks Nos. 3000 to 3009 are put up in round bottles provided with our improved ink filler. This consists of a glass tube with flattened capillary end, which can be inserted between the blades of a drawing pen and is provided with a rubber suction bulb enclosed in a rigid annular collar, which protects it during transportation and serves as a handle to prevent deflection of the tube when filling a pen. This device is occleanly that it dispenses with the usual wiping of the pen after filling (no pen-wiper). There is no soiling of the pen or fingers (or of the drawing), and the glass filler cannot become soft and limp.



No. 3000.

Columbia Indelible Drawing Ink, round bottle, improved glass filler,

3001. 3002.		3006. 3007.	Carmine Yellow . Vermilion	•	•		"	\$
3003.	Green	3008.	Orange .				66	
3004.	Scarlet "	3009.	Violet .	•		•	"	

For bottle holders for Columbia Ink, see Nos. 3018 and 3019, page 206.




COLUMBIA LIQUID INDELIBLE DRAWING INKS IN LARGE BOTTLES.



QUARTER PINTS.	PINTS.
Black, 3000 C, each \$	Black, 3000 E, each \$
Brown, 3001 C, "	Brown, 3001 E, "
Blue, 3002 C, "	Blue, 3002 E, "
Green, 3003 C, "	Green, 3003 E, "
Scarlet, 3004 C, "	Scarlet, 3004 E, "
Carmine, 3005 C, "	Carmine, 3005 E, "
Yellow, 3006 C, "	Yellow, 3006 E, "
Vermilion, 3007 C, "	Vermilion, 3007 E, "
Orange, 3008 C, "	Orange, 3008 E, "
Violet, 3009 C, "	Violet, 3009 E, "
HALF PINTS.	QUARTS.
HALF PINTS. Black, 3000 D, each	QUARTS. Black, 3000 F, each
Black, 3000 D, each	Black, 3000 F, each
***************************************	•
Black, 3000 D, each Brown, 3001 D,	Black, 3000 F, each Brown, 3001 F, "
Black, 3000 D, each Brown, 3001 D, Blue, 3002 D,	Black, 3000 F, each Brown, 3001 F, " Blue, 3002 F, "
Black, 3000 D, each Brown, 3001 D, Blue, 3002 D, Green, 3003 D,	Black, 3000 F, each Brown, 3001 F, " Blue, 3002 F, " Green, 3003 F, "
Black, 3000 D, each Brown, 3001 D, Blue, 3002 D, Green, 3003 D, Scarlet, 3004 D,	Black, 3000 F, each Brown, 3001 F, " Blue, 3002 F, " Green, 3003 F, " Scarlet, 3004 F, "
Black, 3000 D, each Brown, 3001 D, Blue, 3002 D, Green, 3003 D, Scarlet, 3004 D, Carmine, 3005 D,	Black, 3000 F, each Brown, 3001 F, " Blue, 3002 F, " Green, 3003 F, " Scarlet, 3004 F, " Carmine, 3005 F, "
Black, 3000 D, each Brown, 3001 D, Blue, 3002 D, Green, 3003 D, Scarlet, 3004 D, Carmine, 3005 D, Yellow, 3006 D,	Black, 3000 F, each Brown, 3001 F, " Blue, 3002 F, " Green, 3003 F, " Scarlet, 3004 F, " Carmine, 3005 F, " Yellow, 3006 F, "



COLORED COLUMBIA INKS IN SETS.





No. 3010.

No. 8011.

3010. Polished Mahogany Box, containing 6 bottles of any colors of Nos. 3000 to 3009, set \$
3011. Plain Wooden Box, containing 6 bottles of any colors of Nos. 3000 to 3009, set \$



No. 3013.



No. 3014.

3012. "NO-RINKLE-BLAK." A black liquid for filling in with a brush between lines on Tracing Cloth, without wrinkling the cloth, thus insuring perfect contact in photoprinting; \(\frac{3}{4} \) oz. bottle. \(\cdots \cdot

3013. "NO-RINKLE" Tracing Cloth Colors. Carmine, Scarlet,
Vermilion, Brick Red, Blue, Violet, Brown, Yellow,
Orange, Green, Brass; 3 oz. bottle.....per bottle \$

By using "No-Rinkle" colors, the scale to which a tracing is made remains unaffected. "No-Rinkle" colors are in a liquid state ready for use, and may be applied with a soft brush, as with water colors.

3014 W. "CRYSTALLINE" INK, White per bottle \$
3014 R. " " Red " "
3014 Y. " " Yellow " "

In extra-large, wide-necked bottles. For writing and drawing on blueprints.

The white ink shows snow white without any yellowish tinge.



INKOFF.



No. 3016.

INK-BOTTLE HOLDERS.



Illustrations about ? size.



No. 8018.

3019.

The bottle is inserted from below and secured by a bayonet flange; it will hold any of the drawing ink bottles generally used.

3019. Ink bottle Holder, iron, bronzed, weight about 8 oz., . . . each \$

This holder is adapted for either Columbia Inks, (both the square and the round bottle,) or Higgins'. The bottle is held by a steel spring inserted through one of the openings in the sides of the holder: for Columbia Inks through the opening marked C, for Higgins' through that marked H.

The holder is of iron, with a neat bronze finish and shaped to guard against tipping.



CHINESE AND INDIA INKS.

TRADEMARK: K. & E. CO.



No. 8080 N.

8080 N-2.

3031 III.

3031 V.


```
3030 N. Square, black, gilt figures, Super Super, 3\frac{1}{2} in. long..cake $\frac{1}{2}$
3030 N-2. " " " " small, 2\frac{1}{2} in. long "
3031 III. Oblong, black, 2\frac{1}{2} in. long........"
3031 V. " " 2\frac{1}{2}" " ......."
```

Our No. 3031, III, V, India inks are of extra-fine quality; the very finest that are made. As ALL the patterns of fine India inks are imitated in cheap grades and are so minutely copied that it is practically impossible to tell the counterfeit from the genuine by inspection, we mark our extra fine inks with our trademark and initials. This enables the buyer to have our guaranty that the ink is the genuine, fine article and not an imitation.

We highly recommend these fine inks to Draftsmen and Artists.



As the quality of brushes cannot be exactly described, and as illustrations cannot be made to show quality, we mention that all the brushes we list are the very best of their respective kind. They are always of the kind of hair indicated without adulteration or substitution, and each size contains the proper quantity of hair. The numbering of the various sizes of our brushes has not been changed in forty years.




3102. Camel Hair, in Quills,

No. 1 2 3 4 5 6 7 8
each \$



Illustrations full size.



3112. Camel Hair, in Swan Quills,

No. 0 1 each \$

3

4




Illustrations full size.



3120.	Black Sa	ble,	round	1, i	n Al	bat	a, blac	k H	andle,				
	No.	1	2	4	6	8	10	12	14	16	18	20	22
	each \$												
3121.	Red Sab	le, r	ound,	in	Alba	ta,	black	Har	ıdle,				
	No.	1	2	4	в	8	10	12	14	16	18	20	22
	anah 👁												

Please note that ours are real sable brushes. We emphasize this, because all grades of sable hair, on account of advances in prices, have been extensively adulterated. Real sable brushes form a finer point, retain this point longer than others, and remain elastic.





3132. Camel Hair, in Tin, red Handle, No. 1 2 each \$



3133. Camel Hair Sky or Wash Brush, in Tin, polished Handle, No. 0 1 2 8 each \$




Illustration full size.



No. 3136-3.

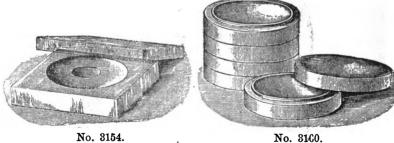
- 3136. Camel Hair Sky or Wash Brush, extra-fine, round, in Albata, No. 1 each &
- 3137. Camel Hair Sky or Wash Brush, extra-fine, flat, in Albata, No. each &

CHINA AND GLASSWARE.



No. 8150.

3150. Keuffel & Esser Co. Pat. Ink Slab, China, with cover, 13×41 in.



No.	3154.	No

3154.	Slate Ink Cup, w	ith glas	88	CO	ver,	3 1	\times 8 3	in.	-	•	•	•	each	\$
3160.	Nest of Cabinet Sa	ucers,	6	in	set,	$2\frac{3}{8}$	in.						set	8
3161.	do.		6	"	"	25	٠						"	
3162.	do.		6	"	"	34	"		٠.				"	
3163.	do.		6	"	"	33	"						"	
3164.	do.	deep	4	"	"	25	- 66						66	
3165.	do.	44	4	"	"	31	"						"	
3166.	do.	"	4	"	"	$3\frac{3}{4}$	"						66	

A "Nest of 6" consists of 5 saucers and cover; a "Nest of 4" of 8 saucers and cover.



CHINA AND GLASSWARE.




	Į.				
) .					
r ·		No. 3	174.		
3174.	Ink or Color Slab, 8	Wells, 8 Sl	lopes, $2\frac{1}{2} \times 4$		each \$
3175.	do. 5	5	" $4 \times 7\frac{1}{2}$	"	"
	The state of the s				
	No. 3178.	•		3183.	
3 178.	Sloping Tile, 8 division do. 5 " Center Slab, 5 divisi	3 ×73	in		each \$
					:
		No. 8	3184.		
3184.	China Color Cups, each	=	8 in. diam.		
				No. 8186	




3186.	Artist's	Water	Glass,	$2\frac{3}{8}$	in.	diam.	•						each	8
3187.	1	do.		31	"	44							"	



K & E STEEL PENS.






No. 3201.

8208.




No. 8200.





8202.

Pens Nos. 8200 and 8202 are specially made for Draftsmen, for drawing and lettering on drawing paper which has a more or less coarse surface. They have longer nibs and less sharp points than most others, possess great elasticity and permit of more rapid lettering or drawing, without scratching or catching in the grain of the paper. Draftsmen will prefer these pens to any other kind, as most others are intended principally for drawing on stone.



No. 3205.

Pens No. 3204 differ from all other Lithographic Pens in having shorter (and therefore firmer) nibs, and points of the utmost fineness.



K & E STEEL PENS.



No. 3206.



3206. Keuffel & Esser Co. Crow Quill Pens, (No. 3200), in improved Holders with cork finger piece, each \$ Card of 10 Pens No. 3206, in improved Holders with cork finger piece per card

STEEL PENS.

JOSEPH GILLOTT'S.

3210. Lithographic Cr 3210B. do.	do. do.	(No. 659B),		
3211. Superfine long s	houlder Crow	Quill Pens,		
(No. 850)		doz	. cards \$	card \$
3212. Lithographic Po	ens, (No. 290)		"	"
3212B. do. d	o. (No. 290 B),	one gross p	per box
3213. Mapping Pens,	(No. 291)	doz	z. cards \$	card 🏶
3213B. do. do.	(No. 291B),		one gross p	per box
	A "card" has 1	2 pens and 1 hol	der.	
3214. Mapping or Lad	ies' Pens, (No	. 170)	gross	doz,
3215. Lettering Pens,	(No. 303)		"	"
3216. do.	(No. 404)		"	"



PENS.

FRENCH



No. 3217.

3217. Crow Quill Pens, each with Holder, . . doz.cards \$ card \$ A "card" has 12 pens, each with holder.

ROAD PENS.



No. 3532. (see page 227).

These pens have two fine equal points and are used as road pens in map drawing.

K & E PENHOLDERS.



3220. Improved Crow Quill Penholder each



No. 3221.

3221. Improved Lettering Penholder each

These holders for crow quill and lettering pens are of the thickness of an ordinary penholder, a great improvement over the thin sticks generally used.

For Round Writing Pens etc., see page 227.



K & E Minute Payzant Lettering Pens

The Payzant Pen is the most practical tool for Lettering. The lines drawn with it are absolutely uniform in width, no matter in what direction the stroke is made. The Payzant Pens are easy to use and little or no practice is necessary for good results. We have enlarged our line to eleven sizes by adding two finer sizes, Nos. 7 and 8, called our "Minute" Payzant Lettering Pens.

No. 7


Minute Payzant Lettering Pens are made of steel and have aluminum handles.

3224. Minute Payzant Lettering Pens, Steel, Nos. 7, 8. each \$ 1.50

(OVER)

Specimens of Lettering done with Minute Payzant Lettering Pens Nos. 7 & 8-MINUTE DETAIL PEN NO. 8 1234567890

FINE DETAIL PEN NO7 1234567890



K & E Payzant Lettering Pens are made in sizes, giving lines from .012 to .200 in. w illustrated here.

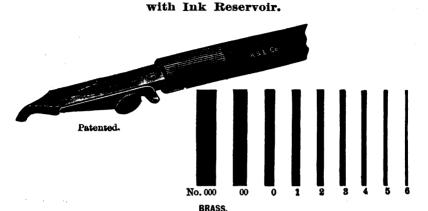
KEUFFEL & ESSER Co.

2804. ki, y, kc. ysM.

Digitized by Google



PAYZANT (FREEHAND) LETTERING PENS



3224.	Payzant Lettering	Pens, Brass,	Nos. 0, 00, 000 each \$
3224.	do.	do.	Nos. 1, 2, 3, 4, 5, 6
3225.	do.	do.	Set of six pens,
		Nos. 1 to 6,	in partitioned paper box set

NICKEL SILVER.

3224 S. Payzant Lettering Pens, Nickel Silver, Nos. 1, 2, 3, 4, 5, 6. . . each 3225 S. do. Set of six pens,

Nos. 1 to 6, in partitioned paper box . . set

The Payzant Lettering Pens are particularly adapted for lettering Engineers' and Architects' drawings and for the use of Merchants in writing price tags, show cards, etc.

The usual method of forming heavy letters with a fine pen is slow and tedious work and but few draftsmen are capable of executing neat lettering with reasonable rapidity. Therefore, the Payzant Lettering Pens supply a long felt want at the drafting table, as the letters are completely formed in a single stroke in one-quarter of the time needed for outlining and filling in each letter with a fine pen.

There is no knack in acquiring a facile use of these pens, as the marking point is constructed to produce the same gauge of line no matter in what direction the pen is moved over the paper. Owing to the absolute uniformity of the lines in width and density, any draftsman, novice or expert, can do finer and neater lettering with these pens than by the fine-pen method. It is unnecessary, even on the finest plans, to carefully draw the letters in pencil before inking; a rough draft to obtain proper spacing is all that is needed.

The reservoir attachment gives the No. 1 pen a capacity of 100 or more words with each filling of ink; the capacity of the smaller sizes is progressively greater.



For border lines or any heavy line work these pens are far superior to the usual ruling pen, as 25 to 30 feet can easily be ruled without re-filling the reservoir. There are no delicate parts to get out of order and with ordinary care a set of these pens will last a lifetime.

These pens are manufactured in nine graded sizes in brass, and in six graded sizes in nickel silver. We give a few reproductions of letters made with them.

ULUCKS
No. 1. No. 2. No. 8. No. 4. No. 5. No. 6.

Vertica Sloping.

SHADE & WIDE.

ARCMI Scroll

Fac-simile of letters made with Payzant Pens.

Suggestions for using the Payzant Block Lettering Pen:

Fill the pen by quill or dropper, the same as a ruling pen is filled; never dip it into the ink.

After filling, adjust the nibs to the proper feeding distance, and test on scrap paper.

Should the pen become clogged while in use, open the nibs slightly and insert the edge of a piece of paper.


On drawings for which a fine finish is desired, add sharp corners to the letters with a fine pen and shade as required.

After using, open the reservoir (by loosening the clamp screw) and clean thoroughly.



LEAD PENCILS.

KEUFFEL & ESSER CO'S.



Our Paragon Pencils and Colored Pencils are of the very best quality and possess all the merits of other best makes established in this market. They excel in correctness and uniformity of grading, and cost less than other similar pencils. We fully warrant these pencils and ask that they be given a trial.

HHHHHH A PARAGON DRAWING PENGIL.

K & E DETAIL PENCILS.

M DETAIL IN THE
IN DETAIL IN
腦 DRAWING PENCILS. 氮 📖
ধ্রে KEUFFEL& ESSER CO., পূর্ত 🔼
III NEW YORK

No. 3348.

3348. K. & E. Co. Detail Pencils, hexagon, gilt,
Nos. 2, 3, 4, 5. gross \$ doz. \$

We recommend these Detail Pencils as being of excellent quality and carefully graded.

PENCIL HOLDERS.



No. 8349.

3349. Holder for pencil stumps, 41 in. hexagonal, metal ferrule . each




PENCILS.





A. W. FABER'S CASTELL POLYCHROMOS COLORED PENCILS.



3395.	A. W.	Faber's	Polychromos Pencils.	doz. \$	each 🕏
-------	-------	---------	----------------------	---------	--------

8395 is old No. 8375.

No. 1. White, Light chrome,

24. Ultramarine, 66 49. " Indian red, Pale vermilion. 88. "

29. Red violet lake,

No. 9. Orange,
" 14. Green bice.
" 17. Hooker's gr
" 32. Madder Car.
" 21. Light blue, Hooker's green No. 2, Madder Carmine,

" 60. Ivory black.

DIXON'S COLORED PENCILS.

DENON'S BEST BROWN Nº343

3397. Dixon's Colored Pencils,

White, No. 852. 322. Pink, " 8211. Lake red, **349**. Red.

824. Orange, " 325. Olive green, 850. Blue,

No. 351. Terra Cotta, 343. Brown. 44

831. Black, " 853. Golden yellow,

354. Green. 320. Sky blue.

830. Indigo blue.



3398. Dixon's Colored Pencils, in boxes, assorted colors. box of

LUMBER CRAYONS.



No. N 8405.

N3404. "Favorite" Lumber Crayons. N 8404 is old Black per dozen 🕏 No. 8405 B. Blue

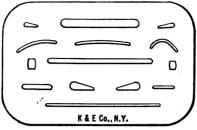
Red . . N3405. Dixon's Colored Crayons, 4½×½ in., paper covered, Yellow, Terra Cotta, Red, Blue, Green doz. \$

N 8405 is old No. 8405 A.

per box \$



ERASING SHIELDS.



No. 8410.

SPONGE RUBBER

for Cleaning Drawings.



No. 84141.

3414. Sponge Rubber, with solid back, $1 \times 1 \times 1$ in. . . . each **3414**. do. " " $2\frac{1}{2} \times 1\frac{3}{4} \times \frac{5}{8}$ " " 3414 is old No. 3406;

3414 is old No. 3400; 841414 is old No. 3407.

ALBA RUBBER.

The ALBA is a high-grade eraser, of smooth finish and exceptional purity. It takes hold readily, will not smudge nor stain the paper and retains its excellent qualities for a long time.



3418. Alba Ink Eraser, oblong, $2\frac{7}{8} \times \frac{1}{3} \times \frac{1}{4}$ in. per cake \$ 3419. do. " $3\frac{1}{4} \times \frac{1}{8} \times \frac{1}{8}$ " " "

K & E PLIABLE RUBBER.



No. 3452.

3452. Pliable Rubber, gray, flat, per cake \$

24

20

12

8 to lb.



EMERALD AND RUBY RUBBER.






	No. 3455 G.	N	To. 34	55 R.		
3455 G.	Emerald Rubber, oblong, wedge edge, per cake \$	48	36	24	20	12 to lb.
3455 R.	Ruby Rubber, oblong, wedge edge, per cake \$	48	86	24	20	12 to lb.

E. FABER'S ERASERS.





3456 G-1.	Emera	ld Eras	ser,	No.	111.	med	liu	m					•	each \$
3456G-2.	do.	do	•	"	211.	larg	e.							"
3456 R-1.	Ruby 1	Eraser,	No	. 112	. me	diur	n.							**
3456R-2.	do.	do.	"	212	. lar	ge .								"





3457.	Soft Ink 1	Eraser,	No. 6	500.							. 6	ach	\$
3458-1.	Ink and F	encil E	raser,	No.	110.	mediu	m					"	
3458-2.	do.	do.	do.	"	210.	large						"	
3459.	Typewriter	Eraser.	No.	1080	В							**	



3460 A.	Art	Gum,	18	X	18	×	18	in.	٠	٠	٠	٠	٠	•	•	•	•	•	•	•	•	•	. (each	9
3460 B.	do.	do.	2	×	1	X	1	"	•															66	
3460 C.	do.	do.	21	×	1분	X	1분	"																"	
3460 D.	do.	do.	8	×	2	X	1	"																"	
3460 E.																									



STEEL ERASERS.



No. 3480.

3480.	Steel Eraser	with	long	blade,	Bone	Handle,	Domestic	•	•	each	4
3481.	do.	"	"	"	Coco	"	"			"	



No. 3486.

3485. Steel Eraser with short blade, Bone Handle, Domestic . . each \$ 3486. do. " " "Coco " " "

LEAD PENCIL FILE.



3488. Lead Pencil File and Tack Lifter, 6 in. each \$

A convenient little tool, consisting of a steel file with a steel tack lifter at the end, black wooden handle.

PENCIL POINTERS.

These Pencil Pointers consist of 12 sheets made into a block.



Nos. 3507 and 3508.

Flint Paper

- 3507. Pencil Pointer with wooden handle, $1\frac{1}{4} \times 4$ in. each \$

 Emery Paper



PENCIL SHARPENERS.



No. 3511.

3511. "Useful" Pencil Pointer and Paper Weight, iron, enameled, about 1½ lbs. each

The Useful Pencil Sharpener is a roller covered with flint paper and mounted in a heavy metal box with cloth-lined bottom. The roller has eight faces and therefore, will last a long time. The box catches the debris, and is heavy enough to require no holding when sharpening a pencil while the other hand is engaged. It is also a good paper weight. With each pencil pointer we furnish 2 extra sandpaper coverings for the



Showing lead exposed when No. N 8518 is used.

No. 8517.

3517. Dexter Pencil Sharpener, each \$

These cutters of N 3518 take off wood only, leaving lead exposed; lead may be pointed on file or sandpaper to suit requirements.

The Dexter is the most satisfactory hand feed pencil sharpener that can be produced. The twin milling cutters are made of the best tool steel for the cutting of graphite, a guarantee of long service. This machine sharpens all sizes of pencils, and has a point adjuster which enables the user to produce any desired point from blunt to fine. When the pencil is thoroughly sharpened the cutters no longer function, which feature necessarily makes for considerable saving in pencil expense.

The frame is of steel, heavily nickelplated and highly polished. Transparent shaving receptacle adjusts itself to any position, consequently the sharpener can be suspended from above, placed on the wall, or fastened to desk or table. This machine is of the highest grade workmanship and is beautifully finished.



Round Writing

F. SOENNECKEN'S system of ornamental writing, called Round Writing, hardly needs any recommendation on our part.

The Methodical Text-Book for self-instruction is a complete guide for acquiring this beautiful hand in a very short time (ten to fourteen lessons suffice for a complete course in schools). There is scarcely any profession or business but could advantageously make use of this writing in many ways.

It enables Engineers, Architects and Draftsmen to letter drawings, maps, etc., in Round Writing, elegantly and quickly.

Bankers and Merchants will find it most valuable and appropriate in heading books, filling out check blanks, price lists, etc., etc.

Insurance Companies and Lawyers cannot use more distinct letters for filling out or writing policies and legal documents.

Storekeepers can write neat show cards or price tags in this hand.

IN ORDER TO LEARN ROUND WRITING

it is indispensable to thoroughly study and strictly observe the directions given in the

METHODICAL TEXT BOOK

especially with respect to the holding of the pen and to the exercises in writing.

The book plainly shows the scientific principles on which this Writing System is based; all efforts to master it by using the pens without the Text Book will be unsuccessful, and a vain waste of time and labor. Correct and artistic execution of the characters does not depend on

ADROITNESS OF HAND,

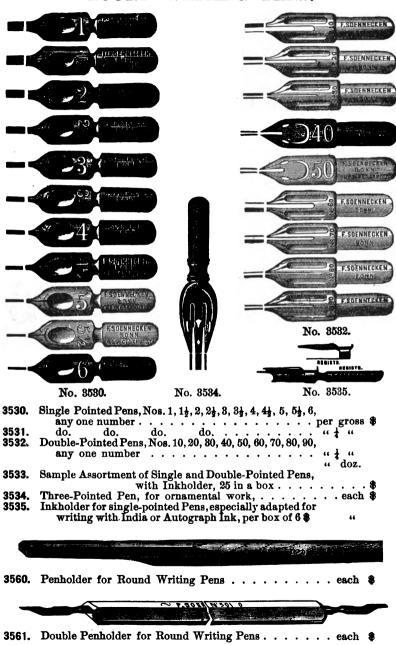
as may be the general impression, but merely on the thorough knowledge of the manner of holding the pen and of the system of the characters as exhibited in the

METHODICAL TEXT BOOK.

3520.	(pub	lished	by K	ook to Rou uffer & Es 25 single as	SSER Co.,	Ň	ew	Υo	rk) i	ncl	udi	ing
3521.	do.	do.	do.	Book with	out pens			•					"
3522.				do. boun ment of 25									"
3523.		Ed.) in	cludir	t Instruction g an assort able-pointe	ment of	25							"
3524.	do.	do.	do.	Book with	out pens								***



ROUND WRITING PENS.



Digitized by GOOGIC



DRAFTSMAN'S ALPHABETS

BY

KEUFFEL & ESSER CO.

ABCDEF963 RIMPPQR STUVIXXZ

3570. Draftsman's Alphabets, cloth bound, board cover with gilt imprint, size $7 \times 10\frac{1}{2}$ in. each

The above cut shows reduced specimens of our "Draftsman's Alphabet", which gives on 31 pages a large variety of Alphabets, Numbers, Topographical Signs, etc. It will be found most useful to draftsmen as the selection is made with great care, and the letters are engraved with reference to practical use, so that each letter, number or sign may be copied without difficulty.




3571. Students' Alphabets, a selection of the most useful alphabets from above book, paper cover each \$



THE IMPROVED

RECKONING MACHINE.

A PERFECT MECHANICAL CALCULATOR.



No. 4007.

- The K & E Improved Reckoning Machines which we now offer, represent the most advanced progress in the art of making mechanical calculators. They embody the latest improvements, which fact considerably increases their value as savers of time and mental drudgery, and is a guarantee of accuracy. They are perfect instruments, both mechanically and in their functions.

Product or Dividend; with Directions each \$

Send us your machines for repairs. Estimates cheerfully submitted.



Any arithmetical problem

from multiplication, division, simple addition and subtraction to the most intricate calculations, can be solved with this instrument, without mental effort, and with unfailing accuracy and surprising rapidity.

The tiresome mental labor of calculating in the ordinary way, is reduced by the Reckoning Machine to a simple jotting down of the results obtained.

Squaring, Cubing, Extracting square roots, Percentage, Conversion of moneys, weights and measures, Prorating, any kind of Commercial, Statistical, or Scientific calculation can be done by the Reckoning Machine with the greatest precision and extreme rapidity.

The Machine is built in the most substantial manner so that it will retain its efficiency and accuracy for a very long time. It is supported at a convenient working angle on a metal frame, which is open at the sides and back, and is provided with rubber bumpers to reduce the noise of the mechanism. The wooden cover and the wooden base are not shown in the cut.

There are a good many of these Machines in use in public and private offices and scientific laboratories, and they are giving the greatest satisfaction.

The valuable patented improvements which we have recently added to our Reckoning Machines are:

The new cancelling device, which at one shift of the handle sets all the keys in the grooves of the key plate back to zero, thus saving the time lost in moving each key to the zero position separately.

A line of windows below the grooves of the key plate, in which the settings of the several keys are indicated by figures, so that on our Machines, the two factors of a calculation and their product each appear in one straight line of figures. This feature is a safeguard against error in reading the settings of the keys, which otherwise often present a very irregular line.

Decimal pointers, arranged to slide on bars so that they may be set quickly and permanently wherever a decimal point is to be indicated. This device will be found much handier and safer than the old method of using pegs, which are inconvenient to handle, liable to drop out, and easily lost.


Additional safety devices in connection with the tens-carrying mechanism, eliminate the possibility of "sticking", or error in the rapid operation of the machine.

A book containing a full description, all the necessary rules for operating, and numerous examples, both general and special, accompanies each one of our Reckoning Machines.



THACHER'S

CALCULATING INSTRUMENT.



No. 4013.

4012.	Thacher's Calculating Instrument, cylinder 18 in.; in polished mahogany Box, with full Directions each \$
4013.	do. do. do. with 3-in reading glass sliding on brass bar, adjustable to any part of the instrument
	and for focus
	Extra copy of directions

Thacher's Calculating Instrument is a device for performing a great variety of useful arithmetical calculations with rapidity and accuracy. Its operation is simple and is readily learned. By its use the tedious drudgery of calculation is avoided and the chance of error eliminated.

As is shown in the illustration, the instrument consists of a cylinder 4 in. in diam. and 18 in. long, which revolves in an open framework composed of 20 angular bars held between two metal rings. The cylinder bears a scale corresponding to the scale of the Slide Rule, which is duplicated on the exposed sides of the bars. Results can be obtained to the fourth, and usually to the fifth place of figures, with a surprising degree of accuracy, sufficient for nearly every requirement of the professional or business man. Examples in multiplication, division, proportion and powers or roots involving not more than three quantities, are solved by one operation and any number of values of an algebraic function composed of two constants and a single variable may generally be found by one setting.

The useful applications of the instrument are almost unlimited; among them may be mentioned; finding the stresses and sections in trusses and girders, mensuration, estimates of work and material, solving trigonometrical formulæ, making and applying tables, problems in mechanical powers, machinery and hydraulics, problems in simple and compound interest, discount, prorating, the conversion of weights and measures, cost of merchandise with per cent. of duty or profit added.

For example, any of the formulæ

$$\frac{ax}{b}$$
, $\frac{ax^2}{b}$, $\frac{ax}{b^2}$, $\frac{ax^3}{b^2}$, $\frac{ax}{b}$, $\frac{a^3x}{b}$

in which a and b may have any values and x any number of values, are readily solved by one setting. Squares square roots, cube roots and reciprocals are also readily worked. The following are a few problems which may be readily solved by the use of Thacher's Calculating Instrument:

A 15-in. "I" beam, resting upon supports 14.5 ft. apart sustains a load of 17500 lbs. at the center. What weight of beam is required if S = 10000 lbs. per sq. in.? (This problem is solved in three settings of the instrument.)


\$541.36 are to be divided prorata among various accounts amounting to \$7436.00. Required, the amount, going to account of \$427.50, \$763.80, etc. (The several amounts are each found in one setting.)

A train weighing 2500 lbs. per lineal foot passes over a bridge on a 4° curve at a speed of 30 miles an hour; required, its effect upon the lateral system. (This problem is solved in one setting.)

What will be the amount of \$250.00 placed at compound interest for 10 years at 64.? (This problem is solved in one setting.)



FULLER'S SLIDE RULE.



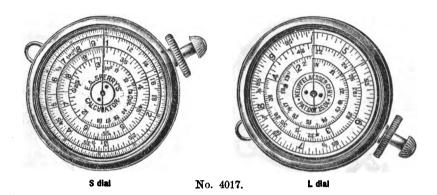
No. 4015.

Fuller's Spiral Slide Rule consists of a hollow cylinder which can be moved up, down, or around an inner cylinder provided with a handle. A single logarithmic scale, nearly 42 feet long, is wound spirally around the outer cylinder. There are two indexes: a fixed one attached to the handle, and a movable one attached to a brass tube sliding in the inner cylinder. This latter bears two indexes (whose distance apart is the axial length of the complete spiral) and a scale of equal parts for the rapid finding of logarithms. On the inner cylinder, there are a number of valuable tables and settings.

Ratios are established by setting a given number to the fixed index, setting the movable index to another given number, bringing any other number to the fixed index, and reading the fourth term at the movable index. Hence the Fuller Rule requires setting each time the third term of a proportion changes, and it does not give a complete series of equal ratios at sight, like the Thacher, Mannheim and Polyphase Duplex Rules. We furnish a holder which can be screwed on to a table to support the rule.



SPERRY'S POCKET CALCULATORS.



4017. Sperry's Pocket Calculator, watch pattern, 2 in. diam.,
two glass covered, engraved, metal dials, with
Directions.

Sperry's Pocket Calculator represents a new departure in pocket calculators, as by its construction the length of the logarithmic scale is increased from about 6% in. (in other calculators) to an actual length of about 12% inches which, however, owing to the arrangement of the scales, allows of reading results nearly as close as on the C D scales of a 20-in. straight slide rule. The instrument has the form of a watch, with an engraved, glass-covered metal dial on each side. Each dial has an index hand and a stationary pointer, which together take the place of the indicator (runner) of a straight slide rule. There is a small ring on the case for attaching the instrument to the watch chain. The two dials are revolved together by a milled thumbnut which is concentric with the knob which revolves the two indexes (hands) together.

The S dial bears a scale of equal parts, a circular logarithmic scale, and a scale of square roots. It corresponds to the two outer scales and the scale of equal parts of the straight slide rule. The L dial bears a logarithmic scale arranged in three spiral rings beginning and ending on the same radial line.

Sperry's Pocket Calculator can neither warp nor shrink as it is entirely of metal. The scales are circular and are, therefore, practically endless, so that they can be used "around and around," each "re-set" multiplying or dividing the value of the reading without loss of time or interruption. The result never lies beyond the end of the scales as it sometimes does in the straight slide rule.



K & E CIRCULAR CALCULATORS. CHARPENTIER CALCULATORS.





No. 4018.

4020.

4018. K & E Calculator. patented, watch pattern, 2f in. diam., two glass covered, engraved, metal dials, with Directions, each \$

The K & E Calculator is practically a circular Mannheim Rule. It has two dials, one of them revolving, the other stationary.

The revolving dial has a scale of logarithmic numbers corresponding to the CD scales of the straight Mannheim rule, and a scale of squares corresponding to the AB scales of the straight rule. There is a reading line (index) engraved on the glass of the movable dial.

The stationary dial has a scale of tangents, scale of equal parts, and a scale of sines, the latter on a two-turn spiral line.

The pointers (hands) of the two dials move simultaneously. The movable dial and the pointers are revolved respectively, by a concentric thumb nut and knob. There is a small ring on the case for attaching the instrument to the watch chain.

This form of Mannheim rule has an advantage over the straight rule in that the scales are practically endless, so that they can be used "around and around." each "re-set" multiplying or dividing the value of the readings without loss of time or interruption. The result never less beyond the end of the scale, as it sometimes does in the straight slide rule.

4020. Charpentier Calculator each \$

The Charpentier Calculator is a circular slide rule 2% in. diameter, with a circular slide which is revolved and set by the handle. This instrument being made of metal is but slightly affected by atmospheric variations. On the face of the calculator (shown in cut) there is a logarithmic scale on the slide corresponding to another scale, external to it on the body of the rule. On the surface within the slide are the square roots in two circles, one from 0 to 3.162, the other from 3.162 to 10. These are made to coincide with the outermost scale by means of an index. On the other side of the rule there are three scales; an outer one of equal parts and two inner ones of angles from 0 to 90 and from 0 to 45 respectively; the latter two give the sines of the first and the tangents of the second on the scale of equal parts, by means of an index. The indexes on the two faces correspond, so that the logarithms of the numbers on the logarithmic scale can be read on the scale of equal parts.



E SLIDE RULES.

The Slide Rule in its present perfected form has become an indispensable aid not only to the engineer and scientist, but also to the manufacturer, the merchant, accountant, and all others whose occupation or business involves calculations.

We manufacture slide rules and devote to them a separate department of our factory which is thoroughly equipped with the most improved

special machinery.

Several of our improvements are protected by patents, and are, therefore, not embodied in other Rules.

MANNHEIM STYLE OF SLIDE RULES.

This form of slide rule was originated by Lieut. Mannheim. The lower scales (on the rule and on the slide) are single while the two upper scales are double. There is an indicator (runner) for finding coinciding points on the scales, which admits of working out extensive calculations without taking intermediate readings.

On the under face of the slide are scales of sines, tangents and equal parts. The index mark on the under side of the body of the rule permits of reading the scales on the under face of the slide without reversing it. The under surface of the rule has tables giving a number of settings and ratios.

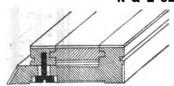
DUPLEX STYLE OF SLIDE RULES.

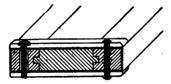
In the "DUPLEX" SLIDE RULES the slide is of the same thickness as the rule and has its two faces flush with those of the rule. The rule and slide are fully graduated on both sides.

K & E SLIDE ADJUSTMENT.

It is well known that the materials of which most slide rules are made, (wood, xylonite or celluloid) are affected by atmospheric changes incidental to the different seasons, notwithstanding previous treatment or seasoning. Even in the best rules, except those of metal, the slide is liable to work too tight or too loose from such changes in constituent materials. Various means have been devised to overcome this condition but each of them has some serious drawback. A number of so-called automatic adjustments have been devised but none have proved to be practical in use. In those in which the base or stock is cut length-wise into halves which are held together by springs, there is dar ger of their shrinking unevenly, and they do not afford a rigid bed for the slide. In those which have springs to hold one edge of the slide against the rule, there is a corresponding gap at the other edge of the slide.

K & E SLIDE ADJUSTMENT.





Mannheim Rules.

Duplex-type Rules.

Mannheim Rules.

Cross section of K & E Slide Rules showing Slide Adjustment.

The K & E Slide Adjustment has successfully overcome these various drawbacks and solves the problem perfectly. In the Mannheim Rules, one of the grooved guide pieces in which the slide moves is kept in place by setscrews which hold it rigidly but still permit of quick and exact adjustment when these screws are released, as they pass through oblong slots giving ample play. If adjusting should become necessary, it is effected by loosening the screws and bringing the movable guide piece against the slide, according to the friction desired, when the screws are again tightened.

In the Duplex-Type Slide Rule, the nickel silver bars which join the two side bars of the rule are provided with setscrews moving in slots. On releasing these screws, one side piece of the rule can be shifted towards or away from the slide, to obtain the desired friction; it is clamped into place by tightening the setscrews.

Numbering of Slide Rules.

Great care has been bestowed on the numbering of our Rules to make them as clear, distinct, and as permanent as possible. We prefer not to number the subdivisions throughout, as is done on some of the printed rules. The sub numbers are not required by the adept; they are confusing and interfere with rapid and accurate reading. Should they be desired for any special purpose, we will put them on without extra charge.



MANNHEIM SLIDE RULES, K&E ADJUSTABLE.

5-INCH RULE.

4031. K & E Adjustable (Mannheim) Slide Rule, 5-in., engine divided, divisions on white facings, with "Frameless" Glass Indicator; in sewed Leather Case, with Directions....each \$ This rule is subdivided as closely as the 10-in. rule, No. 4041.

8-INCH RULE.

4035. K & E Adjustable (Mannheim) Slide Rule, 8-in., engine divided, divisions on white facings, with "Frameless" Glass Indicator; in sewed Leather Case, with Directions

This rule is subdivided as closely as the 10-inch rule, No. 4041.

10-INCH RULE.

- 4041. K & E Adjustable (Mannheim) Slide Rule, 10-in., engine divided, divisions on white facings, with "Frameless" Glass Indicator; in Case, with Directions.

16-INCH RULE.

4045. K & E Adjustable (Mannheim) Slide Rule, 16-in., engine divided, divisions on white facings, with "Frameless" Glass Indicator; in Case, with Directions . .

20-INCH RULE.

- 4051. K & E Adjustable (Mannheim) Slide Rule, 20-in., engine divided, divisions on white facings, with "Frameless" Glass Indicator; in Case, with Directions...
 - Rules 4041 F., 4045 and 4051 are divided more closely than the others. They have from 200 to 50 subdivisions between the prime numbers, while the other rules have from 100 to 20, so that reading is closer by at least one figure.
- 4052 D.L. "Frameless" Glass Indicator, with two Hairlines (instead of one). extra

do. do. but with the two Hairlines spaced to a stated ratio . . . extra

(For Indicator with Decimal Pointer, see No. 4086, page 247.)

For Magnifiers and Books on the Slide Rule, see page 247.

For Leather Cases, see page 238.

No. 4041.



POLYPHASE SLIDE RULES,

MANNHEIM TYPE

K& E ADJUSTABLE.

The Polyphase Slide Rule has, in addition to the regular scales of the Mannheim, a scale of cubes on the vertical edge of the rule and an inverted scale (CI) on the face of the slide, which scales may readily be used in conjunction with the other scales, by means of the indicator. This arrangement combines some of the features of the Duplex Rule with the regular Mannheim type.

The inverted scale enables the operator to take three factors at one setting of the slide, and to read reciprocals by means of the indicator. Such expressions as

may be read by means of the indicator, and almost any combination of three factors involving square, square root, cube and cube root, may be solved at one setting of the slide.

8-INCH RULE.

10-INCH RULES.

4053-2. Polyphase (Mannheim) Slide Rule, K & E Adjustable, 8 in., engine divided, divisions on white facings, "Frameless" Glass Indicator; in sewed Leather Case, with Directions........

4053-3. Polyphase (Mannheim) Slide Rule, K & E Adjustable, 10 in., engine divided, divisions on white facings, "Frameless" Glass Indicator; in Case, with Directions

4053-3 F. Polyphase (Mannheim) Slide Rule, like No. 4053-3, 10 in., butsubdivided as closely as the 20-in. rule

20-INCH RULE.

4053-5. Polyphase (Mannheim) Slide Rule, K & E Adjustable, 20-in., engine divided, divisions on white facings, "Frameless" Glass Indicator; in Case, with Directions

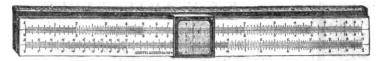
For Magnifiers and Books on the Silde Rule, see page 247.

For Leather Cases, see page 238.



FAVORITE SLIDE RULES.

MANNHEIM TYPE.



No. 4054.

- 4054. Favorite (Mannheim) Slide Rule, 10 in., divided on white facings, with glass Indicator; in Case, with Directions. each
- 4056. Favorite (Mannheim) Slide Rule, 10 in., polished boxwood, with glass Indicator; in Case, with Directions "

FOR SUB NUMBERING, SEE PAGE 235.

The Favorite Slide Rules are of the same pattern as No. 4041, but they are not adjustable. They are an improvement over the imported rules, being made of materials seasoned here and, therefore, less liable to warp or shrink.

For Magnifiers and Books on the Slide Rule, see page 247.

STUDENT'S SLIDE RULE.



No. 4058.

4058. Student's Slide Rule, (Mannheim), 10 in., transparent Xylonite Indicator, with steel spring, with Directions . . . each

The Student's Slide Rule is intended only for the use of beginners to enable them to become familiar with the slide rule without incurring the expense of obtaining the regular rule.


It is similar to our Mannheim Slide Rule. The graduations are printed on light-colored wood, and plain Directions are furnished with each rule.

CASES FOR SLIDE RULES.


Case for			. 10	16	20 in. rule
•		each :	\$		
Sewed leather Case for each \$	5	8	10	16	20 in. rule
Sewed leather Case, with		r Magnifi	ar No. 408!		
Dewed leather Case, with	•	i magnin	CI 110. 2000		
	for 5	8	10	16 .	20 in. rule
each &	}				



POLYPHASE DUPLEX SLIDE RULES, K & E ADJUSTABLE.



No. 4088-2 (front) fig. 1.



No. 4088-2 (back) fig. 2.

- 4088-2. Polyphase Duplex Slide Rule, K & E Adjustable, 8 in., engine divided, divisions on white facings, "Frameless" Glass Indicator; in sewed Leather Case, with Directions
- 4088-3. Polyphase Duplex Slide Rule, K & E Adjustable, 10 in., engine divided, divisions on white facings, "Frameless" Glass Indicator; in Case, with Directions
- 4088-5. Polyphase Duplex Slide Rule, K & E Adjustable, 20 in, engine divided, divisions on white facings, "Frameless" Glass Indicator; in Case, with Directions

The Polyphase Duplex Slide Rule is a combination of the Polyphase and the Duplex Rules, with the addition of several special scales. It is very valuable for the solution of problems involving exponentials, reciprocals and extended combinations of factors. Involved computations may be performed with a minimum number of settings, decreasing the possibility of error in reading, and reducing the time required to perform calculations. Any one of the scales may be read in connection with any other one by means of the indicator which encircles the rule.

In introducing the various changes and innovations enumerated, great care has been exercised to avoid complicating the rule, so that the Polyphase Duplex Rule can be used efficiently for the simpler problems of multiplication and division as well as for the more complicated operations encountered in the solution of various empirical formulæ.

The Polyphase Duplex is of the same pattern as the Duplex Rule, being graduated on both sides, and has our slide adjustment.

On one face (fig. 1) are the following scales:

DF, a full length D scale, folded. (The graduations begin and end approximately at the center of the rule, the scales being so placed as to bring the division 3.1416 (π) in line with both indexes of the lower D scale.)

CF, a full length C scale, folded like the DF scale.

CIF, a full length inverted folded C scale on the center line of the slide.

C, a full length regular C scale.

D, a full length regular D scale.

On the other face of the rule (fig. 2) are the following scales:

- K, a scale consisting of three complete logarithmic scales. (Used in connection with the D scale for cubes and cube roots.)
- A, two complete logarithmic scales (used in connection with the D scale for squares and square roots).
- S and T, the usual trigonometrical scales of sines and tangents.

CI, a full length C scale inverted.

D, a full length regular D scale.

L, a scale of equal parts (for finding logarithms of numbers).



LOG LOG DUPLEX SLIDE RULE, K & E ADJUSTABLE.



No. 4092.

4092. Log Log Duplex Slide Rule, K & E Adjustable, 10 in., engine divided, divisions on white facings, "Frameless"

Glass Indicator; in Case, with Directions each

The Log Log Duplex Slide Rule has, in addition to the scales of the regular Duplex slide rule, a Log Log scale, three fold, graduated from 1.01 to 22000, with which any root or power of any quantity up to 22000, may be determined by direct operation at one setting of the slide.

Exponentials generally, and the many formulæ in electrical and mechanical engineering involving fractional powers or roots, hyperbolic logarithms, etc., are readily handled with the help of this scale.

The hyperbolic or natural logarithm of a quantity with its characteristic may be read by means of the indicator without setting the slide, or may be used directly as a factor when required in any formula.

The scales are arranged as follows:

On the front face are the regular A, B, C and D scales, and a scale of sines, in the usual order.

On the reverse face there are, in the order named:

Log Log scale, in three parts,

The C scale.

The scale of tangents,

The CI scale (C Inverted),

The D scale,

The scale of equal parts.


By the arrangement of the C and CI scales on the slide with the scale of tangents between, the tangent or co-tangent of any angle from 5° 43′ to 84° 17 can be read on the slide, or used as a factor if so required.

For Magnifiers and Books on the Slide Rule, see page 247.


For Leather Cases, see page 238.



MERCHANT'S SLIDE RULE, K & E ADJUSTABLE.



Front, showing DF, CF, C and D scales.



Back, showing CI and D scales.


4095. Merchant's Slide Rule, K & E Adjustable, 10 in., Duplex Type, engine divided, divisions on white facings, K & E "Frameless" Indicator; in Case, with Directions.

.each 🛣

Especially designed for the merchant, importer, exporter, accountant, manager, mechanic, foreman, etc. By means of it, all manner of problems involving multiplication, division and proportion can be correctly solved without mental strain and in a small fraction of the time required to work them out by the usual "figuring".

For instance, rapid calculation is made possible of such problems as the following, which are of every day occurrence in office and shop: Discounts, simple and compound interest, pro-rating, converting feet into meters, pounds into kilograms, foreign moneys into U S. money, taking of a series of discounts from list prices, adding profit to costs, while dozens of equivalents are instantly shown, such as; cubic inches or feet in gallons, and vice versa; centimeters in inches, inches in yards, or feet; kilometers in miles, square centimeters in square inches, litres in cubic feet, kilograms in pounds; pounds in gallons; feet per second in miles per hour; circumference and diameter of circles.

STADIA SLIDE RULES, K & E ADJUSTABLE.



No. 4100.

The very simple Directions are printed on the rule.

This form of Stadia Slide Rule is remarkable for its simplicity. By one setting of the slide (always to the left), the horizontal distance and vertical height can be obtained at once, in every case where the Stadia rod reading and elevation of the telescope are known. The two equations thus solved are those generally used for inclined stadia measurements, viz.: Horizontal Distance — Rod reading × Cos. ²a. Vertical Height —

Rod Reading $\times \frac{\sin 2\alpha}{2}$.

The under side of the slide has a scale corresponding to the lower scale of the rule and resembling the A and B scales of the Mannheim and Duplex rules, so that the rule can be used also for ordinary slide rule computations.



SURVEYOR'S DUPLEX SLIDE RULE. K & E ADJUSTABLE.



Front.



Back. No. 4102.

The fact that all astronomical data essential to surveying, such as azimuth, time, latitude, etc., can be ascertained by means of the usual type of Transit with vertical circle but without solar attachment, while generally known, is rather seldom utilized in this country. The main reason for this surprising condition is the difficulty of computing, in the field, by spherical trigonometry, the results of observations.

The new K & E Surveyor's Slide Rule entirely eliminates this difficulty by reducing the hitherto complicated calculations to mere mechanical operations, thereby rendering the method of field astronomy with the regular Engineer's Transit extremely simple and practical.

One face is arranged for the determination of the meridian by direct solar observations; it also carries the sine and cosine scales used in computing the latitudes and departures of the course.

The other face has the usual scales A. B. CI, C and D. for all general numerical calculating, as well as two full length stadia scales for computing horizontal distances and vertical heights.

FOR LEATHER CASES FOR SLIDE RULES, see page 238.
FOR MAGNIFIERS, see page 247.

WEBB'S STADIA SLIDE RULE.



No. 4105.

4105. Webb's Stadia Slide Rule (cylindrical). each

The Webb Stadia Slide Rule is so designed that its capacity is equal to that of a straight slide rule of a length of more than four feet, but it has been compacted in a cylindrical form about 15 inches long, diameter 1½ inches.


It is, therefore, of a convenient size to carry and use in the field, thus facilitating the drawing of field maps. The desired quantities are given with a degree of accuracy which is commensurate with the probable accuracy of the observations as read, the "logarithmic unit" being 12½ inches long.

The graduations on the wooden cylinder and the metal sleeve are on paper protected by a hard transparent coating. The directions, which are very simple, are printed on the rule.



NORDELL SEWER SLIDE RULE, K & E ADJUSTABLE.

DUPLEX TYPE.

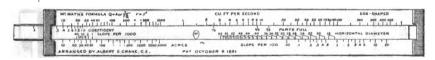


No. 4128.

4128. Nordell Sewer Slide Rule, K & E Adjustable, 20 in., Duplex type, engine divided, divisions on white facings, "Frameless" Glass Indicator; in Case, with Directions,

This slide rule is based on Kutter's formula for circular sewers. It greatly simplifies the method of determining the time of flow, and is adapted for the ready solution of problems involving sizes, capacities, drops, and velocities of sewers. The reverse face has the regular Mannheim 20 in. A, B, C and D scales for general computations.

CRANE'S SEWER SLIDE RULE.



No. 4132.

4132. Crane's Sewer Slide Rule, 10 in., printed graduations, with

Directions....each

Crane's Sewer Slide Rule is based on McMath's formula for amount of storm water and Kutter's formula for capacities; for circular sewers from 6 to 180 in. diam. and eggshaped sewers from 18 to 60 in. horizontal diameter; ratio of radii 3; 2.



THE ROYLANCE ELECTRICAL SLIDE RULE, K & E ADJUSTABLE.



No. 4133.

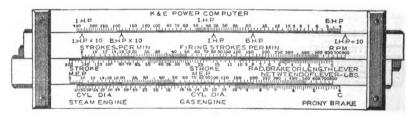
4133. Roylance Electrical Slide Rule, K & E Adjustable, 8 in., Mannheim Type, engine divided on white facings, "Frameless" Glass Indicator; in Leather Case, with Directions . . . each \$

The Roylance Electrical Slide Rule is a modification of our regular Mannheim Slide Rule No. 4035 and can be used for all the calculations made with the ordinary Slide Rule. In addition to the usual Mannheim scales it carries a series of scales or gauge marks by means of which the different properties of copper wire, such as size, conductivity, weight, etc., may be determined without the use of tables. Scales showing the carrying capacity for different kinds and sizes of wire are placed in the groove in the body of the Rule beneath the Slide. The upper row of figures shows the ampere carrying capacity of rubber covered wire; the second row, weather proof wire; third row, rubber covered cable; fourth row, weather proof cable. For the third and fourth rows, the gauge marks read hundred thousand circular mils; No. 8 reads 800,000 cm., No. 14, 1,400,000 cm., etc. These scales are also read in connection with the gauge marks by means of the indicator.

Other features embodied in the rule are the extra hair lines on the Indicator for the calculation of circular areas, the special gauge mark (746) for the conversion of Horse-power and Kilowatts, and a special set of figures giving the temperature of wire in degrees Centigrade corresponding to resistance in ohms per 1000 feet. In other respects the Slide Rule is our regular Mannheim type, and the general directions for its use may be applied.

POWER COMPUTING SLIDE RULE, K & E ADJUSTABLE.

DUPLEX TYPE



No. 4135.


4135. K&E Power Computing Slide Rule, Patented, 7½ in.,
Duplex Type, engine divided, divisions on white facings;
in sewed Leather Case, with Directions each

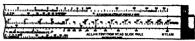
This Slide Rule is specially designed for use in computing Power and Dimensions of Steam, Gas and Oil Engines; it gives all data for finding speed, length of stroke, dimensions of cylinder, etc.

The face of the rule shown carries five series of special graduations, to be used in determining B. H. P., I. H. P., or principal Dimensions of Steam, Gas and Oil Engines of any size. On the reverse face of the Rule are engraved the A, B, C and D scales usually found on the Mannheim Slide Rule.




ALLAN FRICTION HEAD SLIDE RULE, K & E ADJUSTABLE.





Front.





Back.

No. 4142.

4142. Allan Friction Head Slide Rule, K & E Adjustable, 20 in., Duplex Type, engine divided, divisions on white facings; new K & E "Frameless" Glass Indicator; in Case, with clear and comprehensive directions, each \$ Separate copies of the Manual

This Slide Rule is offered to the engineering profession as a means whereby systems of steam and hot water heating and steam power piping may be designed to meet the growing demand for correct pipe sizing. It was made possible by an invention, protected by U. S. patent, for which we hold the exclusive manufacturing license; this invention covers an arrangement of logarithmic scales (applicable to our regular type of slide rule and having the same simplicity of operation), by means of which the relationship between five variable quantities can be determined.

As applied to the subject matter, these variables are the volume of flow, loss of pressure due to friction, diameter of pipe, velocity of flow, and the gauge pressure in steam work or temperature drop in water work. The following tabulation gives the range of information covered:

information covered:

STEAM:

VOLUME 4500 to 65,000,000 B. T. U. per hr. (Heating) 4.5 " 65,000 lbs. wgt. FRICTION .01 to 100 lbs. per sq. in. per 100 ft. pipe

DIAMETER 1/2 in. to 26 in. O. D. (Commercial sizes) VELOCITY 7 to 250 ft. per sec.

GAUGE PRESS. 1 to 10 lbs. (Heating) 50 " 250 " (Power)

WATER:

VOLUME 6500 to 100,000,000 B. T. U. per hr. (Heating) 0.65 to 10,000 gal, per, min. (Water supply)

FRICTION .01 to 100 ft. head per 100 ft. pipe

DIAMETER ½ in. to 26 in. O. D. (Commercial sizes)

VELOCITY 0.7 to 25 ft. per sec. TEMP. DROP 10 to 40 deg. F.

Unusual care has been taken to make the Manual of Instructions clear and comprehensive.

The arrangement of logarithmic scales is based on equations which, after a thorough and painstaking research of all available data, seemed to offer the best assurance of permanency and consistent results, and these equations are given in full in the Manual.

Practical examples and piping diagrams covering all applications of the principles involved are fully worked out and explained for both steam and water.

The resistance of valves, fittings, etc., is tabulated in accordance with the best available information.

The Manual fully covers the use of the rule in ordinary gravity work, as well as its application to large installations of hot water heating under forced circulation,—installations which have recently become very popular for manufacturing plants and institutions.

The rule is made in the 20 in. Duplex type only, and is provided with our new "Frameless" Glass Indicator, the steam scales being on one face and the water scales on the other.

Commercial sizes of steel and wrought iron pipe are indicated in red figures; theoretical diameters and all other figures and lettering are in black.



CHEMIST'S DUPLEX SLIDE RULE, K & E ADJUSTABLE.

	- 11	d	191	空 通	5 60 B	4	淮	11	1			ā	3	. 3	\$:		9	4		÷ ş	4:	4	ACID MALT	
	11	e3	3.0	30-7	111	4	\$1.5	4.21		1		3		3 3	3:	9	9	ž	l.	غ غ السال	92	*		
	P HILLIAND					1 1 1	-		1	1				11.1	,,,,,	12.7	1	- Personal	e projecte	- Talenda	en part	THE MA		
										9														
										F	roi	at.												
							1	CVIC	OW	2														
一种中央网络 华纳 福																								
74 -	ر <u>این اسا</u> راساسه ده	ي. چ. پي	73.2		· - 4		***		-4	4	,,,	11	. 1 .	87	-			-		•	_	Š: Jacons		
	B	day and and	and an order	in the		*******	*1**	Waller.							1.17	indu i		na pa	-	Transfer of	101	HT-M	_	
188							-										_							
										В	ac	k.										•		
	No. 4160.																							
4160.	Chei	mist																						

The Chemist's Duplex Slide Rule, designed by Dr. R. Harman Ashley, makes possible the rapid solution of problems in Stoichiometry, such as Gravimetric Analysis, Volumetric Analysis, Equivalents, Percentage Composition, Conversion Factors, Volume of Gas from a given weight of substance at different temperatures and pressures, and many other analogous problems.

Aside from the solution of the chemical problems above referred to, any arithmetical problems solvable by logarithms are readily and accurately done with a minimum number of settings.

UREA INDEX SLIDE RULE


A Slide Rule Modified for Calculation of Urea Index and Sodium Chloride Formulæ, as described in the Journal of Experimental Medicine, 1915, vol. XXII, pp. 212-236, by Franklin C. Mc Lean, Ph. D., M. D., Rockefeller Institute for Medical Research.



No. 4165.



MAGNIFIERS FOR SLIDE RULES. INDICATOR WITH DECIMAL POINTER.





No. 4085 B.

No. 4086.

- 4085 A. Magnifiers for Mannheim Slide Rules, 5 in., 8 in. . . . each \$
 4085 B. Magnifiers for the following Slide Rules: Mannheim, 10 in., 16 in., 20 in.; Polyphase, Favorite, Polyphase

The Magnifiers are mounted in a metal frame and are applied to the rule by springing them on the glass indicator. The lens is thus always in position for reading and is always in focus. The magnification is ample for even the finest graduations, the field covers the full area of the indicator, and the lines do not appear distorted. These Magnifiers cannot be used on glass indicators with two hairlines.

BOOKS ON THE SLIDE RULE.


PUBLISHED BY KEUFFEL & ESSER CO.

- The Use of the Slide Rule, a Practical Manual of Slide Rule Instruction; by Prof. Allan R. Cullimore, formerly Dean of Toledo University; 8 vo. 36 pages. Bound in Cloth . . . each \$
- 4087 B. The Mannheim and Polyphase Slide Rules (Mannheim Type); complete manual; by Wm. Cox. Bound in Paper . . . each \$
- 4087 E. The Mannheim (Polyphase) and the Duplex (Polyphase Duplex) Slide Rules; complete manual, bound together.
- 4087 D. Manual 4087 E, but in stiff linen cover. each \$

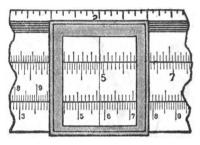


THE NEW "FRAMELESS" INDICATOR

FOR K&E SLIDE RULES.



No. 1. New Type Indicator (Never hides any figures)



No. 2. Old Type Indicator (Showing how it hides important figures)

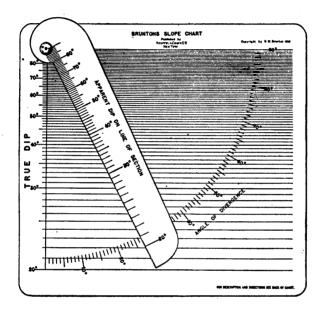
K&E adjustable Slide Rules of the Mannheim and Duplex type are now equipped with our patent "Frameless" Indicator. Every figure on the rule is clearly visible at all times, there being no side pieces to the holder of the glass indicator, and, therefore, nothing to hide any of the figures on the rule. Many times, after setting the old type Indicator or Runner, the user would find that he could not read the result because important figures were hidden by the indicator frame. The new & & E "Frameless" Indicator entirely obviates this difficulty, and vastly increases the ease and rapidity of using the Slide Rule.

"FRAMELESS" GLASS INDICATORS FOR THE FOLLOWING K & E SLIDE RULES

"FRAMELESS" GLASS INDICATORS FOR THE FOLLOWING K & E SLIDE RULES:
Complete Indicators for each Mannheim, Nos. 4031 to 4041 F. \$ Complete Indicators for Stadia, No. 4100 \$ " " 4101
Polyphase, Nos. 4053-2 to -5
"Frameless" Glass Indicator, but with two hairlines (instead of one) extra Do. but with two hairlines spaced to a stated ratio "
For glasses only (one hairline), the prices are:
For Mannheim, Nos. 4031 to 4041-F) Stadia No. 4100
Mannheim, Nos. 4045 and 4051 Stadia, No. 4101
Roylance, No. 4133 (Three Hairlines) Glass only
Polyphase Duplex, Nos. 4088-2 and -3
Polyphase Duplex, No. 4088-5 Log Log, No. 4092 Surveyor's Duplex, No. 4102 . Nordell, No. 4128 Allan Friction Head, No. 4142 Chemist's Duplex, No. 4160



BRUNTON SLOPE CHART.



4185. Brunton Slope Chart, heavy cardboard sheet 11\(^5\infty \times 11\) in., with horizontal scale from 20° to 90° ("True Dip" scale); quadrant scale, divided to degrees ("Angle of Divergence"); a swinging arm with scale from 20° to 90° on its radial edge ("Apparent Dip on Line of Section"); full Directions printed on back of Chart each \$

The Brunton Slope Chart enables the user instantly to obtain the apparent dip from the true dip, or vice versa; mechanically solving the equation: Tan C° =Cosine A° Tan B° , in which C is the apparent dip, A, the angle of divergence, and B, the true dip.

In addition to its use in the preparation of maps and geological sections, the chart is also extremely useful for giving the valley angles in hoppers, ore bins, etc.



PLANIMETERS AND INTEGRATORS.

Of all mechanical devices for computation, Planimeters and Integrators rank foremost as the most ingenious and useful aids to the modern Civil, Mechanical Mining, or Marine Engineer.

Planimeters are designed for ascertaining by a simple mechanical operation, the area of any plane surface represented by a figure drawn to any scale, such as indicator diagrams, profiles, plans, sections, etc. They are classified as Polar Planimeters and Rolling Planimeters.

The Polar Planimeter, invented by Prof. Amsler in 1856, consists of two principal parts, the tracer arm carrying the tracing point and the carriage with the measuring wheel, and the pole arm affixed to the pole around which the instrument revolves. The area of any figure is readily and accurately obtained by tracing its boundary line with the tracing point, whereupon the result is computed from the reading of the graduated measuring wheel. This original design of the Polar Planimeter has been greatly improved and perfected in the course of time, and its accuracy, utility and range have been greatly increased. As all the Polar Planimeters revolve around a fixed point, their scope is limited by the length of the arms of the instrument, which necessitates measuring large figures in sections.

The Rolling Planimeter measures by one operation figures of any length, and up to a width equal to the length of the tracer arm. It moves in a straight line, on broad and heavy rollers, and is especially adapted for measuring the area of profiles, deck-plans of ships, etc.


INTEGRATORS AND THE INTEGRAPH

ascertain the area and moments relative to any axis of any figure, by simply tracing its outline. They are an invaluable aid to Civil and Mechanical Engineers, Bridge Builders, Naval Architects, etc. They greatly facilitate the finding of the displacement, moments of stability and inertia, center of gravity, etc., of ships, the tensile strength, resistance, safe load, etc., of cables, tracks, beams and girders, contents of embankments, cuttings, etc. On the Integrators the readings are taken from recording discs. The Integraph draws automatically the integral curves, giving a graphic representation of the integration, a feature very valuable to ship builders and others as it saves the computing of these curves.

Planimeters and Integrators are so simple, that they can be used by anybody after a little practice. They soon pay for themselves through their saving of time and labor, and give more accurate results than any other method of computation.



POLAR PLANIMETERS.



No. 4210.

4210. Polar Planimeter, fixed tracer arm, improved needle pole*; with table of settings, in Case, with Manual . . . each \$

No. 4210 represents the Polar Planimeter in its simplest form. It measures up to 10 square inches in tenths and hundredths of a square inch.



No. 4212.


4212. Polar Planimeter, fixed tracer arm, improved needle pole*, with horizontal recording wheel engaging with the measuring wheel and registering its revolutions; with table of settings, in Case, with Manual each \$

The horizontal recording wheel registers 10 revolutions of the measuring wheel, so that areas of figures up to 100 square inches can be measured.

* The improvement of the needle pole consists in a counter weight attached to a bar which revolves around the pole, and counterbalances the weight of the instrument proper in any position.



RADIAL PLANIMETER.



4215. Radial Planimeter, in case, with directions, each \$

The Radial Planimenter has been designed especially for the purpose of measuring mean heights of circular diagrams with uniformly spaced ordinates. It covers a circle one and one-half to thirteen inches in diameter, thus embracing the range of the usual disc diagrams.

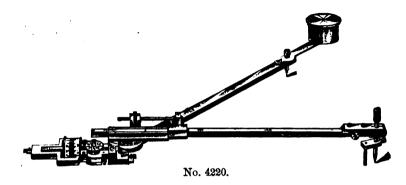
DESCRIPTION.

The Radial Planimeter consists of three principal parts, as shown in cut, namely: Center pin P, tracer arm AT and measuring wheel R. In the under surface of arm AT is a groove into which fits the head of the center pin P. Measuring wheel R revolves on an axis parallel to the tracer arm, so that if the tracer point T is moved in a radial direction, the measuring wheel will not record; but if the tracer point is moved in any other direction, the measuring wheel revolves and records. The amount of the revolution depends on the distance of the tracer point from the center and the extent of the circular movement around point P.


The amount of revolution of the measuring wheel R is indicated by means of a graduated drum firmly attached to the measuring wheel R, and a vernier. The drum is graduated into 100 parts of a revolution, while $\frac{1}{1000}$ part can be read by means of the vernier. Complete revolutions up to 10 are indicated on a small, horizontal disc, which is actuated by a worm cut into the axis of the measuring wheel.



POLAR PLANIMETERS.



4220. Polar Planimeter (Amsler's pattern), nickel silver; adjustable tracer arm about 9 in. with index marks giving settings for various ratios, and with clamp and slowmotion screw; in Case, with Manual. each \$



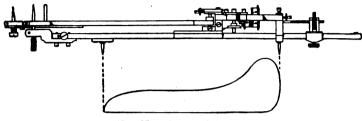
4225. Polar Planimeter (Amsler's pattern), nickel silver, similar to 4220, but with steel points with nickel silver caps (see.cut 4235, page 255) on top of bars, for rapidly finding the Mean Height of Indicator Diagrams (see next page);

in Case, with Manual. each \$



DEVICE FOR FINDING THE MEAN HEIGHT

OF INDICATOR DIAGRAMS.



(See Nos. 4225 and 4235.)


This device consists of two fine steel points, one attached to the upper side of the tracer arm, and the other to the surface of the carriage in which this arm slides.

To obtain the mean height of the diagram, hold the planimeter up-side down and adjust these points so that the distance between them coincides exactly with the length of the diagram, then clamp the arm and proceed in the usual way exactly as if the area of the diagram were sought. Instead of giving, however, the area, the setting of the tracer arm is by this means such, that the difference between the readings at the beginning and end of the operation, divided by 0.4, shows the mean height of the diagram in inches.

SCALES FOR INDICATOR DIAGRAMS.

U. S. Standard. Engine divided.





No. 4226 C.

4228 M.

4226.	Flat Boxwood Scales, 4 in., one edge beveled and divided,											
		A٠	В.	C.	D.	E.	F.	G.	н.	J.	K.	L.
	parts to inch: each \$	10	20	40	50	60	80	100	13	24	32	64
4227.	Set of 11 Scal numbered							-			set \$	

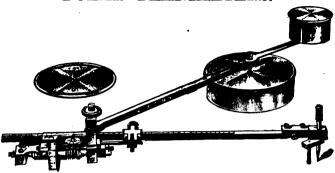
4228.	Triangula	r Boxwo	ood Scale,	3 i	n., s	six e	adg	es d	ivid	.ed,				
M	Indicator	Scales,	graduated	10.	20,	30,	40,	50,	60	parts	to	in.,	each	\$
N	.,		- "	20	40	50	60	80	100	66	"	"	66	

N.	"	"	44	20, 40, 50, 60, 80, 100	"	"	"
0.	"	"	"	10, 15, 25, 30, 40, 70	"		"
P.	"	"	"	10, 20, 25, 60, 80, 100	"	"	"
R.	44	"	44	12, 24, 32, 64, 40, 60	"	"	44

Indicator Scales with other graduations made to order.



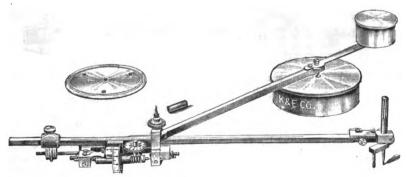
POLAR PLANIMETERS.



No. 4230.

4230. Improved Polar Planimeter, nickel silver, adjustable tracer arm about 8½ in., fully graduated, with vernier and clamp with slow-motion screw; ball pole, pole weight and balancing weight; with Testing Disc and table of settings for English and Metric measures; in polished mahogany Case, accommodating the instrument when set to any scale, with Manual each \$

As the tracer arm is fully graduated, very fine settings can be effected with great accuracy for any scale in U. S. Standard or any foreign measurement, and allowance can be made for the shrinkage of drawings. The tracer arm is provided with index marks for a number of scales for Inches and Metric measures. The Testing Disc greatly facilitates the rapid finding of these settings, serves to prove the accuracy of the instrument and is an aid in adjusting it. By shifting the pole weight, which is smooth underneath, the measuring wheel can be easily set to zero. The different parts of the instrument are adjustable and provided with set screws, so that corrections can be made for instrumental errors.



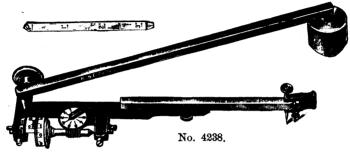
No. 4285.

The Steel Points of this instrument when not in use are protected by nickel silver caps.

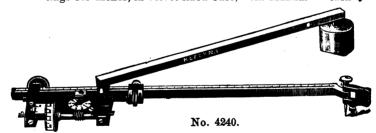


COMPENSATING PLANIMETERS.

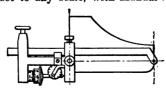
In the Compensating Planimeters Nos. 4238, 4240 and 4242, the pole arm is held in the wheel carriage of the tracer arm by a pivot which ends in a steel ball, forming a ball joint with the wheel carriage. The ball joint cannot become loose or shaky, nor is it liable to be injured in adjustment of the tracer arm or during shipment, as each part can be handled and is stored in the case separately (see cut No. 4242). This construction gives the tracer arm an angular motion of 180 degrees in either direction, and the range of the instrument is, therefore, much greater than that of the usual planimeter. By measuring a diagram with the pole on the left, and then again with the pole on the right side of the tracer arm, and taking the mean of the readings, all instrumental errors are compensated. The pole is of improved pattern, combining the advantages of the pole weight and needle pole. The tracing point has also been improved; its construction can be clearly seen in the cuts.



4238. Compensating Planimeter, nickel silver and bronzed brass, adjustable tracer arm about 63 in. provided with a short graduation (from 280 to 360); pole arm about 73 in., improved pole weight; Testing Rule and table of settings for inches; in velvet-lined Case, with Manual. each \$



4240. Compensating Planimeter, nickel silver and bronzed brass; adjustable tracer arm about 9 in., fully graduated (see note under No. 4230); pole arm about $7\frac{3}{4}$ in., improved pole weight; with provision for finding the mean height of indicator diagrams; Testing Rule and table of settings for inches; in velvet lined Case accommodating the instrument, set to any scale, with Manual each \$\\$



These Planimeters are also equipped for finding the mean height of indicator diagrams, as the tracer arm can be easily adjusted to the length of the base, by placing the tracer point at the right-hand end of the base, and sliding it in its sleeve until the other end of the base becomes visible in the center of the small opening in the pole bearing, the pole arm being removed.




COMPENSATING PLANIMETERS.



4242. Compensating Planimeter, like 4240, but with adjustable pole arm extending to about 13 in.; with Manual each \$

The adjustable Pole Arm bears index marks for the different settings furnished with the instrument, and can be adjusted so that when the instrument is used with the pole inside of a figure, the constant is a round number, 20,000, for any setting. The instrument is used in the same way with the pole inside as with the pole outside, and by tracing the figure with the pole on the right and on the left of the tracer arm (about 13 inches) and taking the mean of the readings, large areas can be measured with great accuracy. The extensibility of the pole arm, and the great range of the tracer arm, permit of measuring very large figures with the pole outside. By reducing the length of the pole and tracer arms, the instrument can be used on a very small surface.




4246. Pantograph Polar Planimeter, nickel silver, two adjustable tracer arms with index marks for different ratios, clamp and slow motion screw to each tracer arm, with needle pole; in velvet lined Case, with Manual...each \$

This Planimeter is especially adapted for measuring very large and very small figures. The long tracer arm (about 11 in.) has a range covering a 38 in, diameter circle and is used for measuring large figures. It is adjusted to the required scale, and the figure is traced in the usual manner. During the operation the tracing point of the shorter tracer arm had better be removed.

The smaller tracer arm (about 7½ in.) is used for measuring very small figures. It is set to the proper index mark and the figure is traced by so guiding with the tracing point of the longer arm that the point of the smaller arm follows the outline. This is not at all difficult as the two tracing points travel alike. The setting of the longer tracer arm is indifferent in this case. The starting point is best taken at the tracer of the longer arm. The construction of the instrument is such, that, when the smaller tracer arm is used, a greater travel of the measuring wheel for a given area is effected; consequently the value of the wheel unit is smaller, and the result more accurate.



PRECISION DISC PLANIMETER.



4251. Precision Polar Disc Planimeter, nickel silver and brass, with aluminum paper-faced contact disc for the measuring wheel, latest construction, adjustable tracer arm 13\frac{1}{4} in. fully graduated to \frac{1}{2} millimeters, with micrometer screw to vernier reading to \frac{1}{2}0 millimeter. Heavy pole weight 5\frac{3}{4} in. diameter, contact disc for measuring wheel 5\frac{1}{6} in. diameter, with testing rule and table of settings for English and Metric measures; in leather covered velvet lined Case with lock and key, with Manual . . . each \$\frac{3}{6}\$

In this instrument the motion of the measuring wheel is independent of the condition of the paper on which the measured figure is drawn, as the measuring wheel revolves by contact with the plane disc. Reliable computations can be made, therefore, on plans after they have been folded or rolled. The recording mechanism is the same as on our other large planimeters.

The instrument consists of two parts, the pole weight and the planimeter proper, connected by a ball joint at the center of the pole weight. The motion of the tracer is imparted to a pivot (under the contact disc) which engages the finely toothed rim of the pole weight, transmitting rotary motion to the contact disc. The hinged carriage can be folded back to facilitate cleaning the disc. Improved tracer point with spring, (with a support to keep it clear of the drawing, with winged handle.)



No. 4248.

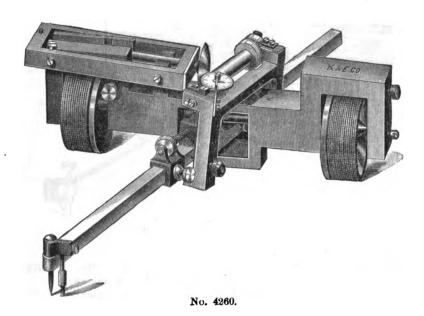


with center pin each \$

Digitized by Google




ROLLING PLANIMETERS.



The Rolling Planimeter moves on two broad rollers, from one of which motion is imparted to the recording mechanism. The measuring wheel revolves by contact with a polished sphere segment. Only the rollers and the tracer are in contact with the drawing, and the results are, therefore, not affected by irregularity of the paper. The area of a figure of any length, the width of which does not exceed the length of the extended tracer arm, can be measured in one operation.



PRECISION ROLLING DISC PLANIMETER.



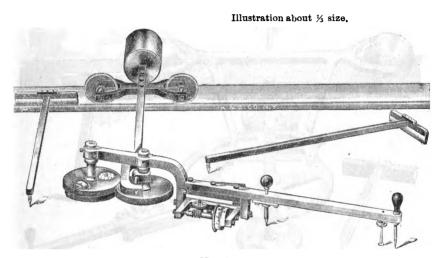
No. N 4262.

The rolling disc planimeter is a combination of the rolling sphere planimeter and the disc polar planimeter; the integration parts (sphere and cylinder) are replaced by somewhat less intricate parts (disc and roller). The maximum area that can be measured in one operation with the rolling disc planimeter is a rectangle of any desired length, width not exceeding the length of the adjusted tracer arm.

The above illustration represents the instrument about ½ actual size. The distance between the two rollers is 17 cm (6½"), so that diagrams of indicators (Wattmeters, steam-gauges etc.) up to a width of 17 cm (6½") and any desired length can be measured without the rollers touching the paper. The aluminium disc, which is covered with paper, is fixed on a vertical axis, which can be easily turned between two pivots; the small toothed wheel on the axis, engages automatically, i. e. elastically, in the gearing of the measuring roller, so that no obstruction or deviation from the rectilinear travelling of the running roller is caused owing to dust or other extraneous matter which may get in between the gearing. The measuring roller and its frame are similar to those of the disc polar planimeter; the gear wheel indicates up to 100 revolutions of the measuring roller. The tracer arm, its graduation, length and arrangement, and the values of the vernier units of the measuring roller are the same as in the rolling sphere planimeter. The handling is exactly the same as for that instrument.



AMSLER'S MECHANICAL INTEGRATORS.



No. 4270.

- 4270. Amsler's Integrator, nickel silver, with two Recording

 Mechanisms giving the Area and Moment of any figure; two

 Tracing Points, two Gauges for adjusting instrument
 to axis of moments; grooved Steel Rail 29 inches; in
 hardwood Case, with Directions each \$

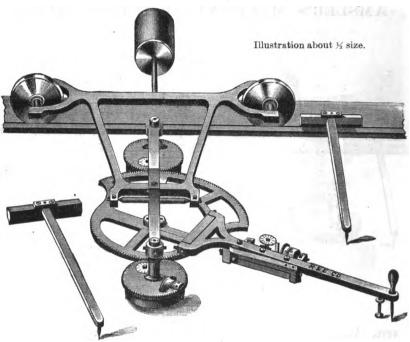
Grooved Steel Rails of other lengths furnished to order.

Integrators Nos. 4270 and 4272 give the area and moment of any figure by a simple mechanical operation. They are provided with two tracing points, for large and small figures. The one nearest to the center of rotation of the instrument effects a greater travel of the measuring wheel, consequently the area value of the wheel unit is smaller and the result more accurate. Large figures can be measured in sections. Area and moment of figures drawn to scale can be easily obtained by means of a formula furnished with each instrument.

* These Integrators are not carried in stock, and are imported to order only.



AMSLER'S MECHANICAL INTEGRATORS.



No. 4280.
4280. Amsler's Integrator, nickel silver, with three Measuring Wheels with Recording Discs giving the Area, Moment, and Moment of Inertia of any figure; two Tracing Points, two Gauges for adjusting instrument to axis of moments; instrument in hardwood Case. Grooved Steel Rail 59 in., in separate hardwood Case. With Directions each \$
*4282. Amsler's Integrator, like No. 4280, but Brass "
Integrators Nos. 4280 and 4282 are provided with a third train of recording wheels, which renders the moment of inertia of the figure measured.
Their range is: Longitudinal 50 inches Transverse 18 "
4286. Amsler's Integrator, like No. 4280, but Extra Large, nickel silver, three Tracing Points, grooved Steel Rail 78 in., each \$
*4288. Amsler's Integrator, like No. 4286, but Brass "

Integrators Nos, 4286 and 4288 are practically the same instruments as Nos. 4280 and 4282, but built on a larger scale, so that they measure proportionately larger figures by one operation.

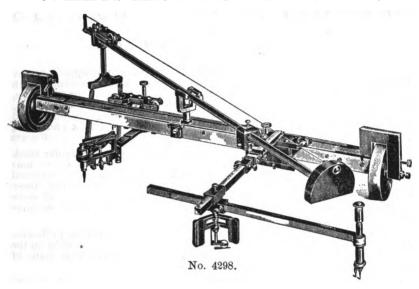
Their range is: Longitudinal......... 67 inches Transverse 26

Grooved Steel Rails of other lengths furnished to order.

* These Integrators are not carried in stock, and are imported to order only.



CORADI'S MECHANICAL INTEGRAPH.



- 4296. Coradi's Mechanical Integraph, as described under No. 4298 but lateral travel of 10.3 in., and without the device for moving the tracer point laterally. The base can be set from 1.5 to 5.2 inches. each \$

Like the Mechanical Integrators, the Integraph, in a very short time comparatively, has proved to be an aid of no small consideration to Civil and Mechanical Engineers and especially Naval Architects. While it is necessary with the integrator to compute the several curves, point by point, and to construct them by means of the computed points, the integraph directly draws the curves on the paper, thus giving a graphical representation of the integration. The operator traces the outline of the figure, i. e., the differential curve, and the pen or pencil point automatically draws the integral curve. The value of the ordinate of this integral curve can be measured off on the paper or read on a finely graduated bar. This value, multiplied by the constant furnished with the instrument, gives the area of the figure. By regarding the new curve as the differential curve of the next higher order is drawn, the ordinate of which, multiplied by the constant, gives the moment of the original diagram. By repeating this operation, the moment of inertia, moments of the 4th, 5th, etc., order can be readily found. By this means practically all problems of stability, etc., may be solved almost entirely by mechanical operations, and much labor and brain work saved.



IMPROVED

SURVEYING INSTRUMENTS

MADE BY

KEUFFEL & ESSER CO.

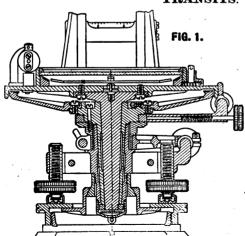
In the K & E Transits and Levels, illustrated and described in the following pages, are incorporated a number of important improvements which should be of great interest to the engineering profession. Our list, therefore, shows specific types of surveying instruments excelling in Construction, Material, Workmanship and Precision. Many of the special features enumerated can be found in our instruments only, as they are protected by a number of patents.

The instruments presented in this catalogue represent our regular stock designs, but we are prepared to carry out, so far as possible, any suggestions as to details of construction which the practical experience of our professional friends may lead them to recommend. For convenience in ordering these special instruments, we give on pages 325, etc., a detailed description of some of them, as well as of some of the accessories and attachments which we have made to order from time to time.

We take this opportunity to thank our friends in the engineering profession for their criticisms and suggestions, which have assisted us so materially in the development of our Surveying Instruments to their present high state of perfection.

The description which we give in the following pages refers particularly to our extra-fine Engineer's Transits and Levels, Nos. 5040 to 5081 and Nos. 5003 to 5027, but the construction of the more important parts, such as centers, graduations, etc., is practically the same in all of our instruments.*

TRANSITS.



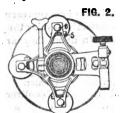
The parts of a transit upon which the accuracy of the instrument depends to the greatest extent, are the centers, with the leveling part, the plates carrying the graduations, the telescope and the spirit levels.

Centers. The centers of our transits are extra long to give stability and accuracy. They are made of metals of different hardness to reduce friction and to allow their moving upon each other with the least possible wear. The half ball joint, instead of be-

ing cast integrally with the leveling arms, forms part of a sleeve or collar which is attached to the leveling arm piece only throughout its upper half. This leaves a small annular space between this sleeve and the delicately fitted centers, effectually protecting them.



Leveling Arms (Fig. 1, Fig. 2 and Fig. 3). The Leveling piece is substantially constructed and allows ample shifting space. The arms are slotted and



equipped with tension screws (Fig. 2, 5.) both to take up the wear and to provide against binding due to sudden change of temperature. The nickel silver Leveling Screws as well as the Clamp and Tangent Screws are cut on a precision lathe, insuring a thread, which, on account of its smoothness and uniformity, gives a perfect motion and long service. The center of the half ball joint is in the plane of the feet of the leveling screws; this prevents the binding of these screws when the instrument is leveled. All clamp and tangent screws are conveniently located, well

and tangent screws are conveniently located, well protected, and out of the way. The heads of the clamp and tangent screws are differentiated so that "a touch tells".

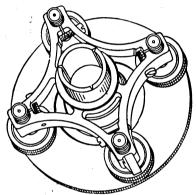
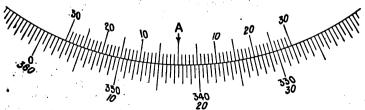


FiG. 3.

Horizontal Limb. A strip of rolled silver is inlaid in the upper surface of the horizontal limb, and into this the graduations are cut by an automatic dividing engine of our own design and construction. The uniformity and accuracy of their graduations have won for our instruments a recognized position among users of precision instruments, including many branches of the Federal and Municipal Governments, as well as scientific institutions of the highest standing.

The Limbs of Transits are graduated in various ways. The ordinary transit is usually graduated to read to single minutes, but we make and list instruments to read to 30, 20, 10 and 5 seconds, or to decimals of a degree (10ths, 50ths, 100ths of 200ths, see style G, page 268). We are also prepared to furnish to order, circles graduated centesimally (100 parts, grades, to the quadrant). The style of graduation and method of numbering the horizontal limb is shown below.



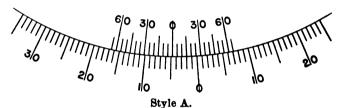
The two rows of numbers of the horizontal limb incline in opposite directions, corresponding to the direction in which the vernier reads for each row of figures.



GRADUATIONS.

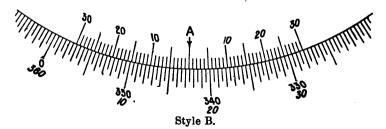
Correct and distinct graduation of the limbs and verniers is of great importance in all surveying instruments. The following illustrations represent the different styles adopted by us for our Transits and Architect's Levels; they will be found convenient in arrangement and easy to read. In detail they are as follows:

Style.	Reading of Limb.	Divisions of Limb.	}={	Divisions of Vernier	Reading of Vernier.	Kind of Vernier.
A.	Degrees	11	=	12	5 minutes	Double-direct
В.	30 minutes	29	=	80	1 "	u «
C.	20 "	89	=	40	80 seconds	"
D.	· 20 "	59		60	20 "	Folded.
E.	80 "	29	=	80	1 minute	Double-direct
F.	15 "	44	=	45	20 seconds	. 46 66
G.	15 "	49	=	50	100 degree	"



Style A represents the method of graduating the horizontal circle of our Architect's or Builder's Levels, with the corresponding vernier. This vernier, which is a double-direct vernier, reads, from the center to either extreme division (60), that part being used in which the direction of the numbering corresponds to the direction in which the limb is numbered and read. The limb is graduated to degrees, and the vernier (from 0 to 60) comprises 12 divisions; therefore, the reading of the vernier is 60 minutes + 12 = 5 minutes.

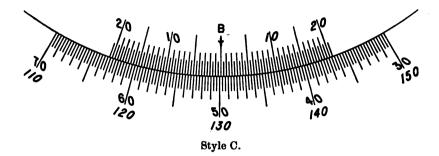
The figure reads $4^{\circ} + 40' = 4^{\circ} 40'$ from right to left.



Style B represents the usual graduation of the horizontal limb of an Engineer's Transit with its vernier. This is an ordinary double-direct vernier, reading from the center, to either extreme division (80). The limb is graduated to half degrees, and the vernier (from 0 to 80) comprises 80 divisions; therefore, the reading of the vernier is 30 minutes + 80 == 1 minute.

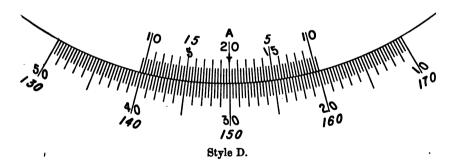
The figure reads $17^{\circ} + 25' = 17^{\circ} 25'$ from left to right, and $342^{\circ} 30' + 05' = 342^{\circ} 35'$ from right to left.





Style C represents the graduation and vernier of an Engineer's Transit having finer divisions than style B. This is also a double-direct vernier reading from the center to either extreme division (20). The limb is graduated to 20 minutes and there are 40 divisions in the vernier; consequently, the reading of the vernier is 1200 seconds + 40 = 30 seconds.

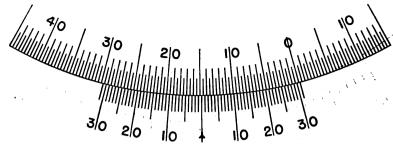
The figure reads $130^{\circ} 00' + 9' 30'' = 130^{\circ} 9' 30''$ from left to right, and $49^{\circ} 40' + 10' 80'' = 49^{\circ} 50' 80''$ from right to left.



Style D represents part of the horizontal limb, with the vernier, of an Engineer's Transit having still finer divisions than those of style C. The vernier is a folded one, reading from the center, indicated by the arrow, to either of the extreme divisions (10), and then forward in the same direction from the other extreme division (10) to the center division (20), the direction being determined by the numbering and reading of the limb. The limb is graduated to 20 minutes, while the vernier is composed of 60 equal parts; consequently, the reading of the vernier is 1200 seconds + 60 = 20 seconds.

The figure reads $149^{\circ} 40' + 17' 20'' = 149^{\circ} 57' 20''$ from left to right, and $30^{\circ} + 2' 40'' = 30^{\circ} 2' 40''$ from right to left.

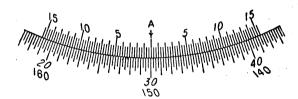




Style E.

Style E represents a portion of the vertical circle or arc of an Engineer's Transit with its double-direct vernier. The circle or arc is graduated to half degrees, and the vernier is divided into 30 equal parts; consequently, the reading of the vernier is 30 minutes + 30 = 1 minute.

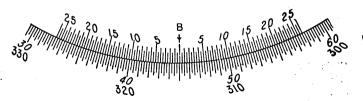
The figure reads $14^{\circ} 30' + 14' = 14^{\circ} 44'$ from right to left.



Style F.

Style F represents the graduation of the horizontal limb and vernier of an Engineer's Transit having somewhat finer divisions than style D. This is a double-direct vernier, reading from the center to either extreme division (15). The limb is graduated to 15 minutes, and there are 45 divisions in the vernier; consequently, the reading of the vernier is 900 seconds +45=20 seconds.

The figure reads $30^{\circ} + 4' 20'' = 30^{\circ} 4' 20''$ from left to right and 149° 45' + 10' 40'' = 149° 55' 40'' from right to left.



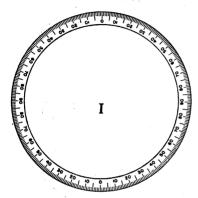
Style G.

Style G shows the method of graduating the horizontal limb and vernier to read to decimals of a degree. This vernier is a double-direct vernier, reading from the center to either extreme division (25), that part being used on which the direction of the numbering corresponds to the direction in which the limb is numbered and read. The limb is graduated to 0.25° and the vernier divided into 50 parts; consequently, the reading of the vernier is $0.25 + 50 = .005^{\circ}$ which equals $\frac{1}{500}$ th of a degree.

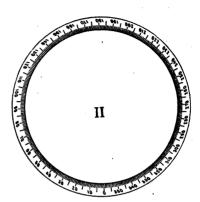
The figure reads $45^{\circ} + .055 = 45.055^{\circ}$ from left to right and $314.75^{\circ} + .195 = 314.945^{\circ}$ from right to left.



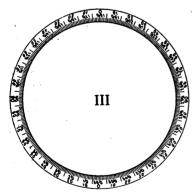
NUMBERING OF LIMBS.



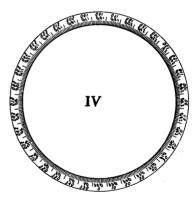
Vertical Circle, numbered in quadrants.



Horizontal Limb, numbered 0-360.



Horizontal Limb, numbered 0—360, and in quadrants.



Horizontal Limb, numbered 0 - 860, and 860-0.

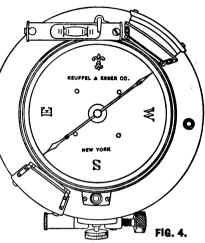
The above illustrations show some of the various methods of numbering the graduations of the horizontal and vertical limbs of transits. Unless other methods of numbering are specified in the order, we furnish our transits with the horizontal limb numbered double, in opposite directions, from 0 to 360° as in out IV, and the vertical circle numbered in quadrants as in out I, which is the method of numbering usually preferred.



Verniers of the horizontal limbs are usually placed at an angle of 30° with the telescope, thus enabling the observer to read them without changing position. The vernier glasses, to avoid parallax, are set close to the graduation, and have hinged reflectors (diffusers) which can be set at any angle.

The Compass Circle is beveled to facilitate reading, and faced with solid silver to insure the accuracy and legibility of the graduations. This circle, unless otherwise ordered, is graduated to half degrees and numbered in quadrants from 0 to 90°.

The Compass Needle has a distinctive shape, being bent upward at the ends to bring the points into closer coincidence with the graduations on the Compass Circle. It has a fine jeweled center. Comparison with needles of other construction has proven it to be of superior accuracy and sensitiveness. The north end is marked with an



arrow \longrightarrow , while the south end is weighted with a few turns of silver wire to compensate for the magnetic inclination (for the northern hemisphere). This wire can be shifted to compensate for changes in the inclination, which varies in different localities. Instruments are shipped adjusted for the inclination at New York. We adjust them free of charge for any other locality, if desired.*

Variation Plate. The setting off of the magnetic declination is effected by a graduated arc on the face of the compass box in conjunction with a vernier on the compass circle. The circle is rotated by means of a rack and capstanhead pinion conveniently located on the upper plate. For this adjustment we furnish a special non-magnetic adjusting pin of phosphor bronze; this prevents deflection of the needle, inevitable in the use of a steel pin. The capstan-head has an advantage over the ordinary thumb screw in that the variation when once set cannot be accidentally disturbed. The compasses of all our transits are provided with this improved variation plate.

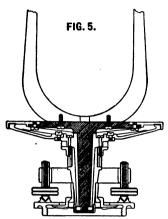
To Remove the Compass Glass: The cover glass of the compass, which is held in place by an expanding ring, fits snugly and is sealed with soft cement, to prevent the entrance of moisture. This cement offers but slight resistance in removing the glass, which can be lifted off by means of a piece of wood or paper temporarily glued or cemented to it to serve as a handle.

A-shaped Standards. Our high-grade instruments are now built (see No. 5060, pp. 292.) with a straight ribbed A-shaped standard, remarkable for both lightness and strength. In order to obtain the high degree of strength peculiar to this new standard, the hard exterior crust is not removed from the casting, and all standards of this type are furnished with "morocco" finish only.

After storing away a transit it is advisable to release the needle until it has assumed magnetic North and South; then clamp it. This tends to preserve the magnetism of the needle.



U-shaped Standards. Our transits with U-shaped Standards (Fig. 5) are



of improved patented construction. The standards are directly and rigidly mounted on the flange of the inner center and are essentially a part of it. The vital importance of this improvement is obvious, as it insures the greatest steadiness of the telescope. Standards of this type are always made with "morocco" finish.

The Vertical Circle of our transits is usually graduated to read to single minutes, although finer graduations are regularly furnished with some of the larger instruments. Peripheral graduations are regularly furnished with our Wet Mine Transit; for other instruments they may be supplied to order.

Optical Glass. Inability to procure optical glass from Europe during the World War necessitated the establishment of our own Optical Glass Plant, where we manufacture with great success the various kinds of optical glass used in our telescope lenses. We can be justly proud of our achievement in this highly scientific line of development, which won for us the fullest approval of the U. S. Government and enabled us to complete, without outside assistance, the important orders for Fire control instruments (telescopes and periscopes), which were intrusted to us by the Army and Navy.

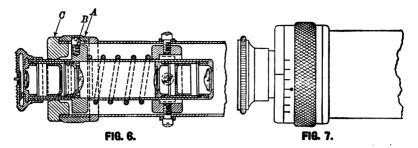
Telescope. All our telescopes are carefully designed by our optical research department to meet their specific purposes in the most effective manner. All our lenses are made of the finest optical glass, of correct index, carefully selected as free from striae and bubbles. All lenses, during manufacture and when finished, are rigidly inspected in our optical laboratory, which is equipped with the most modern apparatus for the testing of lenses and optical systems.

The magnification chosen for each instrument is that which our extensive experiments have shown to be the most practical in actual field use. We have found that excessive magnification is to be avoided, since it decreases the brightness of the image, lessens the field of view, and at the same time accentuates the vibration of the atmosphere.

The eyepieces supplied with our telescopes are either of the astronomical, (inverting) or terrestrial, (erecting) type. The terrestrial telescope shows objects in their right position, while the astronomical telescope shows the image inverted. The former is somewhat more convenient to use, but on the other hand, the latter has a clearer field. The inverting eyepiece is considerably shorter than the erecting, and allows a greater focal length for the objective, which is a great advantage, particularly for stadia work.

The cross hairs of our Preliminary Survey Transits and Builder's Transits and Levels are focused by the drawing out of the eye-piece tube. All other instruments with erecting eyepiece have our new improved focusing arrangement with resetting scale.





The construction of this improved ocular movement is shown in Figs. 6 and 7.

A is a knurled focusing ring with an inside spiral groove.

B is a screw securely attached to the eyepiece.

C is a locking collar.

Rotation of the knurled ring A, (see Fig. 6.), causes the screw B to traverse a longitudinal slot in the telescope body, and to move the eyepiece with it, to the desired position. The movement is strictly parallel to the telescope axis (in contrast to the well-known spiral movement).

To facilitate refocusing, a scale is engraved on the focusing ring with an index on the locking collar. See Fig. 7.

Stadia Hairs. The relation between the size and distance of an object and the size of its image in a telescope is given by the formula:-

$$\frac{Y^1}{Y} = \frac{f}{d} \quad , \quad or \quad d = \frac{f \cdot Y}{Y^1}$$

Y denotes the linear size of the object, Y^1 that of its image (the distance of the stadia wires in this case), f the focal length of the objective and d the distance of the object (the rod) from the first principal focal point. This point lies in front of the objective at a distance nearly equal to its focal length. To reduce the measured distance d to the true distance D from the center of the instrument, add to d a constant equal to the distance of the first principal focal point from the center of the instrument.



FIG. 8.

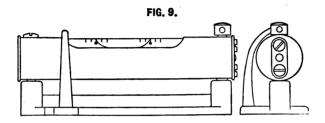
The stadia hairs in our transits are adjusted in the proportion:-

 $\frac{\mathbf{Y}^1}{f} = \frac{1}{100}$, i. e. to intercept one foot at a distance of 100 feet, or one meter

at a distance of 100 meters, etc. This proportion reduces the above formula to the simple relation $d=100\,$ Y, to which must be added the constant (C) as explained. For example, assuming the stadia reading to be 1.37, the focal length (f).62, and the distance from objective to center of the instrument .45, then the constant (C) would be equal to .62 + .45 = 1 07, and the total distance (D) would be $(100 \times 1.37) + 1.07 = 138.07$. The value of this constant which is correct for distances beyond about 100 feet, is stated on the label in the box of each instrument provided with stadia hairs.



The Level Vials (spirit levels) are of special glass made for this purpose. They are ground to a true curve and contain a very mobile fluid which will not form a sediment. Our telescope level vials are larger than those usually employed. All our level vials are graduated on the glass to 2 mm., and are of a sensitiveness in keeping with the grade of the instrument. The graduation lines on the vial are black so that they can be easily distinguished, even in poor light. The Plate Level Vials are mounted on the plates by means of bubble holders provided with a strain-proof bubble adjustment, as shown in Fig. 9.



The new adjustment consists of an annular groove in the capstan-headed adjusting screw. The end of the bubble tube is milled out to receive a small phosphor bronze plate to which is riveted a small phosphor bronze pin. At its end this pin has a radius to fit that of the groove in the adjusting screw, and a longitudinal bearing surface of $\frac{1}{16}$ ". The phosphor bronze plate, being of a springy material, maintains a constant and uniform pressure against the adjusting screw; the plate is held in position by two screws so placed that the adjustment is not affected, and the adjusting screw is not injured.

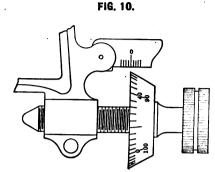
In order to avoid strain on the level mounting during adjustment of the plate level, the other end of the plate level is provided with an opening large enough to fit both the screw by which the level is attached to its base, and a phosphor-bronze spring around the screw. This spring acts as a cushion and allows considerable rocking of the plate level without strain on the mounting.

The Level Vials are ground to a proper curvature. Each is carefully tested on a level trier, to determine its sensitiveness (the angular value of one division on the vial) and uniformity of curvature.

We have found that ether filled levels are too readily affected by temperature changes, and therefore, have substituted a fluid which, while not open to that objection, meets every requirement.

It should be borne in mind that the accuracy of the results obtainable, if the instrument be well made in other respects, depends upon the sensitiveness of the level vials; results cannot be accurate if the bubble does not readily respond to the slightest change in adjustment. Coarse and sluggish level vials are easily brought into apparent adjustment, but the actual results obtained with them are very uncertain. Even when fine and sensitive vials seem to be a 'little out', the actual results are far better than those obtained with sluggish level vials which seem to indicate perfect adjustment.





The Gradienter Screw is a modification of the telescope tangent screw, so designed as to elevate or depress the line of sight in accordance with any predetermined calculation. The silvered drum attached to the head of the screw is generally divided into 50 or 100 parts and the pitch of the screw and the length of the clamp arm so calculated that one unit of division on the screw head represents τ_{10}^{\dagger} foot vertically at a horizontal distance of 100 feet. A graduated bar opposite the graduations on the drum indicates the number of complete revolutions of the Gradienter Screw.

THREE LEVELING SCREWS.

The four-screw instruments are the favorites of Engineers. They are compact, easy of attachment to the tripod, and readily leveled.

Three-screw instruments, however, are beginning to find increasing favor in engineering circles, as the three-screw leveling head as now constructed by us possesses many distinct advantages. Our three-screw transits have shifting plate and can be as readily mounted upon the tripod as the four screw instruments; moreover a higher degree of accuracy is attainable with three leveling screws than with four.

In the operation of these three-screw instruments it is necessary to manipulate only two of the leveling screws; the third acts as a fulcrum. One plate level is brought parallel to two screws; the other plate level will then be at right angles to them. Both plate levels are then leveled at once by turning one of the screws to which the first plate level is parallel and the screw which is at right angles to this plate level; the adjustment of the plate levels is then checked in the same manner as with a four leveling-screw instrument: i. e. the instrument is revolved 180° to determine whether the bubbles come back to the center.

A higher degree of accuracy is secured because the wider base of the three screw system permits full advantage to be taken of the sensitiveness of the levels with which these extra-fine instruments are equipped.

The highest-class Precision Levels and Triangulation Theodolites are always furnished with three leveling screws.

MOROCCO FINISH.

All our transits and levels with the exception of our Builder's Levels and Transits and Preliminary Survey Transits are furnished with our new Morocco finish. This black finish is applied to the castings, on which the scale has been allowed to remain for the sake of adding strength. The black color of the finish tends to equalize the temperature, thus eliminating strain due to sudden temperature changes. The dull black is not glossy nor glaring in sunlight and does not hurt the eye. The Moroco finish does not wear off so easily as other finishes.



LEVELS.

Two types of levels are in general use, the Y level and the Dumpy level.

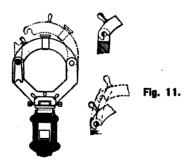
THE Y LEVEL consists of a telescope to which a long spirit level is attached.

The telescope rests on two uniformly turned collars in vertical supports, or Y's. The Y's are mounted at each end of a horizontal bar, which is firmly secured in the center to a vertical axis upon which the instrument may revolve.

The Center is made of hard bell metal, is extra long to give stability and accuracy, and is so constructed as to assure a steady and easy rotation even after long use. The Leveling Head is substantially built and its shape is such as to protect the center of the instrument from injury in case of a blow or the straining of the leveling screws. The four arms are slotted and provided with set screws to take up the wear of the leveling screws, and to provide against binding due to sudden changes of temperature. The leveling screws are very carefully cut on a precision lathe, thus insuring a thread which, on account of its smoothness and uniformity, gives long service. The shape of the leveling plate, furthermore, affords ample room to manipulate the leveling, clamp and tangent screws.

All clamp and tangent screws are conveniently located, and revolve with the telescope so that they constantly remain in the same relative position and are always equally accessible. The tangent screw is of very hard nickel silver; an opposing spring prevents lost motion.

Bar. The approximately triangular cross section of the new level bar of the Y level offers the least surface to wind pressure and accounts for the unusual stability of the instrument.



Y's. The Y's are strong and have an improved locking device (Fig. 11) instead of the usual pin bolts. They are provided with an improved stop by means of which the position of the telescope can be adjusted to have the cross hairs vertical and horizontal. This stop is adjusted by capstan-head screws and made to fold out of the way when the telescope is rotated. At the top of the inner side of the clips of the Y's is a little plunger with a spring. This plunger keeps an equal but light pressure upon the collar of the telescope. One of the Y's is capable of a slight vertical movement by means of double nuts.



The Telescopes vary from 15 to 21 inches in length. The details of their construction can be seen from the sectional view on page 332.

The Telescope has a rack and pinion movement to the objective, and our improved micrometer focusing arrangement with resetting scale for eyepiece, (see pages 271 and 272). The objective draw actuated by rack and pinion is constructed with great care and we guarantee the line of collimation to be correct for all distances.

The milled-headed focusing screw for the objective is placed on top of the telescope, conveniently accessible to either hand.

Collars. The collars on our high-grade levels are of bell metal. They are very carefully tested, to determine if they are parallel, cylindrical, and of equal diameters. Factory inspection is made on an apparatus which will detect an error of $\frac{1}{100,000}$ of an inch.

The Spirit Level attached to the telescope is long and sensitive, and its tube is of perfectly even curvature to insure equal angular value of the division unit throughout the whole length of the vial. See also page 273. The vials are graduated on the glass to 2 millimeters.

The tube is adjustable both vertically and horizontally, so that the instrument can be brought into perfect adjustment.

Precision Levels. For very accurate work we offer levels with three leveling screws, and in most cases, with inverting telescope. The three leveling screws facilitate the use of a sensitive bubble. The wider base gives greater rigidity and steadiness to the instrument. The inverting telescope renders the image more brilliant and, therefore, produces better definition. Through these advantages the accuracy of the result is enhanced.

For our three-screw Precision Levels, see page 284. For the Precision Level of the U.S. C. and G.S. pattern we use iron and steel wherever possible, as these materials have a lower coefficient of expansion and are more durable than any composition metal.

THE DUMPY LEVEL consists of fewer parts than the Y level, and is very compact, so that it is less liable to derangement in case of accident.

Telescope, spirit level, clamp and tangent screw, and leveling base are similar to those described for the Y level.

The tubular bar of the Dumpy level gives the instrument unusual rigidity and compactness, and at the same time effectually protects the level vial against accidental breakage and sudden temperature changes. The adjustment of the vial is accomplished by a single capstan-head screw beneath the bar.

BUILDER'S TRANSITS AND LEVELS.

(See pages 814, etc.)

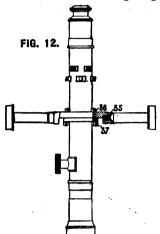
Our Builder's Transits and Levels meet the demand for well-made and durable instruments at very moderate prices. Builders and Architects will find these instruments very useful and convenient, simple to handle, and thoroughly adapted to the purposes for which they are particularly intended.



ARCHITECT'S CONVERTIBLE LEVELS.

(See pages 317, 318.)

Our Architect's Convertible Levels, through their patented arrangement, also can be used for sighting objects above or below the horizontal plane,



and for sighting vertical lines. middle of the telescope there is a bearing piece with a threaded socket at each side. into which the strong trunnions can be screwed, to form a rigid axis at right angles to the telescope. The outer ends of the trunnions have bearing surfaces which fit into the Y's like the collars of the telescope. When they rest in the Y's, the telescope can be moved in altitude, so that vertical lines may be determined, as well as horizontal angles between two points not in the same When the instrument is used as a Level, the trunnions are removed and placed in the box. Architects and Builders will find this patented arrangement very useful and well worth the extra cost.

FARM LEVELS.

These Instruments are designed for laying out parks, gardens and agricultural plots, draining, ditching, road making and similar uses which do not require the accuracy of an Engineer's Level.

PACKING OF INSTRUMENTS.

Our Levels and Transits are furnished with mahogany boxes, (except our Architect's and Farm Levels) in which they are accurately and securely fitted, and thus protected from injury. The boxes have a lock and key. Transit boxes also have safety hooks with patent catch and are provided with rubber bumpers. The boxes contain all accessories and tools specified in the description of each instrument. For sole leather carrying cases for any of our instruments, see page 328.


SHIPPING OF INSTRUMENTS.

When we ship our instruments by express we do not assume any responsibility after having delivered them to the Express Company. Their value is declared and the Express Company assumes the responsibility for the declared value including breakage, in consideration of a slightly higher rate than when the value is not declared. When instruments are shipped by freight we designate the contents of the package and the carriers assume liability for damage in transit.

NOTE. Instruments will be shipped to all points in the United States C. O. D. on approval, with privilege of three days trial. If, after three days trial, the instrument is found unsuitable, Agent will be instructed to refund money upon receipt of instrument in good condition.



EXTRA-FINE ENGINEER'S DUMPY LEVEL.





ENGINEER'S DUMPY LEVEL.

(See also general description, page 276.)

5003. Engineer's	Dumpy	Level.
------------------	-------	--------

- Telescope 18 in., achromatic terrestrial, with dust cap and sunshade.

 OBJECT GLASS 13 in., focused by improved rack and pinion movement. EYEPIECE, erecting, with improved micrometer focusing arrangement with resetting scale. MAGNIFYING POWER 28 diameters.
- Level Bar tubular in form, very strong, encasing fine spirit level.

 LEVEL VIAL graduated on the glass and ground to a sensitiveness of about 20 seconds of arc per graduation. Improved adjusting device for level vial. Very stout supports to telescope.
- Center of gun metal, carefully fitted. Center and Level Bar are cast in one piece. Improved CLAMP and TANGENT SCREW with counterspring. Tangent and Leveling Screws of nickel silver. Four leveling screws.

Morocco Finish.

Instrument	complete,	with adjus	sting pins,	waterproc	of cover, etc.,
in fine	polished	mahogany	Box and	with No.	5178 N Split
Tripod					each \$


Weight of instrument about 9 lbs. Weight of tripod about 11 lbs.

- *5003A. Engineer's Dumpy Level, like No. 5003, but with 15 in. astronomical (inverting) telescope each \$
 - *Note. Instrument No. 5003 A, made to order only.

For other Dumpy Levels, see pages 314 and 319.



ENGINEER'S Y LEVEL.





ENGINEER'S Y LEVELS.

(See also general description, page 275.)

5005.	Engi	ineer's	Y	Level.
-------	------	---------	---	--------

- Telescope 15 in., achromatic terrestrial, with dust cap and sunshade. OBJECT GLASS $1^{\rm s}_{16}$ in., focused by improved rack and pinion movement. EYEPIECE, erecting, with improved microm ter focusing arrangement with resetting scale. MAGNIFYING POWER 24 diameters. Fine SPIRIT LEVEL to telescope, graduated on the glass and ground to a sensitiveness of about 20 seconds of arc per graduation. Level tube adjustable vertically and horizontally.
- Level Bar of gun metal, improved construction, of great strength and rigidity, shaped to offer least resistance to the wind. One Y can be raised or lowered and is provided with an ADJUSTABLE HINGED STOP for placing the telescope with the cross hairs in a vertical and horizontal position. The Y's are locked by a patented arrangement dispensing with pinbolts.
- Center of hard bell metal, carefully fitted. Improved CLAMP and TANGENT SCREW with counterspring. Tangent and Leveling Screws of nickel silver. Four leveling screws.

Morocco Finish.

- Weight of instrument about 91 lbs.


Weight of tripod about 11 lbs.

- 5010. Engineer's Y Level, like No. 5005, but telescope 18 in., object glass 13 in., MAGNIFYING POWER 28 diameters, with No. 5178 N Split Tripod each 3
 - Weight of instrument about 11 lbs. Weight of tripod about 11 lbs.
- - Weight of instrument about 13 lbs. Weight of tripod about 11 lbs.



ENGINEER'S Y LEVEL.

Three Leveling Screws.





ENGINEER'S Y LEVELS.

Three Leveling Screws.

(See also general description, page 275, etc.)

5005 TA. Engineer's Y Level, as described under No. 5005, but with

15 in. astronomical (inverting) TELESCOPE, and with three leveling acrews.

Instrument complete, with extra-strong Split Tripod No. 5177 A. \$

Weight of instrument about 10 lbs.

Weight of tripod about 181 lbs.

5010 TA. Engineer's Y Level, as described under No. 5010, but with 18 in. astronomical (inverting) TELESCOPE, and with three leveling screws.

Instrument complete, with extra-strong Split Tripod No. 5177 A. \$


Weight of instrument about 111 lbs.

Weight of tripod about 131 lbs.



K&E PRECISION Y LEVEL

Three Leveling Screws.





K & E

PRECISION Y LEVEL

Three Leveling Screws.

5025. K & E Precision Y Level.

Telescope 18 in., achromatic terrestrial, with dust cap and sunshade. OBJECT GLASS 13 in., focused by improved rack and pinion movement. EYEPIECE erecting, with improved micrometer focusing arrangement with resetting scale. MAGNIFYING POWER 28 diameters. STADIA HAIRS fixed, ratio 1 100. Striding SPIRIT LEVEL to telescope, graduated on the glass and ground to a sensitiveness of about 10 seconds of arc per graduation. HINGED MIRROR, for observing level vial, mounted in aluminum.

Level Bar of gun metal, of great strength and rigidity. Within this bar is another bar rigidly attached to the center. The outer bar carrying the Y's is pivoted on the inner bar, its movement in altitude being controlled by a graduated micrometer screw and a strong counterspring. One Y, is adjustable for altitude and is provided with an adjustable HINGED STOP for placing the telescope with the cross hairs in a vertical and horizontal position. The Y's are locked by a patented arrangement dispensing with pin bolts. A circular spirit level for approximate leveling is placed at the right side of the leveling bar and may be observed by means of a reflector attached to it.

Center of steel, extra long, carefully fitted into the socket of the cast iron leveling head. Improved CLAMP and TANGENT SCREW with counterspring. Tangent and Leveling Screws of nickel silver.


Morocco Finish.

Weight of instrument about 11½ lbs. Weight of tripod about 13½ lbs.

The K & E Precision Y Level, (3 leveling screws) is of highest-grade workmanship. It has extra-ine lenses, a very sensitive spirit level and an extra-long and strong steel center. It is so constructed that the level of the telescope is constantly under immediate control of the observer. The head of the micrometer screw is graduated and reads opposite an index which registers the number of revolutions of the screw. Two full revolutions will move the crosshair to the extent of 1 foot on a rod at a distance of about 100 feet. By means of this micrometer screw delicate re-adjustment of the level can be made for each sighting and the difference in level can be read off the same as with a gradienter. A mirror, mounted above the level, enables the observer to watch the bubble from his position at the eyepiece. Where the station is frequently changed or where the ground is not firm, the Precision Level will save much time and will give closer results than a plain Y level because the level of the telescope can be corrected for each sight by means of the micrometer screw.



PRECISION LEVEL. (Made after the U. S. C. & G. Survey Level.)





PRECISION LEVEL.

Three Leveling Screws.

(Made after the U. S. C. & G. Survey Level)

5027. Precision Level, made after the U.S. C. & G. Survey Level.

Telescope 16 in., achromatic astronomical (inverting) with dustcap and sunshade, improved rack and pinion movement.

OBJECT GLASS 111 in. diameter. EYEPIECE with improved
spiral focusing arrangement. Two eyepieces; MAGNIFYING
POWER 36 and 42 diameters. STADIA HAIRS fixed, ratio 1:100.

The telescope is mounted within a tubular support, at one end
of which two pivot screws provide a horizontal axis about
which the telescope can be moved in altitude and the line of
collimation put into the horizon by means of a MICROMETER
SCREW at the other end of the tubular support. The head of
this micrometer screw is divided into 100 parts on a graduated
ring. A lever handle raises the telescope off the micrometer
screw and presses it against a spring sunk into the upper part
of the tubular support to prevent jarring the telescope while
the instrument is carried about.

Level to Telescope. The high-grade CHAMBERED level vial is placed in a recess of the telescope barrel. It is graduated on the glass and ground to a sensitiveness of about 2 seconds of are per graduation. The level is observed by means of a device mounted in a tube placed alongside the telescope. It consists of a set of prisms so arranged as to reflect the image of the bubble to the eye of the observer. The prisms are adjustable for the length of the bubble, which varies with the temperature.

A circular spirit level for approximate leveling is placed at the right-hand side of the telescope support and may be observed by means of a reflector attached to it.

Center of steel, extra long, very carefully fitted into socket of cast iron leveling head. Improved CLAMP and TANGENT SCREW with counterspring. Tangent and Leveling Screws of nickel silver.

Morocco Finish.


The level has an unusually long vertical axis, low center of gravity and small area exposed to wind pressure. These three features give it unusual stability under adverse field conditions. Stationed at the eyepiece end, the observer can easily see the bubble with his left eye at the same instant that he reads the rod through the telescope.

Instrument complete, with adjusting pins and waterproof cover, in fine polished mahogany Box and with strong Split Tripod, No. 5177A. each \$

Weight of instrument about 15 lbs. Weight of tripod about 134 lbs.



EXTRA-FINE ENGINEER'S TRANSIT.





ENGINEER'S TRANSIT.

For Synopsis of Transits, see page 324. See also general description, page 264 etc.

5040. Engineer's Transit.

Telescope 11½ in., achromatic terrestrial, with dust cap and sunshade. OBJECT GLASS 1½ in., with improved rack and pinion movement. EYEPIECE with improved micrometer focusing arrangement with resetting scale. MAGNIFYING POWER 24 diameters. STADIA HAIRS fixed, ratio 1:100. Fine SPIRIT LEVEL to Telescope, graduated on the glass and ground to a sensitiveness of about 30 seconds of arc per graduation. Improved CLAMP and TANGENT SCREW with counterspring.

Horizontal Limb 61 in. diameter, graduated on solid silver to half degrees and numbered like Fig. IV, page 269. Opposite double-direct VERNIERS at about 30° with telescope, reading to one minute. HINGED REFLECTORS. Two fine SPIRIT LEVELS graduated on the glass and ground to a sensitiveness of about 60 seconds of arc per graduation.

Compass. NEEDLE about 4½ in. COMPASS RING, beveled, graduated on solid silver to half degrees. VARIATION PLATE.

Centers, anti-friction composition, extra long and carefully fitted.

FOUR LEVELING SCREWS. SHIFTING CENTER. Improved
CLAMP and TANGENT SCREW with counterspring. Tangent
and Leveling Screws of nickel silver.

Morocco Finish.


Instrument complete with plumb bob, magnifying glass, adjusting pins, waterproof cover, etc., packed in fine polished mahogany Box, and with No. 5178 N Split Tripod. . . . each \$

Weight of instrument about 14 lbs.

Weight of tripod about 11 lbs.



EXTRA-FINE ENGINEERS' TRANSIT WITH VERTICAL ARC.





ENGINEER'S TRANSIT

WITH VERTICAL ARC.

For Synopsis of Transits, see page 324. See also general description, page 264 etc.

5050. Engineer's Transit.

Telescope 11½ in., achromatic terrestrial, with dust cap and sunshade. OBJECT GLASS 15 in. with improved rack and pinion movement. EYEPIECE with improved micrometer focusing arrangement with resetting scale. MAGNIFYING POWER 24 diameters. STADIA HAIRS fixed, ratio 1:100. Fine SPIRIT LEVEL to telescope, graduated on the glass and ground to a sensitiveness of about 30 seconds of arc per graduation. Improved CLAMP and TANGENT SCREW with counterspring.

Horizontal Limb 6½ in. diameter, graduated on solid silver to half degrees and numbered like Fig. IV, page 269. Opposite double-direct VERNIERS at about 30° with telescope, reading to one minute. HINGED REFLECTORS. Two fine SPIRIT LEVELS graduated on the glass and ground to a sensitiveness of about 60 seconds of arc per graduation.

Compass. NEEDLE about 4½ in. COMPASS RING beveled, graduated on solid silver to half degrees. VARIATION PLATE.

Vertical Arc 5 in. diameter, graduated on solid silver to half degrees, double-direct vernier reading to one minute.

Centers, anti-friction composition, extra long, and carefully fitted.

FOUR LEVELING SCREWS. SHIFTING CENTER. Improved
CLAMP and TANGENT SCREW with counterspring. Tangent
and Leveling Screws of nickel silver.

Morocco Finish.


Instrument complete, with plumb bob, magnifying glass, adjusting pins, waterproof cover etc., packed in fine polished mahogany Box and with No. 5178 N Split Tripod.

Weight of instrument about 141 lbs.

Weight of tripod about 11 lbs.



EXTRA-FINE ENGINEER'S TRANSIT.





ENGINEER'S TRANSIT

WITH VERTICAL CIRCLE.

For Synopsis of Transits, see page 824. See also general description, page 264 etc.

5060. Engineer's Transit.

Telescope 11½ in., achromatic terrestrial, with dust cap and sunshade. OBJECT GLASS 15 in. with improved rack and pinion movement. EYEPIECE with improved micrometer focusing arrangement with resetting scale. MAGNIFYING POWER 24 diameters. STADIA HAIRS fixed, ratio 1:100. Fine SPIRIT LEVEL to telescope, graduated on the glass and ground to a sensitiveness of about 30 seconds of arc per graduation. Improved CLAMP and TANGENT SCREW with counterspring.

Horizontal Limb 61 in. diameter, graduated on solid silver to half degrees and numbered like Fig. IV, page 269. Opposite double-direct VERNIERS at about 30° with telescope, reading to one minute. HINGED REFLECTORS. Two fine SPIRIT LEVELS graduated on the glass and ground to a sensitiveness of about 60 seconds of arc per graduation.

Compass. NEEDLE about 4\frac{1}{2} in. COMPASS RING, beveled, graduated on solid silver to half degrees. VARIATION PLATE.

Vertical Circle 5 in. diameter, graduated on solid silver to half degrees, double-direct VERNIER reading to one minute. GUARD to Circle.

Centers, anti-friction composition, extra long and carefully fitted.

FOUR LEVELING SCREWS. SHIFTING CENTER. Improved
CLAMP and TANGENT SCREW with counterspring. Tangent
and Leveling Screws of nickel silver.

Morocco Finish.

Instrument complete, with plumb bob, magnifying glass, adjusting pins, waterproof cover, etc., packed in fine polished mahogany Box, and with No. 5178 N Split Tripod. \$

Weight of instrument about 15 lbs.


Weight of tripod about 11 lbs.

For Stadia Circle, see page 322. For Solar Attachment, see page 312. For other graduations, see page 328.



EXTRA-FINE ENGINEER'S MOUNTAIN AND MINING TRANSIT.

Three Leveling Screws.





ENGINEER'S MOUNTAIN AND MINING TRANSIT.

Three Leveling Screws.

5070. Engineer's Mountain and Mining Transit.

Telescope 9 in., achromatic astronomical (inverting) with dust cap and sunshade. OBJECT GLASS 1½ in., with improved rack and pinion movement. EYEPIECE with spiral focusing arrangement with resetting scale, and adaptor for attaching prism. MAGNIFYING POWER 21 diameters. STADIA HAIRS fixed, ratio 1:100. Fine SPIRIT LEVEL to telescope, graduated on the glass and ground to a sensitiveness of about 30 seconds of arc per graduation. Improved CLAMP and TANGENT SCREW with counterspring. Telescope axis has center point for plumbing from overhead and is arranged to take Solar Attachment No. 5090.

Herizontal Limb 5½ in. diameter, graduated on solid silver, to 15 minutes and numbered like Fig. IV, page 269. Two opposite double-direct VERNIERS, reading to 20 seconds, placed at an angle of about 30° to the line of sight. MICRO-SCOPES to both Verniers. HINGED REFLECTORS. Two fine SPIRIT LEVELS graduated on the glass and ground to a sensitiveness of about 60 seconds of arc per graduation.

Compass. Needle about 4 in. COMPASS RING beveled, graduated on solid silver to half degrees. VARIATION PLATE.

Vertical Circle 4½ in. diameter, graduated on solid silver to 15 minutes, double-direct vernier reading to 20 seconds. MICRO-SCOPE to vernier. GUARD to Vertical Circle.

Centers, anti-friction composition, extra long and carefully fitted.

THREE LEVELING SCREWS. SHIFTING CENTER. Improved
CLAMP and TANGENT SCREW with counterspring. Tangent
and Leveling Screws of nickel silver.

Morocco Finish.


Weight of instrument about 121 lbs.

Weight of tripod about 14 lbs.

Special Extension Tripod inplace of Split Tripod extra \$

5071. Engineer's Mountain and Mining Transit, like No. 5070 but horizontal and vertical limb graduated to read to 20 seconds; without microscopes and without guard to vertical circle. . \$







ENGINEER'S MOUNTAIN AND MINING TRANSITS.

For Synopsis of Transits, see page 394. See also general description, page 264 etc.

5076. Engineer's Mountain and Mining Transit.

Telescope 9 in., achromatic terrestrial, with dust cap and sunshade. OBJECT GLASS 1\frac{1}{2} in., with improved rack and pinion movement. EYEPIECE with improved micrometer focusing arrangement with resetting scale. MAGNIFYING POWER 17 diameters. STADIA HAIRS fixed, ratio 1:100. Fine SPIRIT LEVEL to telescope, graduated on the glass and ground to a sensitiveness of about 30 seconds of arc per graduation. Improved CLAMP and TANGENT SCREW with counterspring. Telescope axis has center point for plumbing from overhead and is arranged to take Solar Attachment No. 5090.

Horizontal Limb 5½ in. diameter, graduated on solid silver to half degrees and numbered like Fig. IV, page 269. Two opposite double-direct VERNIERS at about 30° with telescope reading to one minute. HINGED REFLECTORS. Two fine SPIRIT LEVELS graduated on the glass and ground to a sensitiveness of about 60 seconds of arc per graduation.

Compass. NEEDLE about 4 in. COMPASS RING beveled, graduated on solid silver to half degrees. VARIATION PLATE.

Vertical Circle 43 in. diameter, graduated on solid silver to half degrees, double-direct vernier reading to 1 minute. GUARD to Circle.

Centers, anti-friction composition, extra long and carefully fitted.
FOUR LEVELING SCREWS. SHIFTING CENTER. Improved
CLAMP and TANGENT SCREW with counterspring. Tangent
and Leveling Screws of nickel silver.

Morocco Finish.

Instrument complete with plumb bob, magnifying glass, adjusting pins, waterproof cover, etc., packed in fine polished mahogany Box, and with No. 5178 N Split Tripod

Weight of instrument about 111 lbs.

Weight of tripod about 11 lbs.

*5074. Engineer's Mountain and Mining Transit, as described under No. 5076, but with Vertical Arc of 4½ in. diameter, graduated on solid silver to half degrees, double-direct VERNIER reading to one minute. Instrument complete with No. 5178 N Split Tripod, etc.


Weight of instrument about 11 lbs.

Weight of tripod about 11 lbs.



ENGINEER'S MINING TRANSIT.

With Interchangeable Top and Side Telescope.





ENGINEER'S MINING TRANSIT

WITH INTERCHANGEABLE TOP AND SIDE TELESCOPE.

For Synopsis of Transits, see page 824. See also general description, page 234 etc.

5076. Engineer's Mining Transit with Interchangeable Top and Side Telescope.

Telescope 9 in., achromatic terrestrial, with dust cap and sunshade.

OBJECT GLASS 1½ in., with improved rack and pinion movement. EYEPIECE with improved micrometer focusing arrangement with resetting scale. MAGNIFYING POWER 17 diameters. STADIA HAIRS fixed, ratio 1:100. Fine SPIRIT LEVEL to telescope, graduated on the glass and ground to a sensitiveness of about 30 seconds of arc per graduation. Improved CLAMP and TANGENT SCREW with counterspring.

Auxiliary Telescope 6½ in., achromatic astronomical (inverting), with dust cap. OBJECT GLASS ½ in., with improved rack and pinion movement. EYEPIECE with spiral focusing arrangement. MAGNIFYING POWER 17 diameters. This auxiliary telescope for Vertical Sighting is attachable on one end or on top of the main telescope. Detachable counter weight. The upper post on the telescope axis has center point for plumbing from overhead.

Horizontal Limb 5½ in., diameter, graduated on solid silver to half degrees and numbered like Fig. IV, page 269. Two opposite double-direct VERNIERS at about 30° with telescope reading to one minute. HINGED REFLECTORS. Two fine SPIRIT LEVELS graduated on the glass and ground to a sensitiveness of about 60 seconds of arc per graduation.

Compass. NEEDLE about 4 in. COMPASS RING beveled, graduated on solid silver to half degrees. VARIATION PLATE.

Vertical Circle 41 in. diameter, graduated on solid silver to half degrees, double-direct vernier reading to 1 minute. GUARD to Circle.

Centers, anti-friction composition, extra long and carefully fitted.

FOUR LEVELING SCREWS. SHIFTING CENTER. Improved
CLAMP and TANGENT SCREW with counterspring. Tangent
and Leveling Screws of nickel silver.

Morocco Finish.


Instrument complete with plumb bob, magnifying glass, adjusting pins, waterproof cover, etc., packed in fine polished mahogany Box, and with No. 5178 N Split Tripod

Weight of instrument about 18 lbs.

Weight of tripod about 11 lbs.



ENGINEER'S LIGHT MOUNTAIN TRANSIT.



No. 5077.



ENGINEER'S LIGHT MOUNTAIN TRANSIT.

For Synopsis of Transits, see page 324. See also general description, page 264 etc.

5077. Engineer's Light Mountain Transit.

Telescope 8 in., achromatic terrestrial with dust cap and sunshade.

OBJECT GLASS 1½ in., with improved rack and pinion movement. EYEPIECE with improved micrometer focusing arrangement with resetting scale. MAGNIFYING POWER 15 diameters. STADIA HAIRS fixed, ratio 1:100. Fine SPIRIT LEVEL to telescope, graduated on the glass and ground to a sensitiveness of about 30 seconds of arc per graduation. Improved CLAMP and TANGENT SCREW with counterspring. Telescope has center point for plumbing from overhead and is arranged to take Solar Attachment No. 5090, (page 312).

Horizontal Limb 43 in. diameter. Graduated on solid silver to half degrees and numbered like Fig. IV, page 269. Opposite double-direct VERNIERS at about 30° with telescope, reading to one minute. HINGED REFLECTORS. Two fine SPIRIT LEVELS graduated on the glass and ground to a sensitiveness of about 60 seconds of arc per graduation.

Compass. NEEDLE about 84 in. COMPASS RING beveled, graduated on solid silver to half degrees. VARIATION PLATE.

Vertical Circle 4 in. diameter, graduated on solid silver to half degrees. DOUBLE DIRECT VERNIER reading to one minute. GUARD to Circle.

Centers, anti-friction composition, extra long and carefully fitted.

FOUR LEVELING SCREWS. SHIFTING CENTER. Improved
CLAMP and TANGENT SCREW with counterspring. Tangent
and Leveling Screws of nickel silver.

Morocco Finish.


Weight of instrument about 91 lbs.

Weight of tripod about 7 lbs.

For other graduations,, see page 328.
For Solar Attachment, see page 312.
For Extension Tripod No. 5181, see page 334.



ENGINEER'S EXPEDITION TRANSIT.





ENGINEER'S EXPEDITION TRANSIT.

For Synopsis of Transits, see page 324.

5079. Engineer's Expedition Transit.

- Telescope 6½ in., achromatic astronomical, (inverting) with dust cap and sunshade. OBJECT GLASS ½ in., with improved rack and pinion movement. EYEPIECE with spiral focusing arrangement. MAGNIFYING POWER 14 diameters. STADIA HAIRS fixed, ratio 1:100. Fine SPIRIT LEVEL to telescope graduated on the glass and ground to a sensitiveness of about 35 seconds of arc per graduation. Improved CLAMP and TANGENT SCREW with counterspring.
- Horizontal Limb 4 in. diameter, graduated on solid silver to half degrees and numbered like Fig. IV, page 269. Opposite VERNIERS at 30° with telescope, reading to one minute. HINGED REFLECTORS. Two fine SPIRIT LEVELS graduated on the glass and ground to a sensitiveness of about 70 seconds of arc per graduation.
- Compass. NEEDLE about 2\frac{3}{4} in. COMPASS RING beveled, graduated on solid silver to half degrees. VARIATION PLATE.
- Vertical Circle 3½ in. diameter, graduated on solid silver to half degrees. Double-direct VERNIER reading to one minute. GUARD to Circle.
- Centers, anti-friction composition, extra long and carefully fitted.
 FOUR LEVELING SCREWS. SHIFTING CENTER. Improved
 CLAMP and TANGENT SCREW with counterspring. Tangent
 and Leveling Screws of nickel silver.

Morocco Finish.


The Expedition Transit is of the same grade and quality as our finest Engineer's transits and of corresponding accuracy; the centers are 8 in. long. It is about 8% in. high, the outer diameter of the horizontal limb is 4% in. and its packing case measures about 11x8x6 in. outside. The complete transit weighs about 4% pounds. The tripod can be extended to 59 inches and weighs about 4 pounds. With the leather-covered case for transit and Sling Case for tripod, this makes the most portable, accurate instrument for the many occasions when the combination of these features is of value.

For Mining and Light Mountain Transits, see pages 297 etc.



IMPROVED THEODOLITE.

Three Leveling Screws.





IMPROVED

TRIANGULATION THEODOLITE.

Universal Instrument Three Leveling Screws.

5081. Improved Theodolite with U-shaped Standards.

Telescope 14 in., achromatic astronomical (inverting), with dust cap and sunshade. OBJECT GLASS 1½ in. diameter with improved rack and pinion movement. TWO EYEPIECES, with spiral focusing arrangement. MAGNIFYING POWERS 24 and 32 diameters. STADIA HAIRS fixed, ratio 1:100. Fine REVERSIBLE SPIRIT LEVEL to telescope, graduated on the glass and ground to a sensitiveness of about 20 seconds of arc per graduation. STRIDING SPIRIT LEVEL to telescope axis, graduated on the glass and ground to a sensitiveness of about 20 seconds of arc per graduation. Improved CLAMP and TANGENT SCREW with counterspring.

Horizontal Limb, 8 in. diameter, graduated on solid silver to ten minutes. Opposite DOUBLE DIRECT VERNIERS at about 30° with telescope reading to ten seconds. MOUNTED MICRO-SCOPES to verniers. Two fine SPIRIT LEVELS graduated on the glass and ground to a sensitiveness of about 40 seconds of arc per graduation.

Vertical Circle, 5½ in. diameter, graduated on solid silver to fifteen minutes. Opposite DOUBLE DIRECT VERNIERS reading to twenty seconds. GUARD to Circle. MOUNTED MICROSCOPES to verniers. Improved TANGENT SCREW with counterspring to vernier.

Centers, anti-friction composition, extra long and carefully fitted.

U-shaped Standards mounted directly on flange of inner center (patented). THREE LEVELING SCREWS. SHIFTING PLATE. Improved CLAMP and TANGENT SCREW with counterspring. Tangent and Leveling Screws of nickel silver.

Morocco Finish.

Instrument complete, with plumb bob, adjusting pins, etc., packed in two fine polished mahogany Boxes, and with fine Split Tripod, No. 5177B......

Weight of instrument about 211 lbs.


Weight of tripod about 14 lbs.

Digitized by GOOGLE



K & E IMPROVED TRANSIT

With U-shaped Standards and with Compass.



No. 5085 C.



K & E

IMPROVED TRANSIT

With U-Shaped Standards and with Compass.

For Synopsis of Transits, see page 324.

*5082 C. Improved Transit with Compass.

Telescope 11½ in., achromatic terrestrial, with dust cap and sunshade. OBJECT GLASS 1½ in., with improved rack and pinion movement. EYEPIECE with improved micrometer focusing arrangement with resetting scale. MAGNIFYING POWER 24 diameters. STADIA HAIRS fixed, ratio 1:100. Fine SPIRIT LEVEL to telescope, graduated on the glass and ground to a sensitiveness of about 30 seconds of arc per graduation. Improved CLAMP and TANGENT SCREW with counterspring.

Horizontal Limb 6½ in. diameter, graduated on solid silver to half degrees and numbered like Fig. IV, page 269. Opposite double-direct VERNIERS, set at about 80° with telescope, reading to one minute. HINGED REFLECTORS. Two fine SPIRIT LEVELS graduated on the glass and ground to a sensitiveness of about 60 seconds of arc per graduation.

Compass. NEEDLE about 8 in. COMPASS RING beveled, graduated on solid silver to half degrees. VARIATION PLATE.

Centers, anti-friction composition, extra-long, and carefully fitted.
U-shaped Standards, mounted directly on flange of the inner center (patented). FOUR LEVELING SCREWS. SHIFTING CENTER. Improved CLAMP and TANGENT SCREW with counterspring. Tangent and Leveling Screws of nickel silver.

Morocco Finish.

Instrument complete with plumb bob, magnifying glass, water-proof cover, adjusting pins, etc., packed in fine polished mahogany Box, and with No. 5178 N Split Tripod \$

Weight of instrument about 15 lbs.

Weight of tripod about 11 lbs.

Weight of instrument about 15½ lbs.

Weight of tripod about 11 lbs.

Weight of instrument about 16 lbs.


Weight of tripod about 11 lbs.

*Made to order only.

Digitized by Google



EXTRA-FINE ENGINEER'S WET MINE TRANSIT.



No. 5085 W.M.



ENGINEER'S WET MINE TRANSIT.

For Synopsis of Engineer's Transits, see page 394.

This instrument is so constructed that horizontal and vertical circles are protected from mine water.

*5085 W.M. Engineer's Wet Mine Transit.

- Telescope 9 in., achromatic astronomical (inverting), with dust cap and sunshade. ORJECT GLASS 11 in with improved rack and pinion movement. EYEPIECE with spiral focusing arrangement. MAGNIFYING POWER 17 diameters STADIA HAIRS fixed, ratio 1: 100. Fine SPIRIT LEVEL to telescope, graduated on the glass and ground to a sensitiveness of about 80 seconds of arc per graduation. Improved CLAMP and TANGENT SCREW with counterspring.
- Horizontal Limb 5½ in. diameter, graduated on solid silver to half degrees and numbered like Fig. IV, page 269 Opposite VERNIERS, at about 80° with telescope, reading to one minute. HINGED REFLECTORS. Two fine SPIRIT LEVELS graduated on the glass and ground to a sensitiveness of about 60 seconds of arc per graduation.
- Vertical Circle fully encased; with PERIPHERAL GRADUATIONS, on solid silver to half degrees, reading by vernier to one minute.
- Centers, anti-friction composition, extra long, and carefully fitted.

 FOUR LEVELING SCREWS. SHIFTING CENTER. Improved

 CLAMP and TANGENT SCREW with counterspring. Tangent
 and Leveling Screws of nickel silver.


Smooth Enamei Finish.

Weight of instrument about 12 lbs. Weight of Tripod about 11 lbs.

*Made to order only.



K & E TRIANGULATION INSTRUMENT.





K&E

TRIANGULATION INSTRUMENT

For High-Class Triangulation Work.

Three Leveling Screws.

5087. Precision Theodolite for Triangulation and Repeating Angles.

Telescope 16 in. achromatic astronomical (inverting), with dust cap and sunshade. OBJECT GLASS 1 1 in., with improved rack and pinion movement. TWO EYEPIECES with spiral focusing arrangement. MAGNIFYING POWERS 24 and 38 diameters. Strong telescope axis with STEEL TRUNNIONS in wide bearings with patent locking device. Fine STRIDING SPIRIT LEVEL, in glass covered trough, graduated on the glass and ground to a sensitiveness of about 10 seconds of arc per graduation. REFLECTING MIRROR for observing spirit level. Improved CLAMP and TANGENT SCREW with counterspring.

Horizontal Limb 8 in. diameter, graduated on solid silver to five minutes. Opposite FILAR MICROMETER MICROSCOPES reading to five seconds, rigidly mounted and so adjusted that one full turn of the screw covers one division of the horizontal limb. INNER CIRCLE, for approximate setting, graduated to read by VERNIER to five minutes. Fine SPIRIT LEVEL graduated on the glass, and ground to a sensitiveness of about 40 seconds of arc per graduation.

Centers compound. Inner center STEEL. Column bearing telescope is a heavy ribbed U-shaped casting. THREE LEVELING SCREWS. Improved CLAMP and TANGENT SCREW with counterspring. Clamp and Tangent Screws of nickel silver. Leveling Screws of steel. Three foot plates for leveling screws.

Morocco Finish.

Instrument complete, with improved sunshade with reflector, plumb bob, adjusting pins, waterproof cover, etc., packed in two fine polished manogany Boxes and with very strong Split


Weight of transit about 34 lbs.

Weight of tripod about 28 lbs.

*Made to order only.



SOLAR ATTACHMENT.



5090. Solar Attachment, Bronze and Aluminum, achromatic astronomical (inverting) telescope 5½ in., object glass ¼ in., with prism and colored glass. Magnifying Power 12 diameters. Morocco-finished standard, (price includes mounting, if ordered with transit).

Transits Nos. 5070, 5071, 5076, and 5077 are provided with screws for attaching No. 5080.

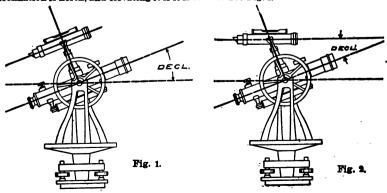
This Solar Telescope can be furnished with any of our other transits except 5079. It can also be attached to old transits at a reasonable cost.

Astronomical meridian, latitude and time may be obtained with this Solar Attachment with great accuracy by a simple operation explained below. It serves also as vertical sighting telescope, making a valuable addition for mine work, etc.

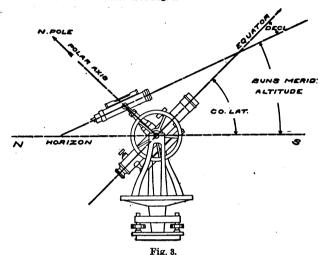
It consists of a small telescope with prism to eyepiece, mounted in a Y-shaped standard which revolves upon a vertical axis attached on top of the telescope of the transit. This small telescope, called the solar telescope, is capable of rotation in altitude and azimuth, slow motion being imparted to it in either direction by means of tangent screws. The vertical axis, called the polar axis, can be inclined to correspond with the axis of the earth's rotation by inclining the transit telescope to which it is attached, the vertical limb giving the inclination. A spirit level which surmounts the solar telescope is provided with two pointers, so placed that when the shadow of one of them falls upon the other, the sun will be in the field of view.

DIRECTIONS FOR DETERMINING THE MERIDIAN.*

1. Incline the transit telescope until the angle of declination, corrected for refraction, is indicated by the vertical circle or arc, depressing the telescope if the sun's declination is north, and elevating it if it is south. See Fig. 1.



- Bring the solar telescope into the vertical plane of the transit telescope, (without disturbing the position of the latter) and also to a horizontal position by means of its level. The two telescopes will now enclose an angle equal to the amount of the declina-tion. See Fig. 2.
- 3. Without disturbing the relative positions of the two telescopes, elevate the transit telescope and with it the solar) until the amount of the co-latitude is indicated by the vernier of the vertical circle. See Fig. 8.



4. Revolve the transit on its vertical axis, and the solar apparatus about its polar axis (taking care not to revolve either telescope on its horizontal axis) until the image of the sun is brought into the field of the solar telescope; when the sun is accurately bisected the transit telescope will be in the meridian and the compass needle will indicate the amount of its declination at the place of observation. It will of course considerably facilitate this last operation if, before commencing to revolve the two telescopes, the transit one is approximately pointed toward the south by means of the transit compass needle

transit compass needle.

DIRECTIONS FOR ASCERTAINING THE LATITUDE.*

Direct the transit telescope towards the south, incline it to an amount equal to the sun's meridian declination uncorrected for refraction, depressing the telescope if the declination is north and elevating it if it is south. Now bring the solar telescope into the vertical plane of the transit telescope and to a perfectly horizontal position by means of its level, then clamp it. A few minutes before apparent noon (the moment of the sun's culmination) bring the sun's image between the two horizontal wires of the solar telescope by moving only the transit telescope in altitude and azimuth. By means of the tangent screws of the transit, keep the sun, as it continues to rise and travel southwards, in this position relative to the cross hairs of the solar telescope. When it has ceased to rise, take the reading of the vertical arc of the transit, deduct from it the refraction due to this altitude, and the remainder is the co-latitude, which deducted from 90° gives the latitude. The position of the two telescopes is identical with that shown in Fig. 8

OBSERVATION FOR TIME.*


Having brought the two telescopes into their final positions for determining the meridian, that is the transit one in the meridian and the solar telescope bisecting the sun, revolve each one upon its horizontal axis, without disturbing the vertical axis, until they are both perfectly level. The angle formed by their respective lines of sight, which can be determined by sighting with the two telescopes upon any clearly defined distant object, and taking the difference of the respective readings of the transit horizontal limb, is the hour angle. This is then reduced to time before or after apparent noon: 1 degree of are -4 minutes of time and 1 minute of are -4 seconds of time. The time obtained by such an observation is reliable to a few seconds.

*SOLAR EPHEMERIS.

We publish annually a Solar Ephemeris, vest pocket size, containing those data from the Nautical Alimanac which are used in solar and polaris observations. Included are many other astronomical tables compiled by us for the convenience of our customers; also a treatise on the more important surveying instruments and the methods of adjusting them. We have also added a discussion of the problems of field astronomy: logarithms of numbers up to 1000; natural values of functions; logarithms of numbers up to 1000; natural values of functions to the problems of functions; trigonometric formulas, etc. This valuable and unique booklet we furnish free of charge.



ARCHITECT'S DUMPY LEVEL.



No. 5107.

5107. Architect's Dumpy Level. An excellent instrument for work which does not require very great accuracy, such as ditching, draining, road leveling, etc.

Telescope 11 in., achromatic terrestrial, with dust cap and sunshade. OBJECT GLASS 13 in., with improved rack and pinion movement. EYEPIECE with sliding adjustment for focusing cross hairs. MAGNIFYING POWER 18 diameters. SPIRIT LEVEL to telescope, graduated on the glass and ground to a sensitiveness of about 75 seconds of arc per graduation. CLAMP SCREW. FOUR LEVELING SCREWS. Gun metal finish.

Instrument complete, with metal trivet, plumb bob, etc., in strong Box, and with No. 5176 hardwood Tripod.

Weight of instrument about 3 lbs.


Weight of tripod about 61 lbs.

For Extra-fine Engineer's Dumpy Levels, see page 278. For Railroad Dumpy Level, see page 319.

We have the best facilities for repairing Surveying Instruments of any make premptly and satisfactorily.



ARCHITECT'S Y LEVEL.



No. 5110.

- 5110. Architect's or Builder's Y Level. A most serviceable and compact instrument.
 - Telescope 11 in., achromatic terrestrial, with dust cap and sunshade. OBJECT GLASS 1s in., with improved rack and pinion movement. EYEPIECE with aliding adjustment for focusing cross hairs. MAGNIFYING POWER 18 diameters. SPIRIT LEVEL to telescope, graduated on the glass and ground to a sensitiveness of about 60 seconds of arc per graduation.
 - Level Bar of gun metal. Y's fitted with patent locking arrangement dispensing with pin bolts.
 - Horizontal Limb 8 in. diameter, graduated to degrees with VERNIER reading to 5 minutes. CLAMP SCREW. FOUR LEVELING SCREWS.


Gun Metal Finish.

- Instrument complete, with metal trivet, plumb bob, adjusting pins, and directions, in strong Box and with No. 5176 hardwood Tripod. \$ Weight of instrument about 5 lbs. Weight of tripod about 6½ lbs.
- 5111. Architect's or Builder's Y Level, like No. 5110, but with improved Clamp and Tangent Screw with counterspring. \$



ARCHITECT'S Y LEVEL

WITH COMPASS.



No. 5113.

5113. Architect's or Builder's Y Level with Compass.

Telescope 11 in., achromatic terrestrial, with dust cap and sunshade. OBJECT GLASS 1s in., with improved rack and pinion movement. EYEPIECE with sliding adjustment for focusing cross hairs. MAGNIFYING POWER 18 diameters. SPIRIT LEVEL to telescope, graduated on the glass and ground to a sensitiveness of about 60 seconds of arc per graduation.

Level Bar of gun metal. Y's fitted with patent locking arrangement dispensing with pin bolts.

Compass Needle about 8 in. long. Circle divided on raised ring to degrees.

Horizontal Limb 33 in. diameter, graduated to degrees with VERNIER reading to 5 minutes. Improved CLAMP and TANGENT SCREW with counterspring. FOUR LEVELING SCREWS.


Gun Metal Finish.

Weight of instrument about 6 lbs.

Weight of tripod about 61 lbs.



ARCHITECT'S CONVERTIBLE Y LEVEL.



No. 5115. (Sighting a Horizontal Line; telescope in Y's, trunnions detached.)

5115. Architect's Convertible Y Level.

Telescope 11 in., achromatic terrestrial, with dust cap and sunshade. OBJECT GLASS 1½ in., with improved rack and pinion movement. EYEPIECE with sliding adjustment for focusing cross hairs. MAGNIFYING POWER 18 diameters. SPIRIT LEVEL to 1 lescope, graduated on the glass and ground to a sensitiveness of about 60 seconds of arc per graduation.

Level Bar of gun metal. Y's fitted with patent locking arrangement dispensing with pin bolts.

Horizontal Limb 8 in. diameter, graduated to degrees with VERNIER reading to 5 minutes. Improved CLAMP and TANGENT SCREW with counterspring. FOUR LEVELING SCREWS.

Extra Removable Axis to adapt telescope to sighting vertical lines. Gun metal finish.

Instrument complete, with metal trivet, plumb bob, directions, etc., in strong Box, and with No. 5176 hardwood Tripod. \$

Weight of instrument about 6 lbs. Weight of tripod about 61 lbs.



ARCHITECT'S CONVERTIBLE Y LEVEL WITH COMPASS.



No. 5117. (Sighting a Vertical Line; trunnions in Y's.)

5117. Architect's Convertible Y Level with Compass.

Telescope 11 in., achromatic terrestrial, with dust cap and sunshade. OBJECT GLASS 1½ in., with improved rack and pinion movement. EYEPIECE with sliding adjustment for focusing cross hairs. MAGNIFYING POWER 18 diameters. SPIRIT LEVEL to telescope, graduated on the glass and ground to a sensitiveness of about 60 seconds of arc per graduation.

Level Bar of gun metal. Y's fitted with patent locking arrangement dispensing with pin bolts.

Compass Needle about 8 in. long. Circle divided on raised ring to degrees.

Horizontal Limb 33 in. diam., divided to degrees with VERNIER reading to 5 minutes. Improved CLAMP and TANGENT SCREW with counterspring.

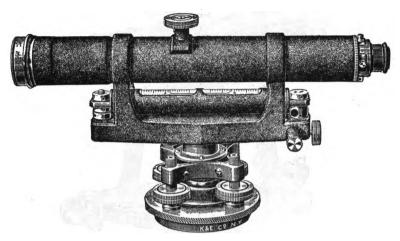
Extra Removable Axis to adapt telescope to sighting vertical lines as described on page 277. Gun metal finish.

Instrument complete, with metal trivet, plumb bob, directions, etc., in strong Box, and with No. 5176 hardwood Tripod.

Weight of instrument about 6 lbs. Weight of tripod about 61 lbs.



RAILROAD DUMPY LEVEL.



No. 5118 D.

5118D. Railroad Dumpy Level.

Telescope 12 in., achromatic astronomical (inverting), with dust cap and sunshade. OBJECT GLASS 1½ in., with improved rack and pinion movement. EYEPIECE, with spiral adjustment for focusing cross hairs. MAGNIFYING POWER 24 diameters. SPIRIT LEVEL extra long, graduated on the glass and ground to a sensitiveness of about 30 seconds of arc per graduation.

Level Bar, unique design, allowing use of spirit level of unusual length, and combining great strength and stability. Improved CLAMP and TANGENT SCREW with counterspring.

Telescope, tube of spirit level and level bar have Moroccofinish. FOUR LEVELING SCREWS.

Center of hard bell-metal, carefully fitted. Level bar and center are cast in one piece.

Instrument complete, with adjusting pins, waterproof cover, etc., in hardwood Box, and with No. 5175-1 Tripod.....

Weight of instrument about 7 lbs.

Weight of tripod about 8 lbs.



BUILDER'S TRANSITS.



5124. Builder's Transit.

Telescope 8 in., achromatic terrestrial, with dust cap and sunshade. OBJECT GLASS 1 in., with improved rack and pinion movement. EYEPIECE with sliding adjustment, for focusing cross hairs. MAGNIFYING POWER 15 diameters. Fine SPIRIT LEVEL, graduated on the glass and ground to a sensitiveness of about 60 seconds of arc per graduation. CLAMP and TANGENT SCREW with counterspring.

Horizontal Limb 5 in., graduated to half degrees, with vernier reading to single minutes. CLAMP and TANGENT SCREW. Two fine SPIRIT LEVELS graduated on the glass, and ground to a sensitiveness of about 100 seconds of arc per graduation.

Centers, anti-friction, carefully fitted. FOUR LEVELING SCREWS.
Shifting Center. CLAMP and TANGENT SCREW with counterspring.

Weight of instrument about 7 lbs. Weight of tripod about 8 lbs.

*Made to order only.



PRELIMINARY SURVEY TRANSIT.



5129 N. Preliminary Survey Transit.

Telescope 8 in., achromatic terrestrial, with dust cap and sunshade. OBJECT GLASS 1 in. with improved rack and pinion movement. EYEPIECE with sliding adjustment for focusing cross hairs. MAGNIFYING POWER 15 diameters. STADIA HAIRS fixed, ratio 1:100. Fine SPIRIT LEVEL graduated on the glass and ground to a sensitiveness of about 60 seconds of arc per graduation. CLAMP and TANGENT SCREW with counterspring.

Horizontal Limb 5 in., graduated on solid silver to half degrees, with VERNIER reading to single minutes. CLAMP and TANGENT SCREW. Two fine SPIRIT LEVELS ground to a sensitiveness of about 100 seconds of arc per graduation.

Compass. NEEDLE about 3½ in. Compass graduated on silvered ring to one degree. VARIATION PLATE.

Vertical Circle 3½ in. diameter, graduated to half degrees, reading by VERNIER to 1 minute.

Centers, anti-friction, carefully fitted. FOUR LEVELING SCREWS. SHIFTING CENTER. CLAMP and TANGENT SCREW with counterspring.

Instrument complete, with accessories and Tripod No. 5179. . . \$ Weight of transit about 8 lbs. Weight of tripod about 7 lbs.

Patent Extension Tripod No. 5181 in place of regular tripod, extra \$



TRANSITS AND LEVELS.

MADE BY

YOUNG AND SONS, Inc.

During the war, the demand for our Extra Fine Engineer's Transits and Levels was so great that we found it necessary to devote our entire manufacturing facilities to this grade of instruments and to discontinue the manufacture of our Railroad Transits and Levels.

In order to meet the demand for medium-priced Surveying Instruments, we arranged to take the output of the factory of the old-established and well known firm of Young & Sons, Inc., Philadelphia, Pa. This firm was established over a century ago and was the originator of the American Engineer's type of Transit.

These instruments will be sold exclusively by us.

While they do not possess the many refinements and exclusive features of the K. & E. Extra fine Engineer's Transits and Levels, these instruments are of simple and substantial construction and will compare favorably in accuracy and reliability with most other makes of Surveying Instruments.


For rougher railroad work and where instruments receive and must withstand hard usage, they are particularly suitable.

There are a large number of these instruments now in use throughout the country, and the reputation that they bear is excellent.



Y. & S. ENGINEER'S Y LEVEL.

Four Leveling Screws.



5. Engineer's Y Level.

Telescope 18 in., achromatic terrestrial, with dust cap and sunshade. OBJECT GLASS 1 1 in., focused by improved rack and pinion movement. EYEPIECE, erecting with spiral focusing arrangement. MAGNIFYING POWER about 28 diameters. SPIRIT LEVEL to telescope 6 in. long, graduated on the glass and ground to a sensitiveness of about 30 seconds of arc per graduation. Level tube adjustable vertically and horizontally.


Level Bar and Center of bell metal. Telescope sets low in Y's and close to the bar. A stop insures the horizontal position of the cross hairs. Improved CLAMP and TANGENT SCREW with counter spring. Black leather finish.

Triped, Head cast in one piece. Legs, open skeleton type made from one piece of hard wood. Shoes are not cast, but are made of pressed steel, forced on the legs and riveted.

Weight of Instrument about 11 lbs. Weight of Tripod about 10 lbs.



Y. & S. ENGINEER'S TRANSIT.



No. 6.



Y. & S. ENGINEER'S TRANSITS.

6 Engineer's Transit.

Telescope 11¼ in., achromatic terrestrial, with dust cap and sunshade. OBJECT GLASS 1¾ in., with improved rack and pinion movement. EYEPIECE with spiral focusing arrangement. MAGNIFYING POWER about 24 diameters. STADIA HAIRS fixed, ratio 1:100. SPIRIT LEVEL to telescope, graduated on the glass and ground to a sensitiveness of about 30 seconds of arc per graduation. Improved CLAMP and TANGENT SCREW with counterspring. Telescope has center point for plumbing from overhead.

Horizontal Limb 6½ in. diameter. Graduated on solid silver and numbered like Fig. IV, page 269. Opposite double-direct VERNIERS at about 45° with telescope, reading to one minute. REFLECTORS. Two SPIRIT LEVELS graduated on the glass and ground to a sensitiveness of about 60 seconds of arc per graduation.

Compass. NEEDLE about $4\frac{1}{16}$ in., edge bar form. COMPASS RING beveled, graduated to half degrees.

Vertical Circle 5 in. diameter, graduated on solid silver to half degrees. Double-direct VERNIER reading to one minute.

Centers, heavy, anti friction composition, extra long and carefully fitted. FOUR LEVELING SCREWS. SHIFTING CENTER. Improved CLAMP and TANGENT SCREW with counterspring.

Weight of Instrument about 18 lbs.

Weight of Tripod about 10 lbs.

 Engineer's Mountain Transit, as described under No. 6 but smaller model. Telescope 9 in., OBJECT GLASS 1 in.

Magnifying Power about 20 diameter.

Horizontal Limb 5 in. diameter.

Compass. Needle about 33 in.

Vertical Circle 4 in. diameter.


Weight of Instrument about 12 lbs.

Weight of Tripod about 8 lbs.



K&E STADIA CIRCLE.

Patented.



The K & E Patent Stadia Circle facilitates the computation of the true horizontal and vertical components of observed stadia distances. It is a modification of the regular transit circle whereby the degree graduations on two opposite segments of the vertical circle are replaced by special graduations, read by means of indexes attached to the guard.

The special graduations are so spaced as to give, directly, the percentage factors which, used as multipliers of the observed stadia distance, give the corrected horizontal and vertical components. Reading the vertical angle is unnecessary, thus eliminating reference to stadia tables, charts or the use of the Stadia Slide Rule. This greatly simplifies the taking of field notes, increases the rapidity of the work and reduces the office work to the simplest arithmetical processes.

The cut illustrates the K & E Patent Stadia Circle. The special graduations have been substituted for the regular degree graduations through a space of 60° on the right and left hand sides of the circle. This does not in any way



affect the usefulness of the circle and adds greatly to the compactness of the attachment. At the index to the left, marked "Hor", is read the percentage factor to be applied to the observed stadia distance for obtaining the horizontal component. At the index to the right, marked "Vert.", is read the percentage factor to be applied to the observed stadia distance for obtaining the vertical component.

METHOD OF USING THE K & E PATENT STADIA CIRCLE.

When the K & E Patent Stadia Circle is used on Topographical work, the notes are kept as illustrated in the following example:

			L	8		۱	Corre	ected
Sta.	Line	Bearing	Rod interval	Stadia Distance	H	V .	Horizontai	Vertical
A	A1	23°24′ W	1.64	165.2	.96	.21	158.6	34.7

After determining the bearing, it is only necessary to read the Rod Interval, Stadia Distance (S), Horizontal Correction factor (H) and Vertical Correction factor (V).

The corrected horizontal and vertical components are computed by multiplying S by H and S by V. To avoid complicating the calculations, always bring the center cross hair of the telescope to a target or mark on the rod which has been placed at instrument height before reading H and V. If this is done, the correct difference in elevation between rod and instrument is obtained directly.

Example: Suppose the observed stadia distance to be 480 feet and the telescope, when sighted on the target, to be inclined at such an angle that the reading at the Hor. index is .97 and at the Vert. index .17. Then the correct horizontal distance would be $480 \times .97 = 465.6$ ft. and the difference in elevation between rod and instrument would be $480 \times .17 = 81.6$ ft. (See illustration on previous page).

5060 S.	Transit, equipped with	the K&E Stadia	Circle	•	•	•		•	\$
5070 S .	"	"		•			•		
5071 8.	"	"		•	•				
5076 S.	u	"			•		•		
50778.	"	u			•		•	•	
5079 S .	66	"				•	•		
50 8 5 S.	· a	46						•	



SYNOPSIS OF TRANSITS.

All the transits have spirit level to telescope, and all have four leveling screws, except Nos. 5070, 5071, and 5081, which have three.

We furnish all our transit telescopes with erecting eyepieces except those marked t.

The Triangulation Theodolites Nos 5087 and 50878 are omitted in this Synopsis.

Page	No.	Tele-	Object	Magni-	Comp.	Hori	z. Limb	Vert.	Vert circle.	Weight
rage	No.	*scope,	inch.	fication.	inch.	Inch	Reads to	arc, inch.	inch.	pounds
289	5040	111	15	24	41/2	64	1 min.		• •	14
291	5050	11 <u>1</u>	15	24	41	6 1	1 "	5		141
293	5060	111	15	24	41	61	1 "		5	15
295	5070	9 †	11	21	4	5 1	20 sec.	٠.	41/2	12
295	5071	9 +	11	21	4	$5\frac{1}{2}$	30 sec.	• • •	41	12
297	*5074	9	11	17	4	51	1 min.	41		11
297	5076	9	11	17	4	5]	1 "		41	11 1
299	5076	9	11	17	4	5 <u>1</u>	1 "		41	13
801	5077	8	11	15	81	43	1 "		4	9 ₹
308	5079	61+	7 8	14	23	4	1 "	• •	81	41
305	5081	14 †	11	24 & 32		8	10 sec.		5 <u>1</u>	21 <u>1</u>
307	*50820	111	15	24	3	61	1 min.			15 l
397	50840	111	15	24	3	6}	1 "	5		15 1
307	50850	111	1,5	24	8	61	1 "		5	16
809	*5085 \	VM 9	11	17		5 }	1 "		41	12
320	5124	8	1	15		5	1 "			7
320	*5126	8	1	15	$ \dots $	5	1 "		81	$7\frac{1}{2}$
321	5129	8	1	15	31	5	1 "		81	8


^{*}Made to order only.

tindicates inverting eyepiece.



ATTACHMENTS AND SPECIAL INSTRUMENTS

FURNISHED TO ORDER.



No. 5167-41.




5167-42.

Vertical Circle with opposite Verniers and Guard, in place of regular vertical circle, . extra \$ Vertical Circle and Vernier graduated on the periphery with Guard, in place of regular vertical circle. . . extra \$



PHOTO-THEODOLITE.



The Photo-theodolite has been specially designed for the purpose of photographic surveying. Without any further auxiliary apparatus it can be used for photographic triangulating, a process technically known as Photogrametry. This method has been extensively applied in the Rocky Mountains by the U.S. and Canadian Governments.

In connection with the COMPARATOR and following the method of Stereo-Photogrametry, the use of the Photo-theodolite allows one to determine the position of hardly accessible points and to procure accurate topographic maps even in mountainous regions.

Write for booklet "Photography applied to Surveying".....



ATTACHMENTS AND PARTS

FOR K & E TRANSITS, LEVELS AND COMPASSES.

FOCUS REDUCING LENSES.

5166-1.	Focus	Reducing	Lens for	sighting	near objects	•		each	1
5166-2.	do.	do.	do.	do.	set of two lenses			. set	

The range of adjustment for focus of the telescopes of our transits and levels permits sighting objects as near as 8 to 10 times the focal length of the object glass. To sight nearer objects we furnish focus reducing lenses which are slipped over the object glass like a cap. Lens No. 5166-1 shortens the range to about 6 to 7 times the focal length of the objective and when used with the additional lens (the combination constituting No. 5166-2) the range is shortened to about 4 to 5 times the focal length of the objective.

In ordering these lenses, give the serial number of the instrument.



No. 5167-1.

	irs			.	·	· · each \$
The reflecting mirror is tube forming the sunshade, and the reflector, the mirror with it bring the opening in its side aw	rigidly moun I held in position is separate tuber yay from the su	ted on on by a st o is taken n.	a shor op. To out a	t tube, o use the	piaced e sunsi sunsha	within the hade without de turned to
5167-2. Sunshade, plain.		,				each\$
5167- 2. Sunshade, plain . 5167- 3. Object glass						·
5167- 4. Colored Glass, da	rk with Cap t	to eyepi	ece.			
5167- 5. do. do. lig	ht, " "	(ray fil	lter)			
5167- 6. Cap for object gla	188					
5167-7. do. " eveniece						
5167- 8. Clamp Screw for	horizontal lin	b, cente	er or te	elescop	e	
5167- 9. Tangent Screw for	r 46 46	" "		" -		
5167-10. Leveling Screws						
5167-11. Compass Needle a	and Center P	in				
5167-12. Cover Glass for co	ompass, with	ground	edge .			
5167-13. Cover Glass for v	ernier, with	rround e	dge			
5167-14. Steel adjusting P	ins					
5167-15. Phosphor-bronze	adjusting Pin	s non-n	nagne	tic. or	variat	ion plate)
5167-16. Combination Screen	wdriver and	Center B	Cev .			
5167-17 A. Tripod Head with						
						1
5167-17B do. do.	do.	do.				
5167-17 " "	"		"			
5167-17D " "	"	"		5175	1	
5167-18 " "	"	"	"	5176		
5167-19A. Leg for tripod N	To. 5175					
	o. 5175-1					
	os. 5177A, 51					
	To. 5179					
	To. 5180					
5167-24 A. do. " " N	To. 5181					
5167-24 B. do. " " N	To. 5182, 5188.					

When ordering Attachments and Parts, please give the serial number of the instrument. Also see list of Repair Parts for Transits and Levels, on page 330, etc. For Spirit Levels, see page 329.



ATTACHMENTS AND PARTS.

5167-25. 5167-26. 5167-27. 5167-28. 5167-29. 5167-30.	Waterproof Cover for transit or level
	CROSS AND STADIA HAIRS.
	supplied separately from instrument.
5167-31. 5167-32. 5167-33. 5167-34.	Plain Cross Hairs and Diaphragm
V	When instrument is sent to our Factory, there is an additional charge of \$ for inserting and adjusting cross or stadia hairs.
when it is these extr	following approximate prices represent the increase in cost of an instrument made to order with the attachments or modifications here listed. Applying as to a finished instrument, if they can be applied at all, may involve more consequent additional expense.
5167-40.	Guard to vertical circle extra \$
5167-41.	Vertical Circle with opposite Verniers and Guard, in
	place of regular vertical circle (see page 325)
5167-42.	Vertical Circle and Vernier graduated on the periphery, with Guard, in place of regular vertical circle (see
	page 825)
5167-42 D	Vertical Circle and Opposite Verniers graduated on the
•	periphery, with guard, in place of regular vertical
	Circle
5167-43.	Vertical Circle with fully encasing Metal Covering, with
	glass covered Vernier and ground glass Reflector, in
E107.40	place of regular vertical circle
5167-46. 5167-49.	Prism and Colored Glass with Cap to eyepiece of transit " Fixed Stadia Hairs and Diaphragm, if not regularly
0107-43.	furnished with new instrument
5167-53.	Disappearing Stadia Hairs and Diaphragm
5167-57.	Improved Tangent screw with Gradienter in place of
0.01-0.1	plain tangent screw extra \$
5167-62.	
5167-70.	Graduating horizontal limb to read to 30 seconds
5167-71.	u u u u u 20 u
5167-72.	
5167-73.	Graduating vertical circle " " " 80 "
5167-74.	« « « « « « 20 «
5167-75.	" " " " " 10 "
Graduatio	ons to read to 10 or 20 seconds should be applied only to the Extra-fine Transits.





5168. Aladdin Pocket Reading Lens, with electric lamp, fine reading glass mounted in nickelplated hinged reflector, with Tungsten 3-cell battery; in nickelplated Case fitted in neat leather Pouch . . each \$

5168 B. Renewal Battery (American Ever Ready Co., No. 751) in pasteboard box, for No. 5168

The Battery being of Standard type and make can be obtained without difficulty at any store carrying such supplies.

The Aladdin Reading Lens is intended for the use of engineers or surveyors working in dark or badly lighted places, like mines, tunnels, forests, or at night, (polar observations, etc.). It combines a small powerful electric lamp with a reflector and a reading glass, all so constructed that the fine readings of verniers of surveying instruments, graduations of tapes, etc., can be very conveniently and accurately observed in dark places. Its light is at the same time free from the danger of igniting gases, which makes it extra valuable in coal mines, etc.



SURVEYOR'S UMBRELLA.



5169. Surveyor's Umbrella. each \$

A substantially built umbrella about 5 feet in diameter with 6-ft. slip jointed staff. The staff is provided with one straight and one oblique socket for holding the umbrella in the required position. It is also provided with pointed wrought iron shoe. Metal rings to umbrella ribs, for attaching brace cords.

FINE SPIRIT LEVELS.

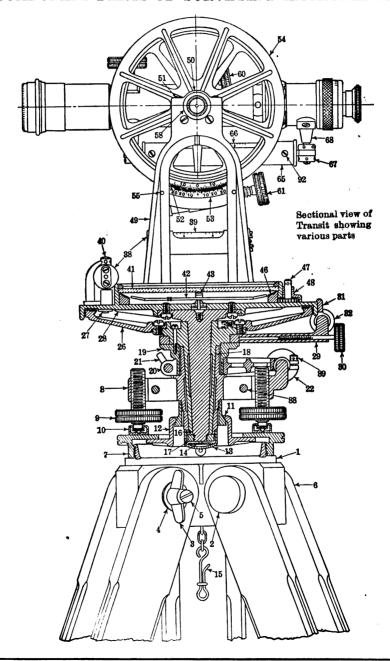
VERY SENSITIVE, GRADUATED ON THE GLASS.

Price includes mounting in tube, if tube is returned to us.

5173 A.	Fine	Spirit Levels	for	Telescope	of	15 in.	Levels			each 8	,
5173B.	66	do.	"	"	"	18, 21	in. Levels			44	
5173 C.	44	do.	"	"	"	Trans	its			. "	
5173 D.N	l. "	do.	"	. 44	"	Build	ers Transita	8			
•							and Leve	els .		"	
5173 E.	66	do.	"	Plates of	tra	nsits .				"	
5173 F.		Reversible 8									
	8	cope in place	of r	egular lev	el.					extra 🕏	,

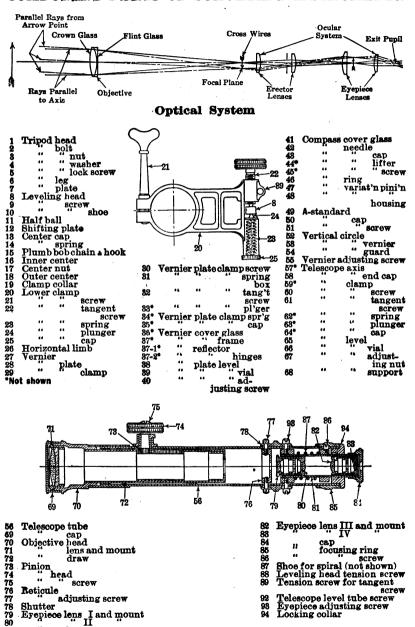


COMPONENT PARTS OF SURVEYING INSTRUMENTS.





COMPONENT PARTS OF SURVEYING INSTRUMENTS.

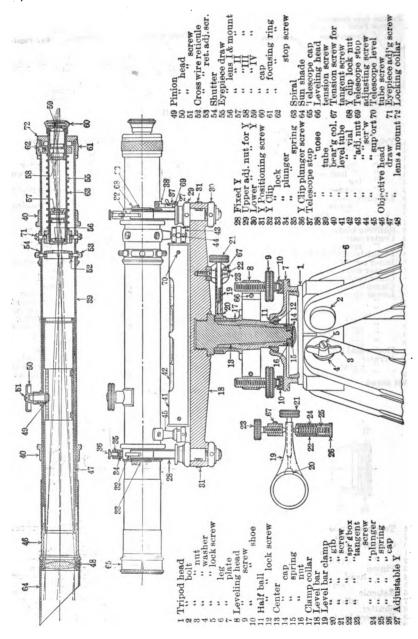


Consuit this list when ordering single parts for transits; kindly indicate serial number of instrument.

draw



COMPONENT PARTS OF SURVEYING INSTRUMENTS.



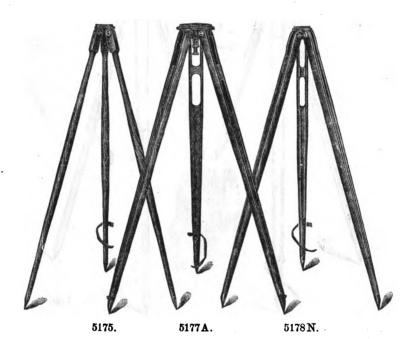
Consult this list when ordering parts for levels; kindly indicate serial number of instrument



TRIPODS

FOR

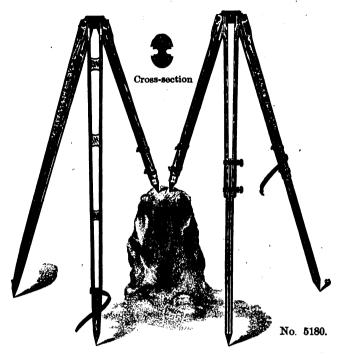
LEVELS AND TRANSITS.



5175. Hardwood Tripod for levels and transits. Weight about 10 lbs	each \$
5175-1. Hardwood Tripod similar to No. 5175, for Builder's Transits. Weight about 8 lbs	"
5176. Hardwood Tripod, similar to No. 5175, for Architect's Levels. Weight about 6½ lbs	44
5177A. Split Tripod of hardwood, for Three-Leveling-Screws levels. Weight about 13\frac{1}{2} lbs	"
51778. Split Tripod of hardwood, for Three-Leveling-Screws transits. Weight about 14 lbs	66
5178 N. Split Tripod of hardwood; for levels and transits. Weight about 10 to 13 lbs	
5179. Split Tripod for Transits No. 5077 etc., like No. 5178 N but lighter. Weight about 8 to 9 lbs	"
Split Tripods No. 5177A to 5179 are furnished with Spurs, as i	llustrated



K & E PATENT EXTENSION TRIPODS.



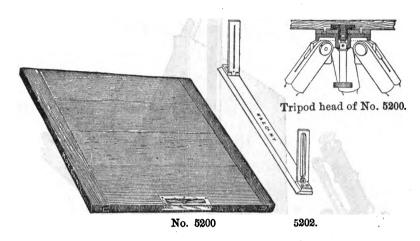
This Patent Extension Tripod combines rigidity with lightness; its manipulation is easy and its construction such that the sliding leg can neither wear loose nor bind, but will always move smoothly. The special clamps render it as steady as any solid-leg tripod, even when the legs are fully extended. The head is very firm. It is adjustable to any height between 30 and 57 inches.

5180.	Patent Extension Tripod, for levels and transits. Weight about 11 lbs	each	1
5181	Patent Extension Tripod, like No. 5180, but lighter, for Builder's Transits and for Transit No. 5077. Weight about 7 lbs	" "	
5 182.	Patent Extension Tripod, like No. 5180, but lighter, for Architect's Levels. Weight about 4½ lbs if with instrument in place of 5176, extra		
5133 .	Patent Extension Tripod, for Transit No. 5079, like No. 5182, but very light. Weight about 4 lbs For Tripods with one extension leg and two split legs, deduct from price of extension tripod	"	

Tripods with one extension leg offer nearly all the advantages of a tripod with three extension legs, when used on uneven ground, but they cannot be put up as compactly for carrying.



TRAVERSE TABLES.



- 5200. Traverse Table, simple construction, best quality, pinewood DRAWING BOARD, 15×15 in., with socket for improved metal swiveling attachment. Fine TROUGH COMPASS set flush with board, NEEDLE about 3 in., jeweled center, with stop. Graduated* BRASS ALIDADE 10½ in., beveled edge (No. 5202), with FOLDING SIGHTS (alidade in sewed leather sheath). Tripod like No. 5176, stout swiveling discs, detachable clamp screw . . . each \$\frac{1}{2}\$
- 5202. Alidade for traverse table, brass, 10½ in., graduated,* with FOLDING SIGHTS, in sewed leather Sheath...

*Unless another graduation is ordered, we graduate these alidades 40 parts to the inch.




No. N 5204.

N5204. Compass for Plane Table (trough compass), improved NEEDLE about 3 in., graduations on raised limb to degrees, covering 10 degrees each way each \$

For other plane table compasses, see pages 337, 339.







K&E PLANE TABLE.


5205. K & E Plane Table

Alidade: TELESCOPE 11½ in., achromatic terrestrial with dust cap and sunshade. OBJECT GLASS 1¼ in., with improved rack and pinion movement. EYEPIECE with spiral focusing arrangement. MAGNIFYING POWER 23 diameters. STADIA HAIRS fixed, ratio 1.100. Fine SPIRIT LEVEL to telescope graduated on the glass and ground to a sensitiveness of about 45 seconds of arc per graduation. Improved CLAMP and TANGENT SCREW with counterspring. Opposite VERTICAL ARCS, 4 in. diameter, graduated 30° each way to half degrees, with hinged vernier reading to one minute. Arc and vernier graduated on periphery. Brass ALIDADE BLADE 20 × 3 in., beveled fiducial edge.

- Compass, brass, 5×5 in. Compass graduated on raised ring to one degree. NEEDLE about 3 in., with stop Two fine SPIRIT LEVELS graduated on the glass.
- Drawing Board, white pine, thoroughly seasoned, 24×80 in., of substantial construction to prevent warping.
- Leveling Arrangement, 3 screws, improved pattern, combining lightness, strength and ease of manipulation. The part supporting the board revolves in a metal socket on a large bearing surface, is provided with improved Clamp and Tangent Screw with counterspring, and holds board perfectly rigid in all positions.
- Tripod, hardwood, split, very substantial and rigid.
- Instrument complete with plumbing arm, plumb bob, spring clips for holding paper, in strong hardwood box, with separate wooden box for board, firm hardwood Split Tripod, etc. . \$



PLANE TABLE.






PLANE TABLE.

5207. Plane Table.

- Alidade, TELESCOPE 15½ in., achromatic astronomical (inverting), with dust cap and sunshade. OBJECT GLASS 1½ in. with improved rack and pinion movement. EYEPIECE with spiral focusing arrangement. MAGNIFYING POWER 35 diameters. STADIA HAIRS fixed, ratio 1:103. To facilitate adjustment of cross hairs, telescope can be revolved on longitudinal axis. Fine SPIRIT LEVEL to telescope graduated on the glass and ground to a sensitiveness of about 30 seconds of arc per graduation. Improved CLAMP and TANGENT SCREW with counterspring. VERTICAL ARC 5 in. diameter, graduated on solid silver 30° each way to half degrees, with vernier reading to one minute. Brass ALIDADE BLADE, 3½ × 22 in., beveled fiducial edge, two fine SPIRIT LEVELS graduated on the glass. DIAGONAL SCALE on blade.
- Compass. Trough pattern, covering 20°, graduated on raised arc to half degrees. NEEDLE about 5 in., with stop. Base about $1\frac{3}{4} \times 7\frac{1}{4}$ in.
- Drawing Board, white pine, thoroughly seasoned 24×30 in., of substantial construction to prevent warping.
- Leveling Arrangement, 3 screws, improved pattern, combining lightness, strength and ease of manipulation. The part supporting the board revolves in a metal socket on a large bearing surface, is provided with improved Clamp and Tangent Screw with counterspring, and holds board perfectly rigid in all positions.
- Tripod, hardwood, split, very substantial and rigid.
- Instrument complete with plumbing arm, plumb bob, spring clips for holding paper, in strong hardwood box, with separate wooden box for board, firm hardwood Split Tripod, etc. . . \$



EXPEDITION PLANE TABLE.



N5208. Plane Table.

Alidade: TELESCOPE 7½ in., schromatic terrestrial, with dust cap and sunshade. OBJECT GLASS 1½ in., with improved rack and pinion movement. EYEPIECE, prismatic, with spiral focusing arrangement. Eyepiece designed to give a maximum field. MAGNIFYING POWER about 16 diameters. STADIA HAIRS fixed, ratio 1:100. To facilitate adjustment of cross hairs, telescope can be revolved on longitudinal axis. STRIDING SPIRIT LEVEL to telescope graduated on the glass and ground to a sensitiveness of about 60 seconds of arc per graduation. Improved CLAMP and TANGENT SCREW with gradienter and counterspring. VERTICAL ARC, 4 in. diameter graduated to half degrees with double-direct vernier reading to one minute. Reads angles of elevation to 30 degrees, and of depression to 18 degrees. TANGENT SCREW for zero setting. K & E PATENT STADIA ARC. Brass ALIDADE BLADE 11 × 2½ in., beveled fiducial edge, graduated 50 parts to the inch; circular spirit level with hermetically sealed vial. COMPASS, Trough pattern. NEEDLE about 4 in. with stop. North end of trough engraved "N".

Above packed in solid leather, velvet-lined box with shoulder straps. Box $8\frac{1}{2} \times 4 \times 11\frac{1}{2}$ in.

Weight of alidade about 31 lbs. Height of alidade 31 in.

Drawing Board, white pine, thoroughly seasoned, 18×24 in., of substantial construction to prevent warping.

Tripod, extension type, with Johnson Leveling attachment, hardwood, very substantial and rigid.

Instrument complete with board and extension Tripod, etc. . . . \$

N5208A. Alidade only, as described above each \$

N5209. Plane-Table described under No. N5208, but alidade with fixed telescope, (does not revolve on longitudinal axis,) plain arc (without K & E PATENT STADIA ARC) and without the gradienter screw, but with clamp and tangent screw. . each \$

N5209A. Alidade, only as described under No. N 5209 each \$

Each of the above alidades can successfully be used with Traverse Tables No. 5200 or 5201.



PLANE TABLE LEVELING ARRANGEMENT (after Johnson)

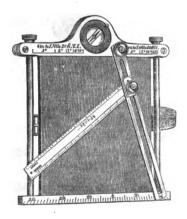


No. 5210.

(The cut shows one leg of the tripod removed, to afford a better view of the construction).

5210. Leveling arrangement (after Johnson) very simple and efficient, consists of two sphere segments movable within one another and two wing nuts, one to keep the segments in apposition, the other to clamp them. With stout split hardwood Tripod, weighing about 11 lbs.

This leveling arrangement is furnished with Plane Tables Nos. 5205 J and 5207 J.



CAVALRY SKETCHING CASE.

5212. Cavalry Sketching Case, as made by us for the U.S. Army. Board surface 63x73 in., rollers for paper with set screws, brass arm and scale, compass with scores, swiveling Handle Strap

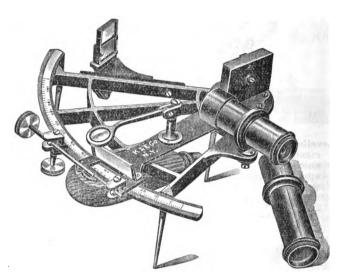
The compass is set flush, numbered at every 5° up to 180°, compass cover with notches, stop to needle. Brass Scale Arm and Scale connected by sliding block with clamp screw. Scale 7 in, graduated 3 inches to the mile and inches in 10ths. Clinometer Scale graduated to one degree. Scales of Vertical Intervals on upper cross piece. 2, 3, 4, 5 inches to the mile. Two wooden tubes, with retaining springs for 4 pencils, on back of board.

5214. Engineer's Sketching Board, as made by us for the U.S. Army. Board 12½×15 in., white pine, reinforce strips on end to prevent warping and splitting. Trough Compass 3 in. needle, set in flush with one edge. Four clamp screws for holding paper. Stamped on board: inch scale, plotting slope scales and tangent scale. Boxwood alidade, triangular, 8½ in., with plotting slope scales, inch scale: 1, 3 and 6 inches to the mile, in hundreds of yards. Threaded brass plate on reverse side of board to receive tripod bolt.

Fits on standard camera Tripod.



SEXTANTS.



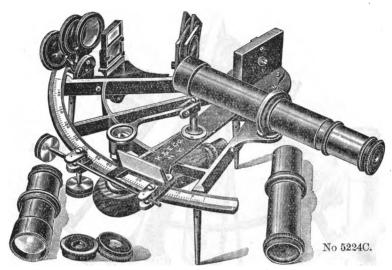
No. 5223 B.

- 5223. Sextant for Land Surveying, gun metal, measuring angles up to 130 degrees. Radius 6 in., graduated on solid silver to 20 minutes, vernier reading to 30 seconds, Clamp and Tangent Screw to vernier. Mounted reading lens. Plain sighting tube.
 - Instrument complete, with adjusting key and screw driver, in polished mahogany Case with Lock. each \$
- 5223 B. Sextant for Land Surveying, like No. 5223, with plain sighting tube and star telescope.

We have special apparatus for testing sextants of any make for eccentricity and errors of graduation, and as large manufacturers of sextants, have the best facilities for repairing these instruments.



SEXTANTS.



5224. Sextant, Mariner's, gun metal, measuring angles up to 130 degrees. Radius 6 in., graduated on solid silver to 20 minutes, vernier reading to 30 seconds, Clamp and Tangent Screw to vernier. Mounted reading lens. 1 plain sighting tube, 1 inverting telescope (power about 6 diam.), 2 neutral glasses for telescope, 7 neutral glasses to sextant.

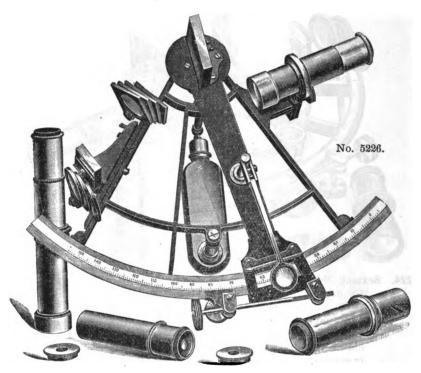
Instrument complete, with adjusting key and screw driver, in polished mahogany Case with Lock each \$

- 5224 B. Sextant, Mariner's, as described under No. 5224, but with adjustable telescope holder. Instrument complete, as above
- 5224 C. Sextant, Mariner's, gun metal, measuring angles up to 130 degrees. Radius 6 in., graduated on solid silver to 20 minutes, Vernier reading to 30 seconds, Clamp and Tangent screw to vernier. Mounted reading lens. 1 plain sighting tube, 1 inverting telescope (power about 6 diam.), 1 star telescope; 2 neutral glasses for telescope, 7 neutral glasses to sextant.
 - Instrument complete, with adjusting key and screw driver, in polished mahogany Case with Lock
- 5224 D. Sextant, Mariner's, as described under No. 5224C, but with adjustable telescope holder. Instrument complete, as above "

We have special apparatus for testing sextants of any make for eccentricity and errors of gradeation, and as large manufacturers of sextants, have the best facilities for repairing these instruments.



SEXTANTS.



5226. Sextant, high-grade, gun metal, measuring angles up to 145 degrees. Radius 6 in. Graduated on solid silver to 10 minutes, vernier reading to 10 seconds; mounted reading lens, Clamp and Tangent Screw to vernier. 1 sighting tube, 1 star telescope, inverting telescope with two eyepieces, magnifying powers 6 and 12 diam.; 7 neutral glasses to sextant, 2 neutral glasses for telescopes, adjustable telescope holder.

Instrument complete, with adjusting key and two screw-drivers, in fine polished mahogany Case with Lock . . each \$


5227. Sextant, Surveying, of gun metal, as made by us for the U.S.
Navy; measuring angles up to 145 degrees. Radius 6 in.
Graduated on solid silver to 20 minutes, vernier reading to 30 seconds; mounted reading lens, Clamp and Tangent Screw to vernier. 1 sighting tube, 1 star telescope, 1 inverting telescope, magnifying power 6 diam., 7 neutral glasses to sextant, 2 neutral glasses for telescope, adjustable telescope holder.

Instrument complete, with adjusting key and two screw-drivers, in polished mahogany Case with Lock

We have special apparatus, for testing sextants of any make for eccentricity and errors of graduation, and as large manufacturers of sextants, have the best facilities for repairing these instruments.



ARTIFICIAL HORIZONS.



5250. Mercurial Horizon, as made by us for the U. S. Navy.

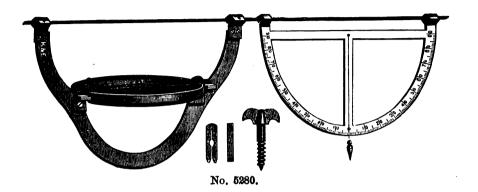
Bronzed brass roof, $3\frac{3}{4} \times 7\frac{3}{8} \times 4\frac{1}{2}$ in. high, fine plane glasses $2\frac{3}{4} \times 4\frac{1}{8}$ in., iron mercury bottle with threaded stopper and funnel top. Iron mercury trough with thread for funnel, and lip. Polished mahogany Case, with carrying strap. Complete, with Mercury



No. 5251.

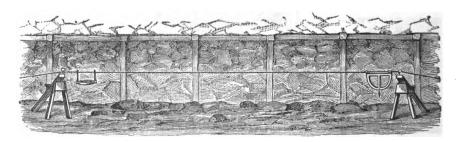


MINING COMPASS AND CLINOMETER.



5280. Mining Compass and Clinometer, Compass graduated to half degrees, suspended in a frame with hooks by a universal joint (gimbal), needle about 3 in., with stop.

Clinometer, aluminum, 7 in. diameter, graduated to half degrees, with hooks and plumb bob, screws for cord, brass stop; in chamois-lined leather Sling Case. each \$



Mining Compass and Clinometer in use.



MINING LAMP AND PLUMMET.




No. 5285.

- 5285. One Plummet, about 6½ in.; in mahogany Box with strap, each \$
- 5286. Two Plummets; in mahogany Box with strap.... pair

This is a large brass Plummet 2 in. diameter, 6½ in. long, with steel point, weight about 20 oz., mounted in gimbal with chains for suspending. The upper part is hollow, for oil, and provided with a burner, forming a lamp. The sight is taken to center of flame.

MINER'S COMPASS OR DIPPING NEEDLE.



No. 5293.

5293. Miner's Compass or Dipping Needle, 3\frac{3}{4} in., needle about


8 in., with stop, glass and morocco-finished brass
covers on both sides; with Directions....each

8



SURVEYING COMPASSES.

In Surveying Compasses the East and West lettering is reversed from its position on the map. This is because the needle is the fixed point while the compass box is revolved in directing the sights to the object observed. For instance, in sighting a point situated N. W. the needle will point N. E., but it will correctly read N. W. in accordance with the line actually sighted, because the East quadrant is marked West.



No. N 5308.

N5308. Large Surveying Compass, bronzed, graduated to half degrees, numbered in quadrants, needle about 5 in., plate 14 in., graduated sights, two spirit levels; with VARIATION PLATE reading to minutes, and outkeeper (tally register). Ball joint and socket (No. 5348-4, page 851) for Jacob staff mounting; in polished mahogany Case with handle each \$

N 5310. do.

do.

needle about 6 in., plate 16 in.,

The Surveying Compasses Nos. N5308 and N5310 represent the latest type of these instruments, which we have improved in many features.

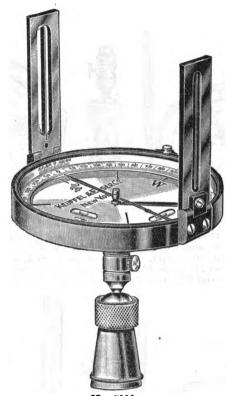
The compass box is sunk flush with the plate instead of projecting above it. The graduations, to half degrees, are on a raised ring and the needle is of our improved pattern. One of the detachable sights, the window, is graduated and provided with a sliding crosspiece for measuring vertical angles.

The variation of the needle is set off by a capstan-head pinion. The vernier of the variation are reads to minutes. With these compasses we furnish adjusting pins of phosphor bronze, which do not disturb the needle.

Nos. N 5308 and N 5310 fit on Jacob staff No. 5350 and tripod No. 5356 A.; see page 352.



SURVEYING COMPASSES.




No. 5320.

5320. Surveying Compass, with folding sights, graduated on raised ring to degrees, VARIATION PLATE, two spirit levels, ball joint and socket (No. 5348-2, page 351) for Jacob staff mounting, needle about 3½ in.; in polished mahogany Case each \$
5321A. do. do. like No. 5320, but needle about 4 in., and with fore and back sights, ball joint and socket (No. 5348-3, page 351); in polished mahogany Case.
5322A. do. do. like No. 5320, but needle about 4½ in., ring graduated to half degrees, and with fore and back sights, ball joint and socket (No. 5348-3, page 851); in polished mahogany Case
Compasses Nos. 5320 to 5322 A are well constructed, and workmanship and material are of the best. The variation of the needle is set off by a capstan-head pinion. The vernier of the variation are reads to 5 minutes. With these compasses we furnish adjusting pins of phosphor bronze which do not disturb the needle.
Sewed leather Sling Case in place of mahogany case. for Compasses 8 3½ 4 4½ in. extra each \$
Nos. 5320 to 5322A fit on Jacob staff No. 5850 and tripods Nos. 5352 and 5860.



SURVEYING COMPASSES.





5331½. Surveying Compass and Clinometer, bronzed, graduated to degrees, with folding sights ending in hooks, fiducial edge for clinometer, with ball joint and socket (No. 5348-2 F, page 351) for Jacob staff mounting, needle about 3 in.; in polished mahogany Case, each \$



5332. Surveying Compass, graduated on raised ring to degrees, with folding sights, 2 spirit levels, ball joint and socket (No. 5348-2, page 851) for Jacob staff mounting, needle about 8 in.; in mahogany Case, each \$ do. needle about 3½; in mahogany Case . . 5333. do. 5334. do. " 4 " ball joint and socket do. (No. 5348-3, page 351); in mahogany Case Surveying Compass, like No. 5332, but without spirit 5336. levels, needle about 8 in., ball joint and socket (No. 5348-2, page 351); in mahogany Case Nos. 5331½ to 5336 fit on Jacob staff No. 5350 and tripods Nos. 5852 and 5360.

For Leather Cases in place of mahogany, see page 349.






5340. Geologist's Compass, aluminum, folding brass sights. Raised compass ring graduated to degrees, variation plate reading by vernier to 5 minutes. Improved needle about 2\frac{2}{3} in. with stop, jeweled center. Beveled ring on compass box, graduated to degrees and numbered in quadrants, with sighting mark at each quadrant, and knurled edge for revolving in azimuth. Pendulum clinometer graduated to degrees for 90 degrees in each direction. Base 4 x 4 in., all four edges beveled; two edges graduated as a protractor, one edge graduated to inches and eighths, representing chains on scale of 1 inch to 1 mile, the other edge graduated to inches and tenths. Two spirit levels on the base. A diagram of township numbering on under side of base. Instrument complete with ball joint and socket No. 5348-5 for Jacob staff mounting; in sewed leather Case with sl yulder strap. each \$


The Geologist's Compass is used largely in topographical work. It is light and portable. The variation of the needle is set off by revolving the raised compass ring by means of a slotted screw projecting through the side of the compass box, which serves also as set screw. The beveled ring can be used for turning right angles or for sighting vertical angles by placing the edge of the base on a level surface. Compass fits on Jacob staff No. 5350 and tripods Nos. 5352 and 5360.

BALL JOINTS AND SOCKETS FOR JACOB STAFF MOUNTING.





JACOB STAFF AND TRIPODS.




- 5350. Jacob Staff, 54 in., hardwood, iron shoe. Weight about 2 lbs each \$
- 5352. Tripod, split, with brass staff head for light compasses,
 hand levels, etc. Weight about 4 lbs "
- 5356 A. Tripod, hardwood, with brass staff head for compasses

 Nos. N5308 and N5310. Weight about 5½ lbs "
- 5360. Telescoping Metal Tripod, brass, black enamel finish, head and points nickelplated, brass Jacob staff head, for compasses, clinometers, hand levels, etc.

 Length closed 16½ in., extended 60 in. Weight about 3 lbs "



POCKET TRANSITS (after BRUNTON).



No. 5368-1.

5368-1. Pocket Transit (after Brunton), aluminum. Cover with fine mirror and center line, hinged brass peep sight and sighting point. Raised compass ring graduated to degrees, numbered in quadrants. Variation plate graduated to degrees. Variation set by pinion with slotted head. Improved needle about 2½ in. with jeweled center and automatic stop. Clinometer are graduated to degrees, reading by vernier on clinometer arm to 5 minutes. Sensitive spirit level to clinometer arm. Instrument Case, made of solid aluminum casting, measures 2½×2½×1 in.

5368 S. Sewed Leather Sling Case for No. 5368-1 or -2



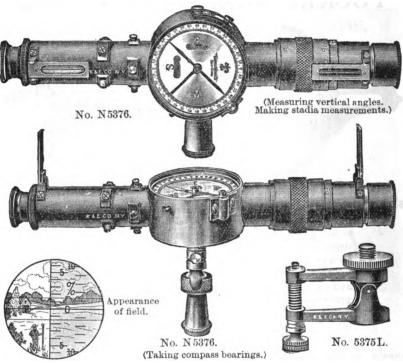
The Pocket Transit (after Brunton) combines the principal features of a sighting compass, prismatic compass, hand level and clinometer. It is an accurate and convenient instrument for topographic and preliminary surveys of all kinds. The variation is set off by revolving the raised compass ring by means of a slotted pinion projecting through a corner of the compass box.

No. 5368 J. fits Jacob staff No. 5350 and tripods Nos. 5352 and 5360.

For Tripod for Pocket Transit, see No. 5360, page 352.



STADIA HAND TRANSITS.



Stadia Hand Transit, achromatic terrestrial telescope, 10 in., object glass 1 in., magnifying power about 12 diam., with cross hairs, and fixed stadia hairs ratio 1:100, folding sights. Im-Clinometer and Altimeter proved spiral focusing arrangement. formed by accurately balanced sensitive weighted ring with automatic stop, gives vertical angles to single degrees, up to 45° both ways, and slopes in feet per 100 feet horizontal, or centimeters per meter. Compass 24 in., graduated on silvered raised ring to single degrees, variation plate set by capstanhead pinion, improved needle with jeweled center, 2 spirit levels. Folding ball joint and socket, No. 5348-2F, page 851. Adjusting pin of phosphor bronze(which will not disturb the

needle) for setting variation plate; in velvet-lined Case, . . each \$ Stadia Hand Transit, like N 5376 but in velvet-lined sewed leather Case with shoulder strap.

5375L. Micrometer Leveling Attachment.

The Improved Stadia Hand Transit is an ideal instrument for Preliminary Surveying, being strongly made, very compact, and weighing less than three pounds. It is used for measuring: Vertical Angles. Horizontal Angles, (Compass Surveys), Grades and Slopes (in per cent, or degrees), and Distances.


Results are obtained with far greater accuracy and in less time than with any similar portable instrument. For the Engineer, Road Builder or Surveyor who wants results quickly and with a fair degree of accuracy, the Stadia Hand Transit fills every requirement.


In measuring vertical angles, the sighted object and the two scale readings (slopes and degrees) appear together in the field of view (see cut). Compass bearings can be sighted by the telescope on level ground or by the folding sights on sloping ground. The Leveling Attachment adds considerably to the accuracy of the Stadia Hand Transit, especially when sighting at long range.



PRISMATIC COMPASSES.

Prismatic Compasses permit of observation of the magnetic azimuth of objects not in the plane of the observer. The object by means of the wire of the sight vane, is vertically projected to the plane of observation, so that angles are observed in one plane, as if laid down on a map. Accuracy can be increased by repeating the observations and taking their mean, or by backsighting.





as Compass.

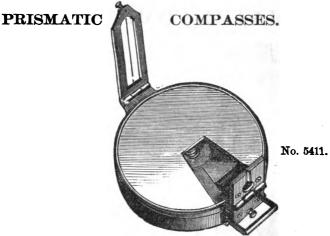
No. 5400.

as Clinometer.

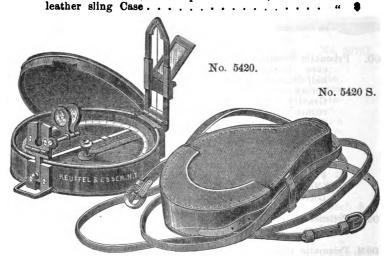
5400.	Prismatic Compass, Clinometer and Altimeter, bronzed case. Compass dial 2½ in. diameter, graduated to half degrees, jeweled center, automatic stop and spring check. Hinged sight vane with vertical wire. Gravity Clinometer and Altimeter formed by accurately balanced, sensitive, weighted disc 2½ in. diameter, with stop and spring check, giving angles of elevation or depression in half degrees and slopes in inches per yard. The inclination is read under the hair line on the cover glass. The compass is read by the lens-front prism which is adjustable for focus. Fiducial edge for clinometer. Plain tubular handle (No. 5848-6, page 351), for mounting on staff. With	
	Directions each	1 🕸
54008.	Prismatic Compass, like No. 5400 but in sewed leather sling Case	

- 5400 M. Prismatic Compass, Clinometer and Altimeter, like No. 5400, but clinometer giving slopes in centimeters per
- 5400MS. Prismatic Compass, No. 5400M but in sewed leather sling
 - For Folding Ball joint and socket No. 5348-2F in place of tubular handle No. 5348-6 add





5411. Hutchinson's Prismatic Compass, 3 in., bronzed, of improved pattern, nearly enclosed top, floating card dial graduated to half degrees, jeweled center, automatic stop and spring check, sight vane with vertical wire; in strong leather pouch with belt loop; with Directions each 5
54118. Hutchinson's Prismatic Compass No. 5411, but in sewed





PRISMATIC COMPASSES.



No. 5430.

- 5435. Prismatic Compass, dry, with floating dial, similar to

 No. 5430, but not luminous each

 ■

These are very compact and accurate instruments. While mainly intended for military use, they can also be recommended to the traveler, etc,



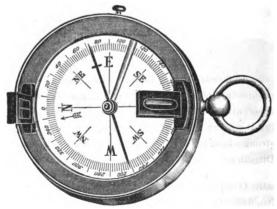
SIGHT COMPASSES.





No. 5446.

- Bronzed Pocket Compass, 2½ in., pull-off cover, metal dial graduated to degrees, folding sights, edge bar needle 5440. with jeweled center and stop each 5441. do. do. do. 5446. Bronzed Pocket Compass, 2 in., watch pattern, folding sights, graduated to 2 degrees on raised ring, needle
- with jeweled center and stop
- 5447. do. do. do. 23 iu.





No. 5453.

- Pocket Compass, 23 in., brass case, pull-off cover, folding sights, metal dial graduated to 2 degrees, edge-bar needle with jeweled center and stop each 🛢
- 5453. do. do. $2\frac{3}{4}$ in. . . .



COMPASSES WITH CLINOMETER.





as Compass

No. 5460.

as Clinometer.

5460. Bronzed Sight Compass and Clinometer, 2½ in. diameter, graduated to degrees, numbered in quadrants, bar needle with stop. The sights are connected by a bar across the top, which when turned down serves as fiducial edge for the clinometer. The clinometer is graduated to give slopes in inches per yard and in degrees. This is a very practical instrument for taking angles, bearings, slopes, altitudes, etc. Its lightness and small size add to its usefulness. In polished mahogany Case each

5461.

do.

do.

do.

do.

3 in.diameter

BOAT COMPASSES.



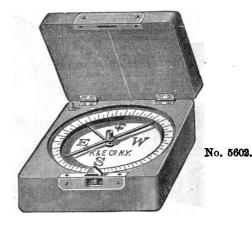
No. 5495.

K & E Dry Compasses, flat card dial, jeweled center, brass bowl hung in gimbals; in mahogany slide-lid box.

5495.	Boat	Compass,	dial	2	in.,	box	37	×	37	in.					each	\$
5496.	"	"	"	3	"	"	47	×	47	"					.44	
		"														
		44														



SPECIAL POCKET COMPASSES.



5602 X. Military Compass, like No. 5602, but numbered in quadrants " 5602 1. Military Compass, like No. 5602, but $8\frac{3}{4} \times 3\frac{3}{4}$ in., needle 24 in numbered 0 - 360







5611.

5610. Pocket Compass, 13/4 in., watch pattern hunting case, nickel plated, Singer Pearl Dial, edge bar needle with jeweled center and stop



POCKET COMPASSES.

Watch Pattern, Hunting Case.



No. 5612.

No. 5613.

No. 5615.

- 5612. Pocket Compass, nickel silver, watch-pattern hunting case, 1½ in., floating dial graduated every 5°, numbered every 15° from 0 to 860°. Jeweled center and stop each \$
- 5613. Pocket Compass, nickel silver, watch-pattern hunting case;
 1½ in., etched metal dial silvered and graduated every 5°,
 numbered every 15° from 0 to 860°. Edge-bar needle,
 weighted at north and with inweled center and stop, each
- weighted at north end, with jeweled center and stop each \$ 5615. Pocket Compass, like No. 5613, but flat needle, with jew-



No. 5612 R.



No. 5613 R.

- 5612 R. Pocket Compass, like No. 5612, but with radium luminous indicators for night observation each ●
- 5613 R. Pocket Compass, nickel silver, watch-pattern hunting case,
 13 in., metal dial, silvered, and graduated every 2°,
 numbered in quadrants every 10°. Edge-bar needle,
 weighted at end; with jeweled center and stop. Radium
 luminous indicators for night observation. each \$



POCKET COMPASSES.

WATCH PATTERN, OPEN FACE.







No. N 5622.

No. 5623.

No. 5625.

N 5622. Pocket Compass, open face, nickel silver case, 13 in., floating dial graduated every 5°. numbered every 15° from 0 to 860°; with jeweled center and stop. each \$

5623. Pocket Compass, open face, nickel silver case, 13 in., etched metal dial, silvered, graduated every 5°, numbered every 15° from 0 to 360°. Edge bar needle, weighted at north end; with jeweled center and stop.... each \$

5625. Pocket Compass, like No. 5623, but flat needle, with jeweled center and stop. each ●







No. 5628.



No. 5629.

N5622 R. Pocket Compass, like No. N 5622, but with radium luminous indicators for night observation each \$

5629. Pocket Compass, like No. 5628, but without knob and ring, each \$



HAND LEVELS.



5700. Locke's Hand Level, nickel silver, with draw to eyepiece, 5 in.; in leather pouch......each

5701. Locke's Hand Level, Brass with draw to eyepiece, 5 in.; in leather pouch

5702. Locke's Hand Level, Brass, plain, 5 in.; in leather pouch. "Nos. 5700-5701 have magnifying lens for the bubble at the end of the draw.






Diagram, showing bubble in field of view.

No. 5703.

In No. 5708 the reflector is a narrow prismoid, crossing the middle of the field of view, so that the field appears on both sides of the reflected bubble, as shown in the above diagram. As the lower surface of the tube is flat and parallel to the axis of the spirit level, this hand level can be used also as a contact level.

The Hand Level is a great help in chaining accurately and quickly.

STADIA HAND LEVEL (Telescopic).



Appearance of field.

No. 5348-2.

No. 5375 L. (\frac{1}{2} size)


N5706. Stadia Hand Level, telescope 10 in., stadia hairs fixed, ratio 1:100, object-glass 1 in.; magnifying power about 7 diameters; with ball joint and socket, (No. 5348-2, page 851); in plain morocco Case. each \$


5706S. Stadia Hand Level, like No. N5706, but in leather Sling Case "
5375 L. Micrometer Leveling Attachment for Nos. N5706 and 57068"

The Stadia Hand Level has an achromatic erecting 10-inch telescope with 1-inch objective. The objective is drawn out for focusing and the eyepiece is adjustable for defining the stadia hairs. This instrument will be found very useful for preliminary surveys, cross-sectioning, railroad construction work, exploration of streams for water power, etc. When set on a staff or tripod, a fairly accurate line of levels can be run. It is easily carried, as it weights scarcely 1'5 pounds. In connection with a flexible leveling rod it constitutes a good outfit for preliminary work, on account of its light weight and ease of manipulation.

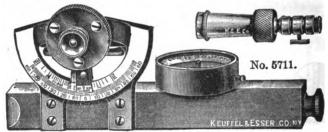


ABNEY LEVELS.





5710 P. Abney Reflecting Level or pocket Altimeter, 5 in., improved, with arc graduated to degrees for 60°, vernier reading to 10 minutes, also per cent of angle reading to 5% from 0 to 100% in both directions; in plain leather case with belt loop each \$ 5710 PS. Abney Level No. 5710 P, but in sewed leather Sling Case "




MICROMETER LEVELING ATTACHMENT.

5714. Micrometer Leveling Attachment (for Abney Levels, etc.) bronzed brass, in leather Case each \$





LEVEL. K & E TOPOGRAPHIC ABNEY



5713 D.	Topographic	Abney	Level	, arc in degrees		. each	\$
5713 P.	do.	do.	do.	arc in per cent of grade		. "	
5713 C.	do.	do.	do.	chainage correction arc		. "	
5713 T.	do.	do.	do.	topographic arc		. "	
Extra Li	mbs with sin	gle grad	uation	s		. "	•
Extra Li	imbs with any	two g	raduat	ions, to order only		. "	
5713 <u>}</u> .	Topographic	Traile	г Таре		•	. "	

The K & E Topographic Abney Level, as made by us for the U.S. Forest Service, is an improved form of Abney Level. It is larger than an ordinary Abney Level. The Topographic Trailer Tape is a steel tape ½ in. in width and about 2½ chains in length. On one side it has etched graduations every link for the first two chains and brass sleeves at the zero, one-chain and two-chain mark. Beyond the two-chain mark extends a trailer with graduations proportionated to the graduations of the Topographic

In using the Topographic Arc and Trailer Tape, take a slope reading on the Arc and with the Trailer Tape measure on the slope two chains and as many graduations on the trailer as the arc reading shows. This distance measured on the slope equals a horizontal distance of two chains.

For very steep slopes, the reverse side of the tape is used. This side of the tape has etched graduations every link for one chain. Beyond the one-chain mark extends a long trailer which is used to measure the distance which corresponds to the horizontal distance of one chain.

MILITARY CLINOMETER.



5721. Military Clinometer as made by us for the U. S. Army, bronzed case 23 in. diam., sensitive gravity (pendulum) clinometer, graduated 45° in both directions to single degrees, numbered at every 5 degrees. with automatic stop; in sewed leather Case with belt loop; Directions each

The scale reading and the sighted object are seen simultaneously (see cut). The instrument has a fiducial edge (foot) for use as a contact clinometer and a wire loop for attaching a carrying strap.

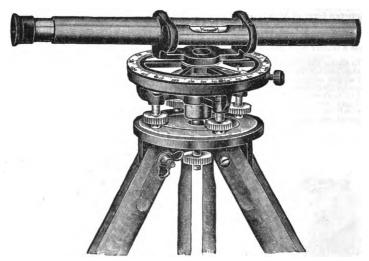


FAVORITE FARM LEVEL.

Our Improved Favorite Farm Level No. 5691 is designed to meet the demand for a reliable and durable instrument at a price within the reach of every Farmer, Landscape Gardener, Builder, Roadmaker, etc., to whom it will prove very useful in draining, ditching and roadwork, and for laying out and terracing parks, gardens, farm lands, etc.

It is sturdy and simple in construction, so that it will remain in adjustment and withstand the wear of daily use for a long period of time without requiring attention.

The printed Description of the Instrument and plain Directions for its Use are free from technical terms and written expressly for those who are not surveyors. By following these instructions, good results can easily be obtained even by those who have had no professional training and who are not familiar with land surveying.




No. 5691.

5691. Favorite Farm Level. Telescope 10 in., with good lenses, showing objects erect; Magnifying Power about 8 diameters; with cross hairs; spirit level to telescope, graduated on the glass; horizontal circle graduated to single degrees and numbered from 0 to 360 degrees, revolving arm with index; instrument complete in wooden box with plumb bob; wooden leveling rod 5 ft. extending to 9½ ft., divided into feet, inches and quarter inches, with target; split leg tripod and directions each \$



FAVORITE FARM LEVEL

with Tilting Telescope and with Compass.



No. 5694.

5694. Favorite Farm Level with Tilting Telescope and Compass.

Telescope 10 in., with good lenses; showing objects erect. Magnifying Power about 8 diameters. Horizontal circle graduated to degrees and numbered from 0 to 360 degrees; revolving arm with index. Compass Needle about 2½ in.; compass circle graduated to degrees. Spirit Level on telescope. Instrument complete in wooden box, with lockhooks and metal handle, plumb bob, (6 foot flexible) Leveling Rod No. 6385 S. (page 403), and split tripod; each \$\frac{1}{2}\$



HYPSOMETER AND GRADEMETER.



5724. Hypsometer and Grademeter as manufactured by us for the U. S. Forest Service; bronzed brass case 35 x 1 in.. sensitive gravity (pendulum) clinometer; graduated to percentage of angle, from 0 to 50% for depression and from 0 to 200% for elevation. The spring stop is released by pressing knob; sliding lock for spring stop.
Leather strap handle; with directions....each

The line of sight passes through the diameter of the box, from a peep sight in one side to a small glazed window in the opposite side. A segment of the cover, closed by transparent celluloid, admits light to the graduations, which are seen simultaneously with the sighted object.

This instrument was designed and patented by Mr. F. G. Plummer of the U. S.

Forest Service.

PENTA-PRISM RANGE FINDER.



5745. Penta-Prism Range Finder, mounted in metal; in Leather Case, with Directions each

No. 5745 is a pentagonal prism, (like No. 5765, page 370,) but the ocular side has two faces, of different angles, one of which is alternately exposed by shifting the sliding shutter. Distances up to over two miles can be determined from the point of observation with sufficient accuracy for many of the requirements of the surveyor or military officer. The method of using is extremely simple and very easily acquired with but little practice. Complete directions are furnished with the instrument. To obtain the distance sought, the base line, as determined by the prism, is measured and multiplied by 50 (19°). The angles of the prism are ground so accurately that no tables are required. Right angles are determined with this prism with great accuracy in the usual way.

TAPE FOR MEASURING THE BASE LINE.

7482Y. K & E Woven Tape, length 20 yards, graduated to read 1000 yards by single yards each

This is a K & E Woven Tape, 8/8 in. wide, stout bent leather case, large center, folding handle, all mountings nickelplated, end reinforced with leather. The line is 30 yards long and graduated on a scale of 1:50 to read direct up to 1000 yards by single yards. The tape in its case measures about $3-5/8 \times 5/8$ in. and weight about 9 ozs. Its compactness and light weight make it convenient for carrying in the pocket.



HYMAN'S PATENT POCKET RANGE FINDER.




No. 5746.

5746. Pocket Range Finder, in leather case, with Directions, . . each

No. 5746 is a prismatic range finder which can be used to ascertain: 10. of o is a prismatic range inder which can be used to ascertain:
The distance of any object by means of a short base of known length;
The distance of an object of known size or height, with one observation,
from one position only;
The distance between two inaccessible points;
The instrument can also be used as an optical square for setting off right
angles and for many other similar purposes.

The patent Pocket Range Finder is 3x14x34 in, and weighs 4 ozs. Results correct within 5% have been obtained from a 10 yd. base up to 2000 yds. in clear weather. Facile use of the instrument is readily acquired; no technical knowledge is necessary. Complete directions furnished with each instrument.

ANGLE MIRRORS.



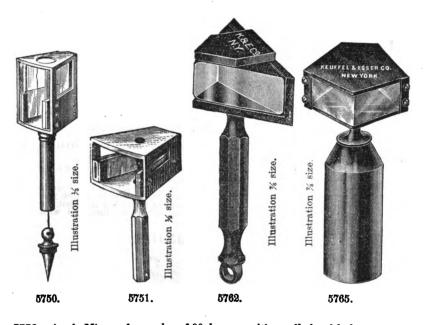
5749. Adjustable Folding Angle Mirror, arc graduated to degrees with Micrometer screw reading to minutes, folding ebony Handle; velvet lined morocco Case, with Directions . .

This Angle Mirror has the advantage that the angle of the mirrors is not fixed, but adjustable. It is determined by an arc graduated from zero to 100 degrees, figured in accordance with the angle of the sighted point, being consequently double the angle of the mirrors. With this instrument offsets may be laid down at any angle up to 100 degrees from a given base, and distances to inaccessible points may be determined by measuring base and angle, when distance — base × tangent of angle. This computation for distance can also be worked out in a very simple manner by means of the slide rule.

This Angle Mirror will be found very useful, not only for the Surveyor and Civil Engineer, but also for the Millitary Officer, Traveler, etc.



ANGLE MIRRORS AND ANGLE PRISMS.



5750.	Angle Mirror, for angles of 90 degrees, with small plumb bob,
	which is threaded for stowing in the handle. The
	handle can be unscrewed and stowed in frame of
	instrument; in morocco Case each \$
5751.	Angle Mirror, plain, for angles of 90 degrees; in morocco

5751.	Angle	Mirror,	piain,	ior	angles	or an	aegrees;	ın	morocco	
		Case			• • • •				each 🕻	ì

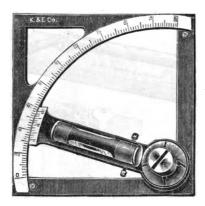
5762.	Rectangular	Prism,	for	angles	of 90	degrees; in	morocco
	Case .						each 🏶

5765.	Pentagonal Prism, for angles of 90 degrees, with detachable	
	Handle; in morocco Case each	8

\$765. Of the five faces of the prism two are polished and open. The longer two of the other faces are polished and silvered and covered by the casing. The fifth (short) face has no optical function. By this novel optical construction the reflected immovable image is much more distinct and much better illuminated than in triangular prisms, while its size is about twice that produced by the latter. These pentagonal prisms are therefore, far superior to triangular prisms of similar size and give more accurate results, with easier manipulation.

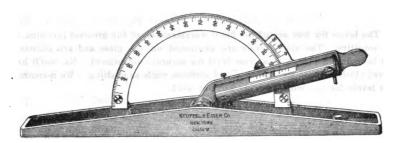


CLINOMETERS.



No. 5805.

5805. Clinometer or Slope Level, bronzed, square frame 4 in., with silvered arc graduated to degrees, vernier reading to 5 minutes, fine adjustable spirit level graduated on the glass; in mahogany Case each \$




No. 5808.

5808. Combined Level and Clinometer, bronzed, base 9 in., silvered arc 4½ in. diameter, graduated to degrees, vernier reading to 5 minutes, fine adjustable spirit level graduated on the glass, arm with clamp screw; in mahogany Case each

This is a very practical level for Civil Engineers, Architects, Machinists, Builders and others. It can be applied directly in mounting machinery, construction material etc., or it can be used on a straightedge to determine the slope of ground, in laying rails and for other similar purposes.



LEVELS.



- 5809 A. Extra Fine Adjustable Level, iron base $18 \times 4 \times 1$ in., spirit level 9 in., graduated on the glass and ground to a sensitiveness of about 20 seconds of arc per graduation, weight about 13 lbs.; in hardwood Case, . . . each \$

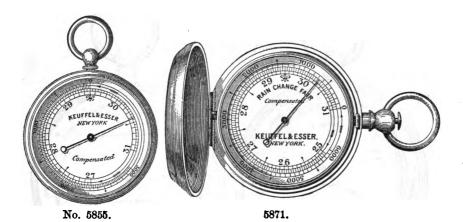
The levels No. 5809 are of the finest workmanship, of the greatest precision, and very sensitive. The spirit levels are graduated on the glass and are adjustable. Each level is provided with a cross level for accurate adjustment. No. 5809 B has a grooved (V-shape) base for use on round surfaces, such as shafting. We recommend these levels for the most exacting kind of work.



- 5810. Fine adjustable Level, iron base 8 in., sensitive spirit level graduated on the glass, base with side braces to make it more rigid, level vial 3½ in.; in Case, each \$
- 5811. do. do. do. base 12 in., level vial 6 in., "



FOR MEASURING ALTITUDE AND ATMOSPHERIC PRESSURE.



5850.	Watch pattern, gilt case 13 in. diameter, silvered dial, revolving altitude scale 8000 feet; in morocco Case,	each \$
5855.	Watch pattern, gilt case 13 in. diameter, silvered dial, revolving altitude scale 3000 feet, compensated for temperature; in morocco Case	"
5 8 56.	Like No. 5856, but altitude scale 6000 feet	44
5857.	" " 5855, " " " 12000 " · · · · · · ·	"
58 58.	" " 5855, " " " 18000 "	"
5870.	Watch pattern, nickel hunting case 2 in. diameter, silvered dial, revolving altitude scale 3000 feet, compensated for temperature	66
5871.	Like No. 5870, but altitude scale 6000 feet	"
5872.	" " 5870, " " " 12000 "	"
5972	5970 19000	

PLAIN DIRECTIONS FOR MEASURING HEIGHTS FURNISHED WITH EACH INSTRUMENT.



FOR MEASURING ALTITUDE AND ATMOSPHERIC PRESSURE.




sling Case with shoulder straps

Nos. 5880%-5882%. The advantage of this type barometer lies in its equidistant altitude scale. In the old type instrument the unit of division of the altitude scale decreased commensurately with the increase in altitude; the altitude scale of this new type barometer is graduated uniformly throughout its entire length, thus accuracy is not dependent upon the section of the scale which may be read.

PLAIN DIRECTIONS FOR MEASURING HEIGHTS FURNISHED WITH EACH INSTRUMENT.



FOR MEASURING ALTITUDE AND ATMOSPHERIC PRESSURE.




No. 5892.

5890.	:	dial, rack sepa	revoluted and practically	ving inion by r	onzed ca altitude a, revolv nilled rir leather f	scale ing po ig, com	8000 fointer on pense	eet, o (inde: sted f	pera x) or or te	ted pera	by sted era-	each	•
5891.	Like	No.	5890,	but	altitude	scale	6000	feet				"	
5892.	"	"	5890,	"	44	"	12000	"				"	
5893.	"	"	5890,	"	46	"	18000	"				"	
A. instrun	s the alt	itud n als	e scale so be us	and t	he pointe with fixe	r of No	os. 5890 ude sca	to 589 le.	8 hav	70 8 6	para	te actic	ns, these
					Cases fo								\$
5900.	1	silve tude for t	ered di scale emper	al, g 6000 atur	t pattern raduatio feet, rev e, curve	ns on vol vi n d the	raised g point rmome	l ring ter, co eter;	, flx omp in n	ed ensa norc	alti- ated occo	each	
5902.					altitude							"	*
5904.					"							"	
PI	AIN DIF	ECT	ONS FO	R ME	ASURING I	łEIGHT	S FURNI	SHED	WITH	I EA	CH IN	STRUM	ENT.



SURVEYING BAROMETERS.

FOR MEASURING ALTITUDE AND ATMOSPHERIC PRESSURE.



- 5910. Surveying Barometer, bronzed case 3 in. diameter, silvered dial, graduations on raised ring, fixed altitude scale 14800 feet, vernier scale operated by rack and pinion, reading to 5 feet, compensated for temperature, adjustable reading lens; in leather Sling Case...each \$
- 5915. Surveying Barometer, bronzed case 5 in. diameter, silvered dial, graduations on raised ring, fixed altitude scale 5000 feet, vernier scale operated by rack and pinion, reading to 1 foot, compensated for temperature, adjustable reading lens; in leather Sling Case...
- **5916.** Like No. 5915, but altitude scale 14900 feet, reading to 2 feet,
- **5920.** Mining Barometer, bronzed case 5 in. diameter, silvered dial, graduations on raised ring, fixed altitude scale 2000 feet below and 4000 feet above sea level, vernier scale operated by rack and pinion, reading to 1 foot, compensated for temperature, adjustable reading lens; in leather Sling Case
 - Sewed leather Sling Cases for Nos. 5910,5915,5916 and 5920

The instruments Nos. 5910 to 5920 are constructed especially for ascertaining slight variations in gradients, levels, etc. Their extreme sensitiveness is of great value in mining and surveying work generally. A valuable improvement in these instruments is an arrangement of the scale of altitude permitting the reading by vernier, formerly impracticable owing to the usual altitude scale being a gradually diminishing one to which a vernier could not be applied. In the above instruments the action has been adjusted to give accurate readings upon a uniform scale of altitudes, the barometrical scale of inches having been made progressive so as to afford the correct relative readings with the scale of altitudes.

These instruments are also constructed for measuring greater altitudes, i. e., up to 20,000 feet, but with these higher scales the measurements cannot be made quite so minute as with the more open scales.

PLAIN DIRECTIONS FOR MEASURING HEIGHTS FURNISHED WITH EACH INSTRUMENT.





No. 5922.

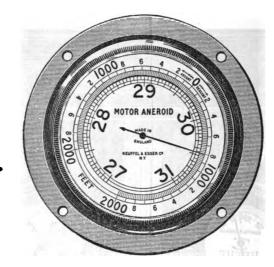
5922. Aneroid-Magnetic Compass set, consisting of:-

a highest grade aneroid barometer, silvered dial, 13 in. diameter, revolving altitude scale 10,000 feet; a liquid magnetic compass, floating dial 13 in. diameter with radium luminous marks on the North point of the dial, on the fixed arrow on the glass cover, and on the zero point of the revolving azimuth scale; a small thermometer. Set packed in fine morocco case with folding stand.....es

This is a fine set for travelers, automobilists, aviators, etc.



AUTOMOBILE ANEROID.



No. 5924.

POCKET THERMOMETERS.





N 5930. Pocket Thermometers, mercurial, 5 in., Fahrenheit, opal glass scale reading to 2 degrees; in nickelplated brass



BAROGRAPHS, THERMOGRAPHS, HYGROGRAPHS.

These Self-recording instruments are for many purposes preferable to reading instruments. They have been perfected, so that they are now reliable and correct.

The sensitive member of these instruments expands or contracts under varying conditions of pressure, temperature, or humidity of the atmosphere and imparts its motion to a multiplying lever. A pen automatically records on a graduated chart which is operated by clockwork.

POCKET BAROGRAPHS.



5935.	1	et Barog to 4000 i graph, v in polisi	eet; in	moro ttle of	cco-	cover k and	ed r 50 g	neta grad	l C uat	as tec	e. l C	B	ar irt	o- s;	₩.	
5936.	Like	No. 5935	i, but r	eading	to to	780 0	fee	t	•					. "		
5937.		"	44	"	"	15000	"							. "		

These self-recording aneroid barometers are of great advantage in many cases where the bulk and weight of the usual barographs forbid their use.


The Pocket Barograph measures $4\% \times 3\% \times 1\%$ in. and weighs about one pound. The metal, morocco covered case has a glass inserted in the cover over the chart, for taking readings without opening the case.

The chart is so ruled that it represents the time by half-hours, for 24 hours, and the pressure in feet of altitude. The pen makes contact every two minutes. The instruments also indicate atmospheric changes, like other aneroids.

Notwithstanding its small size the Pocket Barograph is a relatively reliable instrument.




RECORDING INSTRUMENTS.



No. 5941.

Barograph, small size, registering one week; from 28 in. to 31 inch atmospheric pressure, by twentieths inches. Series of 5 vacuum boxes, cylinder 2½ in. diameter ×2½ in. high. In polished mahogany Case with handle, hinged cover with glass-paneled front. With Charts for one year and bottle of Ink each

do. do. but large size; series of 8 vacuum boxes, cylinder 3\frac{1}{2} in. diameter \times 3\frac{1}{2} in. high \cdots \cdots \cdots \cdots



No. 5942.

5943.

Thermograph, registering one week; from 0 to 100 degrees
Fahrenheit by 2 degrees; cylinder 2\frac{1}{2} in. diameter \times 2\frac{1}{2}
in. high. In weatherproof metal case with handle and
glass-paneled front. With Charts for one year and bottle
of Ink. each

The curved tube outside of the case contains alcohol and is hermetically sealed. The alcohol expands and contracts under changes of temperature, thereby changing the curve of the tube and thus imparting motion to the recording lever.

5943. Hygrograph, registering one week; from 0 to 100 per cent. of moisture by single per cent. Cylinder 3\frac{1}{2} in. diameter \times 3\frac{1}{2} in. high. The sensitive hairs are protected by a wire cage. Instrument in weatherproof metal case with glass-paneled front and handle. With Charts for one year and bottle of Ink ea


The sensitive member of this instrument consists of a bundle of fine hair, which expands and contracts under variations of humidity, and imparts the resultant motion to the recording mechanism.

Extra charts for period of one year for Nos. 5935, 5936, 5937, per set \$
do. do. for Nos. 5940, 5941, 5942, 5943 " "



ANEMOMETERS.

Anemometers are used for the measurement of the velocity of air currents in mines, tunnels, sewers, public buildings, hospitals, etc. As now constructed by us, these instruments embody a number of important mechanical improvements, among which may be mentioned the zero setting arrangement. Setting the instrument to zero before each reading does away with the necessity of taking a previous reading into consideration and lessens the liability of error. Each instrument is carefully calibrated and provided with a calibration curve. Our instruments have jewel bearings and are constructed to measure air velocities from 200 to 2000 feet per minute (except No. 5966Z, which measures to 6000 feet and No. 5967, which measures from 75 to 400 feet). They should not be used in temperatures exceeding 800° F. As a rule, our anemometers (except No. 5966Z, and No. 5967) are calibrated from 200 to 1000 feet.




No. 5952.

5950.	Improved Portable Anemometer with disconnector, vane 21
	in. diam., registering to 1000 feet; in polished mahog-
	any Caseeach
5952Z	. Improved Portable Anemometer like No. 5950, but register-
	ing to 10,000,000 feet and with Zero Setting arrange-
	ment



ANEMOMETERS.




No. 5965 Z.

5 95 3 .	Biram Anemometer, 3 in. diam., reading to 1000 feet, with disconnector; in leather pouch with belt loop each
5 95 7 .	Biram Anemometer, like No. 5958, but 4 in. diam., reading to 1000 feet; in leather pouch with belt loop
595 8 Z.	Biram Anemometer, like No. 5953, but 4 in diam., reading to 100,000 feet, with Zero Setting arrangement; in leather pouch with belt loop
5963.	Biram Anemometer, like No. 5953, but 6 in. diam. reading to 1000 feet; in leather pouch with belt loop "
5 965 Z.	Biram Anemometer, like No. 5953, but 6 in. diam., reading to 10,000,000 feet, with Zero Setting arrangement; in leather pouch with belt loop



HIGH SPEED ANEMOMETER.



No. 5966 Z.

5966Z. High Speed Anemometer, for measuring air velocities up to 6000 feet per minute; 6 in. diameter, registering to 1,000,000 feet by 10 ft. intervals, with disconnector and zero-setting arrangement; in leather pouch with belt loop.

The K & E High Speed Anemometer is intended for use in measuring the velocities of air blasts or gases moving at high velocities, such as are encountered in blast furnace work or similar operations. The most substantial and durable construction is employed for all parts, insuring reliable results. It may safely be used in temperatures up to 800° F.

LOW SPEED ANEMOMETER.

We make an instrument similar to No. 5963, but more delicate in construction, for measuring velocities from 75 to 400 feet per minute. This instrument was developed for measuring air currents at the registers of heating and ventilating systems, in schools, public buildings, etc.

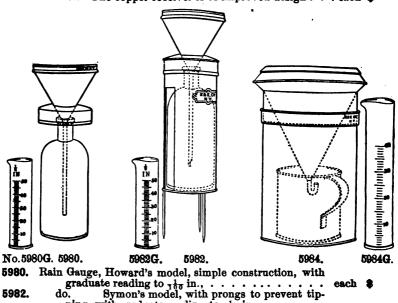
5967. Low Speed Anemometer, in leather pouch with belt loop, each \$



RAIN GAUGES.



Registering Rain Gauge, zero-setting, metal case 8½ × 8½ in.
 × 10½ in. high, records up to 12 inches of rainfall by 100ths inches. The copper receiver is of improved design . . . each \$



Extra Graduates . . . No. 5980 G.

do.

5984.

5982 G.

5984 G.



CURRENT METERS.


The current meters illustrated and described in the following pages represent the most improved instruments of this type, and in selecting them all the requirements of the Engineer and Hydrographer have been taken into careful consideration. With this type of instrument, only the velocity of the water parallel to the horizontal axis of the instrument is measured, thereby reducing to a minimum the disturbing influences of whirls and cross currents and making it possible to measure any desired component of the water's velocity, a feature that is of obvious importance.

Special attention is called to instruments Nos. 6019‡ and 6025, which are provided with watertight contact chambers to avoid the liability of error due

to short circuiting in salt water or water polluted with sewage.

Marked improvements have been introduced in the various constructive details. Wherever possible ball and agate bearings are used, and these are protected by the most approved means against the entrance of silt and other injurious substances. All parts subject to wear or liable to injury, are substantially constructed. Instruments are calibrated under actual conditions of use and furnished with constants for the calculation of results.

CURRENT METERS WITH REGISTERING WHEELS.




6010. Current Meter, pocket size; propeller 3 in. dia., pitch about 0.5 ft.; two graduated wheels registering to 1000 revolutions. The registering wheels can be thrown into and held in gear by a string attached to a lever, or they can be released and stopped by means of a cam operated by two strings and attached to the frame. The instrument fits on a pole of \(\frac{3}{4} \) in. diameter. It can be taken apart and stored compactly in a morocco Case $9x4x1\frac{1}{4}$ in. Weight

each 🕏

6010 P. Pole for No. 6010, 9-foot steel tube, graduated to feet and tenths, in 3 sections, with steel point and detachable baseplate

. ..

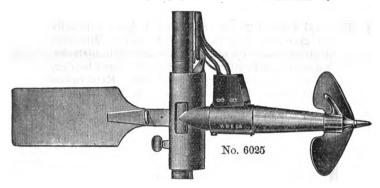


leaves. Shape of propeller blades offers minimum resistance to the flow of water. Propeller $4\frac{3}{4}$ in diam., pitch about 0.85 ft.; axis with ball and agate bearings. Contact every 25 revolutions. Meter fits on pole 1 in. diam. Instrument complete in hardwood Box, with 40 ft. reinforced electric cable, pulley, clamp and Pointer. Dimensions of Case $18 \times 8\frac{1}{2} \times 5\frac{3}{4}$ in. Weight about $12\frac{1}{4}$ lbs. each \$

6021 P. Pole for No. 6021, 16 foot steel tube in 2 sections, graduated to feet and tenths, with guide bar, steel point and detachable base plate. each \$



MAGNETIC CURRENT METER. .



6025. Electrical Current Meter with magnetic contact device. All contact points enclosed in hermetically sealed case and actuated from without by powerful permanent magnet mounted on end of propeller axis. Contact every 25th revolution or every single revolution as desired. Propeller 7 in. diameter, pitch about 1.7 ft.; axis mounted in ball and agate bearings. Instrument fits on pole 11 in. diameter. The body of this instrument (carrying the propeller axis and contact chamber) can be unscrewed and attached to a hollow metal rudder to form a Floating Current Meter (see No. 6026).

Instrument complete, in hardwood Box, with 40 feet of reinforced electrical cable, pulley clamp and Pointer. Dimensions of case about $16 \times 6\frac{1}{2} \times 9\frac{1}{2}$ in. Weight about 22 lbs.

6025 P. Pole for No. 6025, 20-foot steel tube graduated to feet and tenths, in 2 sections, with guide bar, steel point and detachable baseplate each \$

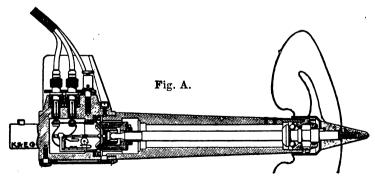



Figure A illustrates a cross section of No. 6025 showing the arrangement of shaft bearings, mounted bell-shaped magnet, and water-tight contact chamber. With this construction there is no possibility of short circuiting or disarrangement of the recording mechanism; the meter, therefore, is especially valuable for taking observations in harbors and tide waters. When used with Float No. 6026, observations can be taken at any depth with a high degree of accuracy.



CURRENT METER-TRAVELING OUTFIT.

for measuring current in shallow waters. Minimum depth of measurable water 3 in. Propeller 2½ in. diameter, and about 0.45 ft. pitch. Propeller axis in agate bearing. Electric contact for every 25 revolutions. Metal rudder about 3x5 in. Instrument fits on pole ½ in. diameter.

For illustration of Current Meter, see No. 6018, page 386.

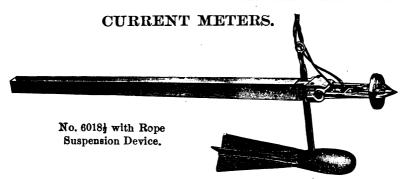


The electric battery furnished with No. 6018% is made so that the telephone can be attached and either the bell or the telephone may be used for receiving signals. See illustration on page \$90.




Pole for No. 6018 $\frac{1}{2}$, 8 ft., steel tube $\frac{3}{4}$ in., in five sections with steel point and detachable base plate.





Current Meter No. 601816 may be fitted with a rope-suspension device and then be used for measurements to be made from bridges and other high points, provided the river is not very deep and runs at a moderate velocity.



Pole, base plate and tail are packed in a canvas bag with leather caps and carrying strap. Length of cover 2 ft; weight about 8 lbs.


Current Meter, reserve axis and reserve propeller, electric battery with bell, reserve battery, telephone, pointer, connecting rod for tail of float, connecting piece for meter and tail, sinker of 5½ lbs., 20 ft. cable, screw driver, oil can, in case as shown in illustration. Size of wooden case about 5½ × 9 × 16 in., weight about 21 lbs. Price of complete outfit.....each \$



CURRENT METERS.

Electrical Current Meter with waterproof contact chamber. 6019å. For use in salt or impure water where conductivity would produce short circuiting, and, consequently, errors in observations. Propeller about 5 in. diameter; axis in ball bearings. Propeller pitch 0.9 ft. One spare propeller 1.5 ft. pitch. Contact every five revolutions. pin on contact wheel for contact every 10 revolutions. Extra contact wheel for short and long signals. Body of current meter smooth and compact with safety pin to prevent the propeller from striking the ground when meter is used on the pole. Pocket Battery, extra dry cell, electric bell and telephone. Twenty foot reinforced electric cable and clamp with pointer. Instrument fits on pole 3 in. diameter (see illustration No. 6018) page 388).

Pole for No. 6019 $\frac{1}{4}$, 8 ft. steel tube $\frac{3}{4}$ in. in five sections, with steel point and with detachable base plate.




Rope-suspension device for Current Meter No. 6019 $\frac{1}{2}$, composed of a carrier, a floating tail $3\frac{1}{2}$ ft. long of $1\frac{1}{4}$ x $1\frac{4}{3}$ in. brass tubing, a hanger, a lead sinker of $9\frac{1}{2}$ lbs. weight and 20 feet of cable with carabine swivel. See also diagrammatic illustration on page 388.



CURRENT METERS.

Pole, base plate and tail are packed in a canvas bag with leather caps and carrying strap. Length of cover 2 ft. Total weight about 8 lbs.

The electric battery is made so that the telephone can be attached and either the bell or the telephone may be used for receiving signals. For illustration of battery with bell, see pages 388 and 590.



Current Meter, reserve propeller, electric battery with bell, reserve battery, telephone, pointer, connecting rod for tail of float, sinker of 9½ lbs., 20 ft. cable, screw driver, oil can and bottle of oil, in case as shown in illustration. Size of wooden case about 5½ x 9 x 16 in., weight about 25 lbs.

Price of complete outfit, each \$

The axis of this Current Meter is stationary and the propeller rotates on it on ball bearings of hardened steel. These ball bearings guarantee a smooth running of the propeller; they will last indefinitely if given proper care. They are easily spoiled, however, through contact with water or sand and must be protected from all extraneous matter of this kind by filling with oil the space in which the bearing runs. Bearings can be exchanged, but proper precautions should obviate this necessity.

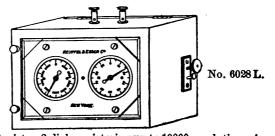


FLOAT FOR CURRENT METER.



6026. Brass Float with movable Rudder, with Hooks for suspending and anchoring, for Meter No. 6025; in hardwood Case....each

ACCESSORIES FOR CURRENT METERS.



BOYDEN'S HOOK GAUGE

Improved Pattern.




No. 6050.

Boyden's Hook Gauge for ascertaining the depth of water flowing over a weir or dam, consists of a scale 2 ft. long, graduated to 100ths ft. and sliding in the groove of a frame which also carries an adjustable vernier reading 1000ths ft. By means of this adjustable vernier the scale can be set to read exactly zero when the tip of the hook is level with the crest of the weir and all readings can be taken directly without the necessity of making a correction for initial reading. The lower end of slide is fitted with a movable brass hook, upper end with a micrometer screw.



SELF-REGISTERING TIDE GAUGE.

(C. & G. SURVEY MODEL,)



No. 6061.

& Geodetic Survey, brass cylinder 13½ in., 2 rollers for record paper, adjustable metal scale, 4 interchangeable brass pulleys, float with counterweight, 2 independent clocks; instrument complete, in strong hardwood Box, with

This is a very correct and reliable instrument. The registering pencil derives its motion from one of the clocks and records the tide as well as the time, the latter by an interruption in its mark at every hour. The travel of the periphery of the cylinder is 1 inch per hour. The 4 pulleys of different diameter (in the ratio 1:2:3:4) can be interchangeably attached to the end of the shaft carrying the pencil, so that the travel of the mechanism can be adapted to the extent of travel of the float.

PEDOMETERS. ODOMETERS.







6910.

6900.	Pedometer,	-	ern, nickel case, 13 in., registering miles by 1 miles each
6901.	do.	do.	registering 50 miles by 80 yards "
	hand advan	ces in propor	0 and 6901 register the distance walked. The tion to the length of stride, and the instru- ength of stride by an easily accessible screw.
6 905.		•	tern, nickel case, 13 in., registering
	not adjusta	ble to lengt	o registers the number of steps walked and is the of stride. The distance walked can be aber of steps registered.

6910. Odometer of Brass, with silvered dials, in dustproof

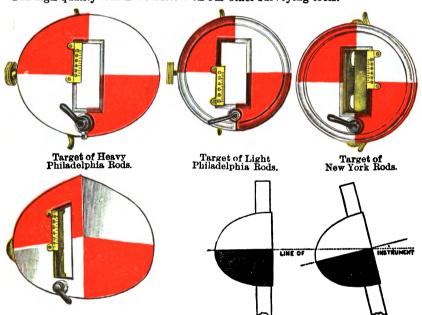
The Odometer is attached to the spokes of a wheel, near the hub. It registers the number of revolutions of the wheel up to 10,000, and the distance traveled is determined by multiplying the circumference of the wheel by the number of revolutions which the dial indicates.







Our leveling rods are made with the same painstaking regard for precision and high quality which we bestow on our other surveying tools.



Thompson's Patent Angle Target.

This Leveling Rod Target is devised to insure the rod being held perpendicular to the observer's line of sight by giving him full control of its position and an efficient check upon the rodman. The horizontal dividing line of the target is carried over two surfaces placed at right angles to each other, thus showing a continuous and unbroken line only when the rod is held in vertical position.

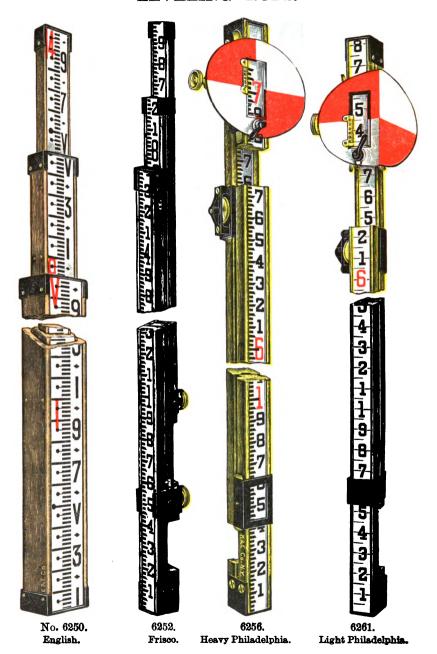
The MICROMETER ARRANGEMENT for setting the target consists of an eccentric controlled by a handle placed at the lower edge of the target, which slides the target on an inner metal sleeve and permits of rapid and accurate setting. The brass mountings are very durable and of best design and workmanship.

SEPARATE TARGETS

	with Pat	ent Micromo	eter Arran	gement, fo	r K, 8	E. (Co.	Leve	ling f	Rods.	
6298.	Target	for heavy	Philadel	phia Roc	ls					. each	\$
6298 A.	Target	for light F	hiladelp	hia Rods						. "	
6298 B.	Target	for New 7	ork Roc	ls						. "	
6298 C.	Angle	Target, Tl	nompson	's Patent,	for I	Phila	del	phia	Rod	8 "	
6298 D.	do.	do.	do.	do.	for	Ne	w J	ork	Rod	8 "	
In	ordering	extra Targ	ets for o	ır rods, ple	ase g	ve e	xa ct	cros	s sect	ion of	the

In ordering extra Targets for our rods, please give exact cross section of the rod for which they are intended, and state how rod is graduated, or give its catalogue number.








***	For pattern of rod see No.6250 on opp. page.
6250.	English Self-reading Rod, telescoping, graduated on the enameled wood, strong brass mountings, 5 feet, extending to 14 feet each \$
	For pattern of rod see No.6250 on opp. page.
6251.	English Self-reading Rod, like No. 6250, but metric, 1.5 meter, extending to 4 meters each \$
	For pattern of rod see No. 6253 on opp. page.
6252.	Frisco Rod, Patented, white maple, self-reading, stout brass mountings, 8 ply, 4.4 feet, extending to 12 feet each \$
6253.	Frisco Rod, like No. 6252, but 5.4 feet, extending to 15 feet " The Frisco Rods are very light and compact and, therefore, can be
	The Frisco Rods are very light and compact and, therefore, can be conveniently carried in railroad or trolley cars, in an automobile, etc., where rods of the usual pattern would be inconvenient to carry. Portability and light weight, compactness and short length when closed, make them desirable also for use in mines, in the woods or underbrush, or on obstructed ground.
	Target scale reads to steths foot
6254.	Philadelphia Rod, white maple, with Micrometer Target, Clamp and Vernier, 7 feet extending to 13 feet each \$
6254C.	Philadelphia Rod, like No. 6254, but with plain Clamp and plain Target,
6255.	Philadelphia Rod, like No. 6354, but with Micrometer Angle Target,
	Vernier reads to roboths foot. For pattern of rod see No 6256 on opp. page.
62 56.	Philadelphia Rod, like No. 6254, but feet div. 10ths and 100ths, each \$
6256 C.	Philadelphia Rod, like No. 6256, but with plain Clamp and plain Target,
6257.	Philadelphia Rod, " " 6255, " " " 10ths " 100ths, "
	Target scale reads to 1 mm.
6258.	Philadelphia Rod, like No. 6254, but metric, 2.2 meters, extending to 4 meters
6259.	Philadelphia Rod, like No. 6254, but div. feet to in. and ½ in.; target reads to ½ in
	For extra Targets, see page 395. For Rod Levels and Canvas Covers for rods see page 405.




LEVELING AND STADIA RODS.





	Target scale reads to south foot. For pattern of rodsee No 6261 on page 896.
6260.	Light Philadelphia Rod, white maple, with Micrometer Target, Clamp and Vernier, 6.5 feet, extending to 12 feet each \$
6260 C.	Light Philadelphia Rod, like No. 6260, but with plain Clamp and plain Target,
6261.	Light Philadelphia Rod, like No. 6260, but with Micrometer Angle Target
	6254C-6262C. For pattern of rod, see No. 6254C on page 398.
	Vernier reads To To To To To To To To To To To To To
6262.	Light Philadelphia Rod, like No. 6260, but feet div. 10ths and 100ths
6262 C.	Light Philadelphia Rod, like No. 6262, but with plain Clamp and plain Target
6262 \$.	Light Philadelphia Rod, like No. 6262, but 5.8 feet, extending to 10.6 feet
	This rod is made 6 feet long over all, to comply with the law of a number of States prohibiting the carrying of any article over 6 feet long on trolley cars.
6263.	Light Philadelphia Red, like No. 6261, but feet div. 10ths and 100ths
	Target Scale reads to 1 mm.
6264.	Light Philadelphia Rod, like No. 6260, but metric, 2 meters, extending to 3.7 meters each
	Target scale reads to reach to the total reads to reach t
6267.	Mining Rod, white maple, with Micrometer Target, Clamp and Vernier, 8 feet, extending to 5 feet, target with slit. each
6 268.	Mining Red, like No. 6267, but 5 feet, extending to 9 feet "
	Vernier reads O O O O O O O O O O O O O O O O O O O
6267}.	Mining Rod, like No. 6267, but feet div. 10ths and 100ths . each
6268] .	Mining Rod, like No. 6268, but feet div. 10ths and 100ths . "








	Vernier reads to the hot. The hot has been considered as the hot see No 6270 on page 898.
3270.	New York Rod, white maple, engine divided, Micrometer Target, Clamp and Vernier, 6.5 feet extending to 12 feet each \$
	For pattern of rod see No. 6276 on opp. page.
B276.	Telemeter Rod, pinewood, self-reading, folding, with strong, nickelplated bronze hinge, 12 ft., 2 fold, folding to 6 ft. each
6277.	14 . 2 7
	Vernier reads to the first the first three for the first three for the first three for the first three for the first three for three for the first three for the first three for
6280.	Architect's Rod, white maple, brass mounted, with Target, Clamp and Vernier, engine divided, feet to inches and \(\frac{1}{8} \) in., 5\(\frac{1}{2} \) feet, extending to 10 feet each
	Vernier reads to 1000 th to the thing of the things of the
6281.	Architect's Rod, like No. 6280, but feet div. 10ths and 100ths each
628 4 .	Florida Rod, pinewood (in one piece), stout tapering rib with
02071	opening for the hand, 10 feet each
	For pattern of rod see No. beautiful and attributed and attributed
6286 A.	Plain Stadia Red, pinewood (in one piece), tapering rib, 10 feet each
	Plain Stadia Rod, like No. 6286 A. but 12 feet
628 6 C.	
	For pattern of rod see No. benditudated traditional tr
6287 A.	Plain Stadia Rod, Folding, pinewood, strong brass hinge with
	brace, 10 feet, folding to 5 feet each
6287 B. 6287 C.	Piain Stadia Rod, like No. 6287A. but 12 feet folding to 6 feet " """"""""""""""""""""""""""""""""""
	8, 11, 12, 13, 14, 45, 16, 17, 18, 19, 19 For pattern of rod see No.6298 on page 402.
6288.	Cross Section Rod, pinewood, 10 feet, both sides divided, spirit level at each end, opening for the hand each



LEVELING RODS AND RANGING POLES.



 $\mathsf{Digitized}\,\mathsf{by}\,Google$



FLEXIBLE OR POCKET LEVELING RODS.



For pattern of rod see No. 6831


6333. Flexible Rod, 1½ in. wide, 10 feet, div. 10ths and 100ths feet, each \$ 6334. do. 1½ " " 12 " " " " " " " "



6335. Flexible Rod. 3 in. wide, 12 feet, feet div. inches and 1 in . each

For pattern of rod see No. 6331 on opp. page,

6335 S. Flexible Rod, 11 in. wide, 6 feet, feet div. inches and 1 in. . each



For pattern of rod see No. 6831 on opp. page.

6340. Flexible Rod, 3 in. wide, metric, 3.5 meters, div. to cen-

RANGING POLES.

See illustrations on opp. page.


	MEIAL				
6290.	Iron Tubular Ranging Poles, round $\frac{1}{8}$ in. dispainted red and white alternately every foot,	6	8	10	feet
	each (
6291.	Steel Ranging Poles, hexagonal (solid), in dia	meter,			
	painted red and white alternately every foot,	6 R	8		feet
	WOOD (white pine) with hand forged sho				
6000					
6292.	Ranging Poles of best seasoned wood, round, p	_		40	
	red and white alternately every foot,	. 6	8	10	feet
	each S	8			
62928.	Ranging Poles, sectional, reinforced, of best ser wood, tapered, in two sections, painted red and				
	alternately every foot,		8	10	feet
	uncontainly every root,	each	-	10	1000
0000	Danish Dalan (1) at an analytic				
6293.	Ranging Poles of best seasoned wood, octagonal, ta	perea,			
	painted red and white alternately every foot,	6	8	10	feet
	each	В			
6295.	Ranging Poles, metric, of best seasoned wood,	octag.			
	onal, tapered, painted red and white alter				
		2		9	+
	every half meter,	Ø	2}	о ше	ters

each \$




SELF-READING STADIA RODS

FOR LONG DISTANCE WORK.



We show here designs of several Long Distance Stadia Rods which we have made to order. On application we shall be pleased to give prices for making special rods.



For pattern of rod see No. 6275 on page 898.

6275. Long Distance Stadia Rod, Pinewood, self-reading, with strong bronze hinge, 14 ft., 2 fold, folding to 7 ft., each \$



ROD LEVELS.



Illustration about 1/2 size.



6300.

No.6299.

Rod Levels are used for determining whether the rod is held perpendicular.

In No. 6299 the long angle plate insures proper contact if held to the rod; it may also be attached to the rod by means of a round-head screw for which there is a keyhole slot in the plate.

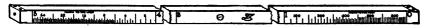
No. 6300 may be attached to the rod by means of a rubber band, for which purpose it is provided with two folding hooks.

CANVAS COVERS

FOR RODS AND POLES.

These covers are of heavy canvas, well made, to protect the rod or pole. In ordering these covers, please state for which catalogue number of rod or pole, and give length of pole.

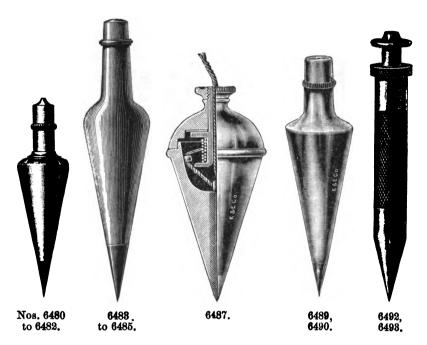
STANDARD MEASURES.



We make to order Standard Measures of wood, iron, brass or nickel silver, graduated in U.S. or any foreign measure. Prices according to specifications.



PLUMB BOBS.



6480.	Fine Brass	Plumb	Bob, with habout				-					£ /
6481.	do.	do.	"		".							
6 482 .	do.	do.	44	12	".							"
6483.	Fine Brass	Plumb	Bob, with	hard	dened	lstee	el p	oint	, 8	cr	we	
			cap, lo	ng n	eck,	a bou	t 1 4	oz.	•	•	•	44
6483-1	. do.	do.		do.		"	18	"				"
6484.	do.	do.		do.		"	24	"				"
6485.	do.	do.		do.		"	82	"				"
6487.	Fine Brass wound		Bob, with re		t any		t of	' its	le	ng	th,	"
488.	Plain Iron	Plumb 1	Bob, about	7 oz	z							"
6489.	Plain Brass											"
6490.	do.	do.	"		"			12				

6491. Sheaths for Plumb bobs, see next page.



STEEL AND MERCURY-FILLED PLUMB BOBS.

6492 B. Fine Solid Steel Plumb Bob, nickelplated, with screw cap, about 6 oz., 5 in. long, 11 in. diam., each.

6493B. Fine Steel Plumb Bob, nickelplated, with screw cap, leaded with mercury, about 8 oz., 5 in. long, 11 in. diam., each.

Plumb Bobs Nos. 6492B and 6493B are made of steel rod. Their small diameter permits of their use close to walls or other surfaces and prevents their being readily swayed by the wind. The No. 6493B is hollow and filled with mercury, which makes it very heavy for its size, and brings the center of gravity nearer to the point of the bob.

SHEATHS FOR PLUMB BOBS.



6491 A.	Sewed Leather	•					• •								•	each \$
6491 B.	do.	12 to	14	oz.												"
6491 C.	do.	18 to	24	oz.												**
6491 D.	do.	32 to	48	oz.		•			•					•		"
	P	LUMB	נ	во	E	3	(CO)]	R	D	•				
6496.	Plumb Bob Cor	d, best line	n, 1	thin	, r	ne	di	ur	n (or	th	ic	k.	pe	er	yard \$

best braided silk . . .

6497.

do.

STAKE TACKS.

SPADS.





6494.	Stake '	racks, galv	anized, tin	box of 50
6495.	do.			" 100
6495 B.	do.	do.	" in b	ulk (5 lbs. or over) per lb.
	These the plum	tacks have b bob, if sus	an indenta pended, ex	tion in the surface of the head, so that actly indicates location.
6498.				ery's, steel, 2½ in., for suspending
		ımb bob fr		s in mines; tin box of 50
6498 M.	do.	do.	do.	in bulk, per lot of 1000
6499.	do.	do.	do.	but $1\frac{1}{2}$ in. tin box of 50
6499 M .	do.	do.	do.	in bulk, per lot of 1000

SURVEYOR'S LEATHER BAGS.







EXTRA-FINE


FIELD AND MARINE GLASSES.

The Field and Marine Glasses and Prism Binoculars here listed are of the finest quality and finish. They have been selected to meet the exacting requirements of the Engineer, Tourist, Sportsman and Naturalist, and may be depended upon to be of the highest optical efficiency and satisfactory in every respect.

All of these glasses can be adapted to the distance between the eyes of the observer, as the bars connecting the two bodies are hinged. A short graduated arc and index facilitate setting the interpupillary distance when this is once determined. The focusing is by means of a central thumbscrew.



No. 6923.



6929.

- 6923. Field and Marine Glass, Object Glass 1\frac{3}{2} in., magnifying power 3\frac{1}{2} diameters, field of view 115 yards at 1000 yards. Body finished in black lacquer and black grained leather. Weight about 15 oz. In stiff leather Sling Case, with shoulder strap and cord each \$
- *6929. Field and Marine Glass, Object Glass 13 in., magnifying power 6 diameters, field of view 60 yards at 1000 yards.

 Body finished in black lacquer and black grained leather, sunshades leather covered, weight about 21 oz.

 In stiff leather Sling Case, with shoulder strap and cord, "

^{*}See note on page 410.



EXTRA-FINE

FIELD AND MARINE GLASSES.



No. 6938.

*6933. Field and Marine Glass, like No. 6929, but Object Glass 1\frac{3}{4} in., magnifying power 8 diameters, field of view 50 yards at 1000 yards. Body of aluminum. Weight about 14 oz
*6934. Field and Marine Glass, like No. 6929, but Object Glass 1½ in., magnifying power 9 diameters, field of view 45 yards at 1000 yards. Body of aluminum. Weight
about 15 oz each \$ *In the glasses Nos. 6929 to 6934, the focusing screw is independent of the telescoping arrangement, so that closing the glass and drawing out the tubes will not disturb the focus to which they have been adjusted by the focusing screw.
6936. Field and Marine Glass, Object Glass 17 in., two magnifying powers, 42 and 62 diameters, field of view 70 and 50 yards at 1000 yards. Body finished in black lacquer and black grained leather, sunshades leather covered. Weight about 24 oz. In stiff leather Sling Case with shoulder strap and cord each \$
The two powers of this glass are produced by a movable auxiliary lens in the eye- piece, which drops into the field or out of it according to the position in which the glass is held. The upper cross bar is marked to show which power is employed.
6938. Field Glass, Object Glass 1.5 in. (40 mm.) effective diameter, magnifying power 6 diameters. Field of view

80 yards at 1000 yards. Angular measure 4.5°. Body finished in black lacquer. Weight about 19 ozs. Stiff leather Sling Case with shoulder strap. each \$



EXTRA-FINE

PRISM BINOCULARS.

These Prism Binoculars are of latest improved design, and of the finest quality in regard to their optical features and to the mountings and casings. They will withstand considerable rough usage without disturbing the adjustment of the prisms, and the casings are so accurately made that the reflecting surfaces are protected against dust and moisture under extreme variations of temperature and humidity.

They are focused by means of a central thumb screw, and one of the eyepieces can be adjusted to compensate for any difference of refraction in the eyes.



No. 6942.

6942. Prism Field Glass, Object Glass 1 in. (24mm.) effective diameter, magnifying power 6 diameters. luminosity 16. Field of view 140 yards at 1000 yards. Angular measure 8.0°. Body finished in black lacquer and heavy grained leather. Weight about 19 ozs. Stiff leather Sling Case with shoulder strap. .



No. 6943.

6943. Prism Field Glass, Object Glass 13 in. (80 mm.) effective diameter, magnifying power 6 diameters. luminosity 25. Field of view 150 yards at 1000 yards. Angular measure 8.5°. Body finished in black lacquer and heavy grained leather. Weight about 26 ozs. Stiff leather Sling Case with shoulder strap. each \$



PRISM BINOCULARS.



6946. Prism Field Glass, Object Glass 1.% in. effective (30 mm.) diameter, magnifying power 8 diameters. Relative luminosity 14. Field of view 115 yards at 1000 yards. Angular measure 6.5°. Body finished in black lacquer and heavy grained leather. Weight about 27 ozs. Stiff leather Sling Case with shoulder strap.

. each 8





*N6948. Prism Field Glass, Object Glass 23 in. (60 mm.) effective diameter, magnifying power 12 diameters, Relative luminosity 25. Field of view 75 yards at 1000 yards. Angular measure 4.3°. Body finished in black lacquer and heavy grained leather. Weight about 60 ozs. Stiff leather Sling Case with shoulder strap

NOTE. On account of its high magnifying power, this glass should be firmly supported during observations. When holding it in the hand, the arm should rest upon some rigid object, to obtain the full benefit of the high power.

Digitized by Google




EXTRA-FINE SPYGLASSES.



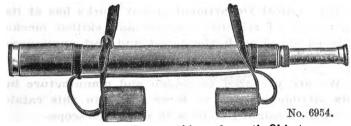
No. 6949.

6949. Spyglass, 1½ inch achromatic Object Glass, magnifying power 12½ diameters, one draw tube; length closed about 17 in.; extended 21 in. Body enameled leather color each 4





glass, U. S. Navy Pattern, $1\frac{7}{8}$ in. achromatic Object Glass, magnifying power $13\frac{1}{2}$ diameters, one draw tube with focusing device (knurled ring), length closed about 22 in.; extended 26 in. Body leather covered; leather caps and shoulder strap each \$



Glass, U. S. Navy Pattern, 2d in., achromatic Object
Glass, magnifying power 30 diameters, one draw
tube with focusing device (knurled ring). Length
closed about 24 in.; extended 28 in. Body leather
covered; leather caps and shoulder strap, each \$




The Optical Department of our works has at its disposal a staff of scientific experts and skilled mechanics, and is equipped with the latest and best appliances and precision tools.

We are prepared to design and manufacture instruments similar in type to those listed in this catalogue, either with straight line or with prism telescope.

Our facilities enable us also to make repairs on such instruments in the very best manner.



MAGNIFYING GLASSES.



N6970. Reading Glasses, Nickel-plated Rim, Black Handle, Best Quality.

1½ 2 2½ 3 3½ 4 4½

each \$

POCKET MAGNIFYING GLASSES

MOUNTED IN METAL.



No. 6980.




6986.

5 in.

6980.	Round,	bronze	d fram	ie, 1	lens,	1	in.						each	\$
6981.	do.	"	"	2	"	1	"						"	
6982.	do.	66	"	8	"	1	"						"	
6985.	do.	nickel	silver	fran	ne, 1	lei	ıs,	1	in.				"	
6986.	do.	"	"	"	2	6	"	1	"				***	
6987.	do.	44	"	"	3	6	6	1	"				"	

These glasses have a large, flat field and good magnifying power; they are well adapted for reading graduations on Surveying Instruments. As they are mounted in metal they are more durable than those mounted in hard rubber. The mountings are non-magnetic.

MOUNTED IN RUBBER.



No. 7002.

7000.	Oval·Pattern,	1	lens,	1	in.	diameter				each	\$
7001.	do.	1	"	$1\frac{1}{2}$	"	66				"	
7002.	do.	2	lenses,	1	"	44				"	
7003.	do.	2	"	11	"	"				"	



ACHROMATIC POCKET MAGNIFIERS.







7022.

7021. Pocket Magnifier achromatic, nickelplated brass frame, lens

in., magnifying power about 5 diameters, a very
fine glass with good definition, for examining ore, etc.; each \$

7022. do. do. but in brass cylinder Case "



No. 7023.



7024.



7026.

THREAD COUNTERS.

(LINEN PROVERS.)



No. 7035.

7035.	Thread Counter,	folding	brass	frame,	ł	in.	field			each	\$
7036.	do	"	44	"	ł	"	"			"	
7037.	do	"	66	**	1	"	"			u	



K & E MEASURING TAPES.

Patented.

Manufactured by

KEUFFEL & ESSER CO.

These American-made tapes are recommended for their superiority in design, material, norkmanship, and accuracy. They are graduated according to the U. S. Standard of the National Bureau of Standards at Washington, D. C.

Our Steel Tapes in feet are standard at 62° F; those in metric measure

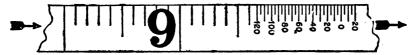
at 20°C.

KECO FINISH.

By this name we designate the superior finish which we put on all our steel tape lines. It produces a dense, even, black line surface with bright-steel graduations and figures of exceptional legibility. The KECO finish wears well, guards against rusting, tends to preserve the appearance of the line and obviates the necessity of greasing to protect it.

For description of "Ready Reading" Graduations, see page 418.

K & E STEEL TAPES WITH THERMOMETER SCALE.



Ending of 100 foot tape with Thermometer Scale. Actual size.

F. S. Patent Thermometer Scale on 50 or 100 foot tape, extra \$

As a means of obtaining additional accuracy and uniformity in measuring, we recommend steel tapes with thermometer scale. This scale is graduated to correspond to the contraction and expansion of the tape, according to the Fahrenheit thermometer for tapes graduated in feet, or the Centigrade thermometer for tapes in metric measure. It takes the place of the terminal mark of the tape and the terminal point lies at that mark of the thermometer scale which corresponds to the prevailing temperature reading at the time of taking the measurement. For instance, when the temperature registers 80°, the terminal point will be at the graduation numbered 80 on the thermometer scale, at 20° it will be at the graduation numbered 80 on the thermometer scale, at 20° it will be at the graduation numbered 20, etc., etc. The above out, which is actual size, will show how important it is for exact measuring to make this correction for temperature, as the variation in 100 feet between 90° above and 20° below zero is about .07 feet. (The fig. "9" in the cut is the 9th tenth of the last foot of a 100 foot tape.)

This scale cannot be applied to Liliput, Midget. Dwarf, Handy, Home or Armor Tapes nor to tapes less than one-quarter inch wide, the latter exception including the Flat Wire Tapes and Band Chains listed on pages 441 to 452 inclusive.

For Pocket Thermometers, see page 378.

K & E STEEL TAPES WITH STATED TENSION.

T. E. Determining the tension and etching it on the line, for tapes up to 100 ft........... extra \$

To secure uniformity in measurements, we etch on any of our steel tapes (except Liliput, Midget, Dwarf, Handy, Home and Armor) the tension (in pounds, to the nearest halfpound) at which the tape is standard at 62° F. when supported for its entire length, and also when supported at its ends only.

For determining the tension of longer lines and etching on the line, prices will be according to conditions and will be quoted on application.

EXTRA- LONG TAPES.

We list our tapes in lengths up to 100 feet. If they are wanted of greater length, we make them to order in any of our styles with suitable cases or reels. For lengths beyond 100 feet. Flat Wire Tapes and Band Chains are generally preferred.



K&E.

"READY READING" TAPES

Prevent Errors and Save Time.

The foot numbers, which are repeated at every sub number, are placed at right angles to the sub numbers and are read across the tape instead of lengthwise. This arrangement facilitates reading and thus prevents errors and saves time. In making horizontal measurements greater than five feet, the tape user is "behind" his tape, so that this lateral position of the foot numbers is the most natural and convenient, for both horizontal and vertical measuring, as shown in the cuts below. Furthermore, it is much less confusing than where all numbers (foot and inch or tenth alike) are positioned longitudinally on the tape; in which case, foot numbers and sub numbers, being often duplicated, are frequently mistaken for each other.

The foot number is repeated at every inch mark or tenth mark, directly ahead of the sub number, throughout the entire length of the tape. This absolutely prevents mistakes in reading the tape, since there can never be the slightest doubt as to the number of feet measured at any point on the tape.

The great advantages of this system of numbering are instantly obvious to any one who uses a tape, and will be fully appreciated because almost everyone has made mistakes of a foot in measuring with tapes numbered in the ordinary way, with the foot figures appearing only once every twelve inches. Such mistakes are always troublesome, frequently costly and sometimes dangerous.

Much time is also saved by this system of numbering, as one need not look back to the beginning of the foot to see the foot



number; on the contrary, it is constantly in front of the eye in close juxtaposition to every sub number.

K & E Steel and Woven Tapes, Nos. 7152 to 7515 (except "New York") are now furnished with "Ready Reading" Graduations.





SUBDIVISIONS.

U. S. STANDARD.

- Steel Tapes in 12ths have the foot graduated to inches (15 foot) and each inch to eighths, making the ultimate graduation inch, except the Liliput, Midget, Dwarf and Mechanic's Tapes, which are graduated to inch.
- Steel Tapes in 10ths have the foot graduated into 10 parts and each to again into 10 parts, making the ultimate graduation 100 foot.
- Woven Tapes in 12ths have the foot graduated to inches (15 foot) and the inches to halves, making the ultimate graduation half inch, except the Piccolo Tape, which is graduated to 1 inch.
- Woven Tapes in 10ths have the foot graduated into 10 parts and each 10 into halves, making the ultimate graduation half tenths of a foot, except
- the Piccolo Tape, which is graduated to 1/3 and 1/3 foot.

 Spring Winding Pocket Tapes: Tip Top Tapes are graduated to inches in 16ths, except Nos. 7713 TF, 7714 TF, 7714 TFM and 7723 TF, which are graduated to feet, inches and 16ths, and Nos. 7711-4 and -8 which are graduated to inches and 16ths, other side to feet and lin. or lin., respectively.
- Spring Winding Pocket Tapes Tip Top Tapes Nos. 7710 D to 7714 D, in 10ths have the foot graduated into 10 parts and each 10 again into 10 parts, making the ultimate graduation 100 foot.
 - Steel Tapes on which the measurement begins "on the line" have the zero mark 12 or 10 foot respectively from the end of the line.

METRIC.

- Steel Tapes in Metric measure are graduated to half centimeters, the first decimeter to millimeters
- Woven Tapes in Metric measure are graduated to half centimeters throughout. Spring Winding Pocket Tapes in Metric Measure are graduated to millimeters throughout.
 - On all tapes in the METRIC measure except Paine's pattern tapes, the measurement begins "on the line."

OFFICIAL CERTIFICATE OF COMPARISON.

We can furnish a Certificate of Comparison by the National Bureau of Standards at Washington for any of the **K** & **E** Steel Tapes, the graduations of which begin on the line. The following prices for comparing include the Bureau's fee and the transportation charges to and from Washington.

- For total length not greater than 100 feet or 50 meters either supported throughout or at intervals....
 For each additional 100 foot or 50 meter interval...
- Cb. For each additional 100 foot or 50 meter interval on the back of Cc.
- Cd.
- For comparing total length supported throughout and at intervals,
- Ce. Same for each additional 100 feet or 50 meters. Cf. For each sub division compared
- For determination of length at an additional tension, or with an additional number of points of support when being tested supported at intervals, for each 100 foot or 50 meter interval.
- For determining the tension to the nearest 0.5 pound or 0.25 kilogram at which the tape is the most nearly correct at the standard temperature, there will be an additional charge for each 100 foot or 50 meter interval of
- Ci. For determination of Young's modulus of elasticity for each 100
- Cj. For determining the weight of a tape per foot or per meter. .



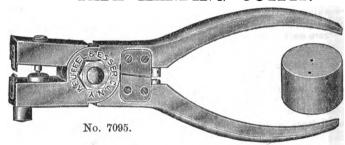
OFFICIAL CERTIFICATE OF COMPARISON. (Cont'd.)

- each 100 foot or 50 meter length or fraction thereof of . . Cn. A discount of 20 per cent will be allowed on the above fees
- when tapes are submitted in lots of five or more.

 Co. Comparison of a 50 meter tape on the geodetic comparator...

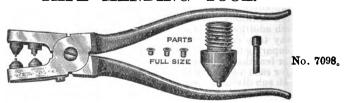
The certificate of the Bureau of Standards states, among other data, the temperature at which comparison was made, the method of support, the tension at which tape was compared, and the length corrected for the temperature of 62° F for tapes graduated into feet, or 20° centigrade for metric tapes.

TAPE MENDING OUTFIT.



7095. K&E Tape Mending Outfit, one punching pliers with end nipper, shears and hammer, all combined in one tool. One extra punch for pliers. One rivet set, one small anvil. One box of rivet pins. One clamp, several pieces of 3/2 in. tape steel; in canvas bag, each \$

TAPE MENDING TOOL




7098. Tape Mending Tool, combined cutter and riveter, 8 in., a light and convenient tool for quickly repairing tapes in the field. Tool, with 1000 eyelets (500 each of two sizes)...each Extra eyelets (500 in a package)....per mille

REPAIRING TAPES.

We promptly attend to any repairs on steel or woven tapes at a moderate charge.





Chio K & E Steel Tapes, 1/2 in. wide, on patent brass frame, large center with long folding handle, frame and all mountings nickel-plated. Graduations begin on the line.

1041 - 11 4					Le	ıgtn	ın	Te	et,	50	100
12ths of feet		•	٠	•	٠				. No	. 7152T	100 7155 T
10ths " "	•		•	٠	٠	• •					7155D
				_					each	\$	
Metric (one side only)				Ler	ıgt	h in	M	eter	8,	15	30
Metric (one side only)		•	•	•	•				. No.	. 7152 M	30 7155 M
									each	8	
Metric, other side 12ths of feet									. No.	. 7152TM	7155 TM
									each		

CONON K & E Steel Tapes 3/8 in. wide, on patent brass frame, large center with long folding handle, frame and all mountings nickelplated. Graduations begin on the line.

Length in feet, 50 100 150. 200.

12ths of feet No. 7162 10ths " "	7165 T 7165 D	7166 T 7166 D	7167 T 7167 D
Metric (one side only)		15 No. 7162 M ch \$	30 7165 M
Metric, other side 12ths of feet	 		7165 TM

*The reels of the 150 and 200 foot Texas Tapes are like those of the shorter lengths, but have crossarms (four-arm reels).

Plaine K & E Steel Tapes, 5/18 in. wide, Paine's Pattern, on patent brass frame, large center with long folding handle; frame and all mountings nickelplated, two handles for tape line. Graduations begin at end of line.

4013 44 .	Length in feet, 50	100
12ths of feet	No. 7172T	7175T
10ths " "	· · · · · No. 7172D	7175D
	each \$	
30.00	Length in Meters, 15	30
Metric (one side only)	No. 7172 M	7175 M
	each 🤼	
Metric, other side 12ths of feet	No. 7172TM	7175 TM

each \$ 7185. Berkeley Tape, see page 423. For sequence of catalogue numbers, see Number Index.




K & E

BRONZE TAPES.

(Special Bronze Alloy)

RUST PROOF.



K & E BRONZE TAPE 1/2 in. wide, on patent brass frame, large center with long folding handle, frame and all mountings nickelplated. Graduations begin on the line.

	Length in feet, 50	100
12ths of feet	No. 7387 T	7389 T
10ths of feet	7387 D	7389 D
	each 🕏	

The Bronze Tapes are intended for use in salt or fresh water, mine waters, on board ship, etc. The lines are heavy bronze ribbon and the etched graduations are sharp and easily read.


Bronze Tapes in other measures or of other lengths, made to order.

For sequence of catalogue numbers, see Number Index. .



K & E STEEL TAPES.

KECO Finish.



Scrhology

K & E Steel Tapes, 1/4 in. wide, Paine's Pattern, metal reel with leather strap handle, large center with long folding Two handles for tape line. Reel and all mountings nickel-plated. Graduations begin at end of line.

Please order by number.

each \$


Swow K & E Steel Tapes, 1/4 in. wide, Paine's Pattern, heavy brass reel with leather strap handle, large center with long crank and swiveling handle. Two handles for tape line. Reel and all mountings nickel-plated. Graduations begin at end of line.

The Purdue is an extra-heavy tape, which will stand rough usage.

each \$



K & E STEEL TAPES. KECO Finish.



Graduations
"Ready Reading"

Connell K & E Steel Tapes, 3/8 in. wide, stout bent leather case, patent center, long swiveling flush folding handle, opened by pushing handle pin from opposite side of case. Nickelplated mountings. Graduations begin at outside end of ring.

Length in feet, 25 12ths of feet No. 7250 T 10ths	50	75	100
	7252 T	7254 T	7255 T
	7252 D	7254 D	7255 D
12ths of feet and links No. 7250TL 10ths " " " 7250DL each \$	7252 TL 7252DL	7254 TL 7254 DL	7255 TL 7255 DL

Graduating Cornell Steel Tapes to 16ths inches throughout, add per foot \$
Length in Meters. 10 15 20 25 30
Metric (one side only) No. 7251 M 7252 M 7253 M 7254 M 7255 N
each \$

Metric, other side 12ths of feet No. 7251 TM 7252 TM 7253 TM 7254 TM 7255 TM each \$

TREE TAPE.



No. 7262DP.

7262DP. Come K & E Steel Tree Tape, 3/8 in. wide, 50 ft., one side 10ths and 100ths feet, other-side, in the proportion of circumference to diameter, to feet, 10ths and 100ths, stout bent leather case, patent center, long swiveling flush folding handle, opened by pushing handle pin from opposite side of case. Nickelplated mountings. Jointed anchor peg for fastening to tree. Graduations begin at end of line, each \$

As the two sides of this tape are graduated in the ratio of diameter to circumference (1:3.1416), either dimension can be read off opposite the other.

For other Circumference Tapes, see pages 429 and 454.



K & E STEEL TAPES.

KECO Finish.

Graduations "Ready Reading".



Please order by number.

Eiliphik K & E Steel Tapes, 1/4 in. wide, stout bent leather case, patent center, long swiveling flush folding handle, opened by pushing handle pin from opposite side of case. Nickelplated mountings. Graduations begin at outside end of ring.

	Length in feet,	25	50	75	100
	Dimensions,	$2\frac{1}{4}\times\frac{1}{2}$ in.	$2\frac{3}{4} \times \frac{1}{2}$ in.	$8\frac{1}{4}\times\frac{1}{2}$ in.	$8\frac{3}{4}\times\frac{1}{2}$ in.
	Weight,	$3\frac{1}{2}$ oz.	5 oz.	8½ oz.	10⅓ oz.
12ths of feet	(inches in 16ths)	No. 7270T	7272 T	7274T	7275 T
10ths	(to 100ths feet)	7270 D	7272 D	7274 D	7275 D
	eac	h \$			

Length in Meters, Metric (one side only) No. each		15 7272 M
Metric, other side 12ths of feet each	7271 TM \$	7272 TN


The Liliput Steel Tapes are of the same grade, workmanship and accuracy as the Cornell K & E Steel Tapes but of smaller size. They are very compact and light and, therefore, suitable and convenient for the pocket.

Nickelplating Tape Lines, see page 433.



K & E STEEL TAPE.

KECO Finish.



Graduations "Ready Reading".

Democlace K & E Steel Tapes, 5/18 in. wide, Paine's Pattern, stout bent leather case, patent center, long swiveling flush folding handle, opened by pushing handle pin from opposite side of case. Two handles for tape line. Nickelplated mountings. Graduations begin at end of line.

Length in feet, 12ths of feet	50 No. 7292T 7292D 8	75 7294 T 7294 D	100 7295 T 7295 D
Length in Meters, 15 Metric (one side only) No. 7292 M each \$	20	25	30
	7293 M	7294 M	7295 M

The Rensselaer is an extra-fine stout heavy tape.

For Thermometer Scale, see page 417. Etching Tension on Line, see page 417. Nickelplating Tape Lines, see page 433.



K&E STEEL TAPES.

KECO Finish.

Graduations "Ready Reading".



Please order by number.

JUNOVO K & E Steel Tapes, 5/16 in. wide, Paine's Pattern, stout bent leather case, large center with long folding handle. Two handles for tape line. Nickelplated mountings. Graduations begin at end of line.

	Length in feet,	, No	7302 D	75 7304 T 7304D	100 7305 T 7305 D
Metric (one side	Length in Meters, only) eac	_	20 7303 M	25 7304 M	30 7305 M

For Thermometer Scale, see page 417. Etching Tension on Line, see page 417. Nickelplating Tape Lines, see page 433.



K & E STEEL TAPES.

KECO Finish.



Please order by number.

Steel Case, large center with long folding handle. Two handles for tape line. Case and mountings nickelplated. Graduations begin at and of line.

Length in feet, 50	100
10ths of feet No. 7322D	7325 D
each \$	
Length in Meters, 15	30
Metric (one side only) No. 7322 M	7325 M
each \$	

The New York Tape is an extra-narrow full divided tape, and is of heavy tough steel ribbon, so that it has good wearing qualities. It is intended especially for the use of Surveyors who require a strong tape which offers the least resistance to the wind

For Nickelplating Tape Lines, see page 433.



K & E STEEL TAPES.

KECO Finish.



Graduations
"Ready
Reading".

Self-Opening Handle.

HOME K & E Steel Tapes, 3/8 in. wide, stout bent leather case, large center, long folding "Self-opening" handle. Nickelplated mountings. Graduations begin at outside end of ring.

Please order by number.				
Length in feet, 12ths of feet	7350 D	50 7352 T 7352 D	7 5 7354 T 7354 D	100 7355T 7355 D
Length in Meters, 10 Metric (one side only) No. 7351 each \$	15 M 7352 M	20 7353 M	25 7354 M	30 7355M
Metric, other side 12ths of feet No. 7351 each \$	TM 7352TM	7353 TM	7354 TM	7355TM

HOME K & E Steel Tapes, 1/2 inch wide, stout bent leather case, large center, long folding handle. Nickelplated mountings. Graduations begin at outside end of ring.

Please order by number.

, Length in Mete		25	50	75	100
12ths of feet	No.	7340 T	7342 T	7344 T	7345 T
10ths " "		7340 D	7342 D	7344 D	7345 D
each	\$				
Length In Meters,	10	15	20	25	30
Metric (one side only) each		7342 M	7343 M	7344 M	7345 M
Metric, other side 12ths of feet each	t No. 7341TM	7342 TM	7343TM	7344 TM	7345 TM



K&E STEEL TAPES.

BRIGHT Finish.



HANDY K & E Steel Tapes, 3/8 inch wide, black sewed "Leatherite" case plain center with long folding, "self-opening" handle. Graduations "Ready Reading". Nickelplated mountings. Graduations begin at outside end of ring.

Please order by number.

Length in feet,	25	50	75	100
12ths of feet	No. 7383	7384	7385	7386
oo ah	•			

The Handy K & E Steel Tapes are intended to supersede the woven tapes which on account of their low price are often used where a more reliable tape ought to be employed. They are of high quality steel and accurately graduated. The neat sewed leather case of the Handy Tape is convenient to use and to carry in the pocket.

For Nickelpiating Tape Lines, see page 433.

For sequence of catalogue numbers, see Number Index.



K & E STEEL TAPES.

KECO Finish.



ARMOR K & E Steel Tapes, 3/8 in. wide, strong steel case, large center with long folding handle. Case and mountings nickelplated. Graduations begin at outside end of ring.

Please order by number.

Length in feet,	25	50	75	100
12ths of feet No	. 7370T	7372 T	7374T	7375 T
10ths " "	7370 D	7372 D	7374D	7375 D
each \$				
Length in Meters, 10	15	20	25 .	30
Metric (one side only) No. 7371 M	7372 M	7373 M	7374 M	7375 M
each \$				
Metric, other side 12ths of feet No. 7371 TM	7372 TM	7373TM	7374TM	7375 TM

The strong pressed steel case of the Armor Tape, which is unaffected by oil or grit, adapts this Tape particularly well to Mechanics' use.

each

For Nickelplating Tape Lines, see page 433.



K & E STEEL TAPES.

KECO Finish.

Please order by number.




Graduations
"Ready Reading".

Self-Opening Handie.

MIDGET K & E Steel Tapes, 1/4 in. wide, stout bent leather case, long folding "Self-opening" handle. Nickelplated mountings. Graduations begin at outside end of ring.

· Length in feet,	25	50	75	100
Dimensions	28×1 in.	$2\frac{7}{8} \times \frac{3}{4}$ in.	3 1 ×3 in.	3‡×‡ in.
Weight (about)	41 oz.	6½ oz.	81 oz.	10½ oz
12ths of feet (inches in 16ths).	No. 7360T	7362 T	7364T	7365 T
10ths " " (to 100ths feet).	7360D	7362 D	7364 D	7365 D
each	- 8			

The Midget Steel Tape meets the increasing demand for an accurate and durable steel tape of convenient size for the pocket, at a low price. It is similar to the Liliput tape but has a plain center, like the Home Tape.



Graduations "Ready Reading".


Self-Opening Handle.

DWARF K & E Steel Tapes, 1/4 in. wide, strong steel case, long folding "Self-opening" handle. Case and Mountings nickelplated. Graduations begin at outside end of ring.

	Length in feet, 25	50
Dimensions	$2\frac{1}{4} \times \frac{1}{4}$ in.	$2\frac{3}{4} \times \frac{1}{4}$ in.
Weight (about)	$3\frac{1}{2}$ oz.	6 oz.
12ths of feet. (inches in 16ths)		7382 T
10ths " " (to 100ths feet).	7380 D	7382 D
,	each \$	

The Dwarf Steel Tape is an accurate and durable tape. The case is of steel and will stand much wear and rough usage. It is similar to the Armor tape but of pocket size.

7262 D P and 7358. Tree Tapes, see pages 424 and 429. For Nickelplating Tape Lines, see page 433.



HANDLES FOR TAPES.

For Paine's Pattern Tapes.



TENSION AND CLAMPING HANDLES.

For Engineer's Steel Tapes.

These tension handles form a very valuable addition to a tape, as they enable the user to apply exactly the tension at which the tape is standard. They are recommended, also, for use with the fine narrow tapes.



NICKELPLATING STEEL TAPE LINES.

We are prepared to furnish our steel tape lines nickelplated in the best and most durable manner (for protection against rust) at the following extra charge:

Length In feet, 25 50 75 100 extra each \$



WOVEN TAPES.

Woven tapes of any make, are liable to stretch or shrink. Woven tapes should, therefore, not be used when exact measurements are required, without constant attention to their condition by comparison with a standard steel tape. Any of the **K & E** Steel Tapes will answer this purpose, as they are made according to the U. S. Standard of the National Bureau of Standards at Washington.

EXCELSIOR MEASURING TAPES. WARD'S PATENT ENGINEER'S TAPE.



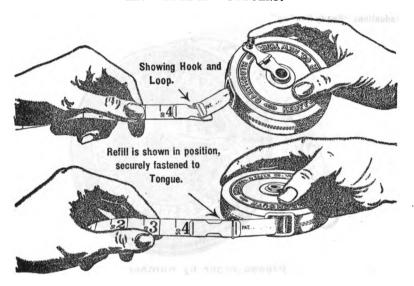
- 7410. Excelsior Engineer's Tapes, Ward's Patent, 50 feet, of same quality as No. 7442 (page 487) in bent leather case, long folding handle. Graduations begin at outside end of ring. All mountings nickelplated, graduated for single-track roadbed, with Directions, each. \$
- 7411. Excelsior Engineer's Tapes, like No. 7410, but graduated for double-track roadbed

This is a woven tape in best bent leather case. One side of the tape is marked in feet and tenths, as for ordinary measurements, while the other side is marked in a special manner for setting Slope Stakes, or for finding the center from the Slope Stakes after the Center Stake has been removed.

A pamphlet, How to Set Slope Stakes, giving full particulars of the method of using them, is supplied with each one of these Tapes.



NEW METHOD OF INSERTING RE-FILLS IN TAPE CASES.



The latest step in the evolution of woven tape lines is illustrated above. One good tape case will usually outlast a number of woven tape lines. The old way of inserting a new tape line in the case was always more or less cumbersome, as it was necessary to open the metal center of the case, remove the end of the old line, insert the re-fill through the mouth of the case, and then—this was the most annoying part of the task—try to make the loop at the end of the re-fill slip over the binding post of the metal center.

In working out the problem of improving upon the old method, we realized that the means to be adopted would have to be applicable not only to new tape cases, still to be constructed, but also to the thousands of our tape cases already in use.


In the patented device illustrated herewith, we offer a most successful solution of this problem. A short strip (or tongue) of woven tape line is attached by a loop to the binding post of the tape case. The other end of the tongue has a special form of hook over which is slipped the specially constructed loop in the end of the re-fill, in the manner shown in the illustration.

Our Harvard, Dartmouth, Piccolo and Samson Tapes are now furnished with this new patented tongue, and re-fills for the above tapes have the new type of loop. These re-fills will also fit old-style cases which do not have the new tongue.



K&E WOVEN TAPES.

Graduations "Ready Reading".



Please order by number.

patent center, long flush folding handle, opened by pushing handle pin from opposite side of case. All mountings nickelplated. Leather reinforced end. Graduations begin at outside end of ring. For patent Refilling Device see page 435.

Length In feet,	25	50	75	100
12ths of feet No.	7420 T	7422 T	7424 T	7425 T
10ths " "	7420 D	7422 D	7424 D	7425 D
each \$				
12ths of feet and Links, No.	7420TL	7422 TL	7424TL	7425 TL
10ths " " "	7420 DL	7422 DL	7424 DL	7425 DL
each \$				
Length in Meters. 10	15	20	25	30
Metric (one side only) No. 7421 M	7422 M	7423 M	7424 M	7425 M
each \$				
Metric, other side 12ths of feet 7421 TM 7	7422 TM	7423 TM	7424 TM	7425 TM
each &				

For lines without case (Re-fills), see page 438.



K&E WOVEN TAPES.

Graduations "Ready Reading".



Please order by number.

Case, long folding handle. All mountings nickelplated. Leather reinforced end. Graduations begin at outside end of ring. For patented Refilling Device, see page 435.

ming conce, eee page 100.				
Length in feet,	25	50	75	100
12ths of feet	7440 T	7442 T	7444 T	7445 T
10ths " "	7440 D	7442 D	7444 D	7445 D
each \$				
12ths of feet and Links, No.	7440TL	7442 TL	7444 TL	7445 TL
10ths " " "	7440 DL	7442 DL	7444 DL	7445 DL
each \$				
Length in Meters, 10	15	20	25	30
Metric (one side only) No. 7441 M	7442 M	7443 M	7444 M	7445 M
each \$				
Metric, other side 12ths of feet . No. 7441 TM	7442TM	7443 TM	7444 TM	7445 TM
each \$				


For Lines without cases (Re-filis), see next page.



K & E WOVEN TAPES (RE-FILLS.)

Please order by number.

	Longth in Motors,	25	50	75	100
13ths of feet			7462 T	7464 T	7465 T
10ths " " " each \$	• • • • • •	7460 D	7462D	7464D	7465 D
12ths of feet and Links,		No. 7460 TL	7482TL	7464 TL	7465 TL
10ths · · · · · ·		No. 7460DL	7462DL	7464DL	7465DL
each 🕏					
Longth in 1	Meters, (O	15	20	25	30
Metric (one side only). each \$	No. 7461 M	7462 M 7	463 M	7464 M	7465 M
12ths of feet and Metric, each \$	No.7461 TM	7462 TM 7	463 TM	7464 T M	7465 TM



Siccolo K & E Woven Tapes, 3/8 in. wide, stout bent leather case, large center, long folding handle, all mountings nickelplated, line reinforced with leather. Graduations begin at outside end of ring. For patented Re-filling Device, see page 435.

Length in feet, . Size and Weight, 12ths of feet (inches in eighths) 10ths " (to 100ths feet) each \$	No. 7480T	30 3½ × ½ in., 8½ oz. 7482T 7482D
Length in Meters, Metric (one side only)	10 No. 7481 M	1 5 7482 M

Piccolo Woven Tapes are warranted to be of the same grade and workmanship as the Dartmouth K & E Woven Tapes. They differ from the Dartmouth only in size and weight, being very compact and light and, therefore, suitable and convenient for the pocket. This is a strong tape and will wear well.

TAPE FOR MEASURING THE BASE LINE.


7482Y. K & E Woven Tape, length 20 yards, graduated to read 1000 yards by single yards each \$

This is a K & E Woven Tape, 8/8 in. wide, stout bent leather case, large center folding handle, all mountinus nickelplated, end reinforced with leather. The line is 20 yards long and graduated on a scale of 1:50 to read direct up to 1000 yards by single yards.

The tape in its case measures about 3-5/8x5/8 in. and weighs about 9 oz. Its compactness and light weight make it convenient for carrying in the pocket.



K&E WOVEN TAPES.



Please order by number.

Samson K & E Woven Tapes, 5/8 in. wide, stout bent leather case, long folding handle. All mountings nickelplated. Extra-heavy line, reinforced end. Graduations begin at outside end of ring. For Patented Re-filling Device, see page 435.

Length in feet,	25	30	75	100
12ths of feet	. No. 7490T	7492T	7494T	7495T
10ths " "	. 7490D	7492D	7494D	7495D
each \$				

The Samson is a woven line which surpasses all others in durability, and is made especially to withstand the severe conditions of railroad construction, lumbering, dock building, mining, etc. The tape will prove highly efficient where steel tapes and other woven lines do not give satisfaction owing to their being affected by dampness. The line is very closely woven and has a coating which protects it from moisture.

LINES WITHOUT CASES FOR SAMSON TAPES.


(RE-FILLS.)

Length in feet,	25	50	75	100
12ths of feet No	. 7500 T	7502 T	7504 T	7505 T
10ths " "	7500 D	7502 D	75 04 D	7505D
each 🕏				



THE POPULAR WOVEN TAPES.

Graduations "Ready Reading".



Please order by number.

THE POPULAR Woven Tapes, 5/8 in. wide, substantial bent leather case, flat folding handle. All mountings nickelplated. Stout woven line, end reinforced with leather. Graduations begin at outside end of ring.

Length in feet,	25	50	75	100
12ths of feet	No. 7510T	7512T	7514T	7515T
10ths " "	751 0D	7512D	7514D	7515D
eac	h \$			
Leng	_j th in Meters,	15	25	30
Metric (one side only)		No. 7512M	7514 M	7515 M
	eac	h \$		

The POPULAR is a low-priced, well-made woven tape in stout bent leather case, with durable center and handle. The line is of the usual width and finish of our woven tapes, heavily coated, and has leather reinforced end.



K&E

FINE FLAT STEEL WIRE TAPES.

HOR

CITY, MINE, BRIDGE AND RAILROAD ENGINEERING,
KECO Finish.

CITY ENGINEER'S STANDARD TAPE.

(Not Subdivided.)



No. 7600.

7600. City Engineer's Standard Tape, ⁸/₈₈ in. wide, 50 ft., with improved spring balance adjustable for temperature, with level and thermometer, two nickelplated handles on folding brass reel No. 7650 B. each \$

7601. City Engineer's Standard Tape, like No. 7600, but 100 ft. . "
7605. do. do. like No. 7600, but 25 meters "

The spring balance consists of two telescoping brass tubes connected by a strong spring; the inner tube carries the spirit level and tension mark, and the outer one carries the thermometer which is protected by a revolving semi-tubular cover. A knurled clamping ring encircles the outer tube; in it is cut a V-shape groove representing the END MARK of the measure. The spring balance up to the groove in the ring is INCLUDED IN THE MEASURE. On the outer tube is engraved the temperature scale, which compensates expansion and contraction and is marked with the corresponding degrees Fahrenheit. Correction for temperature, i.e. allowance for contraction and expansion is made by adjusting the clamping ring on the temperature scale to the degree indicated by the thermometer. The starting point is marked by another V-shape groove in a brass plate at the other end of the tape. There are no intermediate graduations on this tape, and the tension and temperature corrections apply to its entire length only.

DIRECTIONS.

To use this tape, adjust the clamping ring according to the temperature as read on the thermometer, then bring the V-shape zero groove in the brass lug at the other end of the line exactly over the starting point by means of a suspended plumbbob; pull the telescoping handle until the tension marks coincide, and bring the tape into a horizontal plane by means of the spirit level. A second plumbbob suspended from the V-shape groove on the spring balance will then indicate the terminal point on the ground.



K & E FLAT WIRE TAPES, GRADUATED.

These tapes are made of the best and toughest flexible steel ribbon, carefully tempered to prevent breaking or kinking. They are graduated according to the standard of the National Bureau of Standards and are correct at 62° Fahrenheit.

For certificate of temperature and tension, see pages 419 and 420.

FLAT WIRE TAPES WITH ETCHED GRADUATIONS.

KECO FINISH.

4+49 45+50 46+69 47+78 V

Etched graduations, (No. 7607).

Graduated to feet only.

7607.	Flat Wire Tapes, KECO finish, in. wide, graduated at every	
	foot, endfeet to 10ths and 100ths. The graduations are	
	etched in a new manner, which insures their durability in	
	rough work. They can be furnished in any length up to	
	500 feet; 2 detachable nickelplated brass handles. 100 feet.	\$
	Each additional 100 feet	

215

Etched graduations, (No. 7608).

Graduated, feet to 100ths throughout: Flat Wire Tones KECO finish Lin wide stehed to 10ths and

, 000.	100ths ft., black line, bright numbers and graduations.
	They can be furnished in any length up to 500 feet. 2
	detachable nickelplated brass handles, 100 feet
	Each additional 100 ft., same graduation
7809	Flat Wire Tanes like No. 7608 but nickelplated

Each additional 100 ft., same graduation.....

Above tapes with one extra subdivided foot BEFORE zero, furnished to order without extra charge.

Reels are listed separately(see page 445, etc.) and are not included in the price of these tapes.

Fine flat wire tapes graduated in Links, Varas, or other measures, furnished to order at short notice.



FLAT WIRE TAPES, GRADUATED ON CLAMPED SLEEVES.



Graduations on clamped sleeves, (No. 7610).

Our Fine Flat Wire Steel Tapes with brass sleeves are of the most improved type. The sleeves are firmly clamped (or clamped and soldered) and are notched directly opposite the graduation, for the exact locating of the plumb-bob line. The ends of the sleeves are beveled to prevent their catching on obstructions when measuring, or on each other when winding or unwinding the tape.

These Tapes can be made in any length up to 1000 feet, without joints.

FLAT WIRE TAPES, METRIC; CLAMPED SLEEVES.

without extra charge.

H. ILT Graduations on clamped sleeves, (No. 7612). Flat Wire Tapes, (Metric) KECO finish, in. wide, graduated on 7612. clamped brass sleeves, 2 detachable nickelplated brass handles, graduated every 20 cm., end meters to decimeters, 25 meters, Each additional 25 meters . . . 7612C. Flat Wire Tapes like No. 7612, but graduated every half meter, end meters to decimeters, 25 meters Each additional 25 meters . 7612E. Flat Wire Tapes like No. 7612, but graduated every meter, end meters to decimeters, 25 meters...... Each additional 25 meters Reels are listed separately (see page 445 etc.) and are not included in the price of these tapes.

Fine flat wire tapes graduated in Links, Varas, or other measures, furnished to erder at short notice.



FLAT WIRE TAPES GRADUATED ON SOLDERED SLEEVES.

	Graduations on soldered sleeves, (No. 7613).	
7613.	Flat Wire Tapes, & in. wide, graduated on tubular brass sleeves carefully soldered to the tape, to prevent corrosion from moisture entering between sleeves and tape line, heavily plated with white metal (to resist rust), 2 detachable nickelplated brass handles, graduated every foot, end feet to 10ths., 100 feet . \$ Each additional 100 ft., same graduation	
7613D.	Flat Wire Tapes like No. 7613, but graduated every 5 feet, first and last five feet every foot, end feet to 10ths, 100 feet Each additional 100 ft., same graduation	
7613F.	Flat Wire Tapes like No. 7618, but graduated every 10 feet, first and last five feet every foot, end feet to 10ths., 100 feet. Each additional 100 ft., same graduation	
	bove tapes with one extra subdivided foot BEFORE zero, furnished to order extra charge.	
	FLAT WIRE TAPES, METRIC, SOLDERED SLEEVES.	
		₽
	Graduations on soldered sleeves, (No. 7614).	_
7614.	Flat Wire Tapes. (Metric) in wide, graduated on tubular brass sleeves carefully soldered to the tape to prevent corrosion from moisture entering between sleeves and tape, heavily plated with white metal (to resist rust), 2 detachable nickel-plated brass handles, graduated every 20 centimeters, end meters to decimeters, 25 meters	
7614C.	Flat Wire Tapes like No. 7614, but graduated every half meter, end meters to decimeters, 25 meters	
7614 E.		

NOTE. Etched tapes (or tapes with etched end units) can be furnished nickelplated, but they cannot be furnished plated with white metal. Tapes plated with white metal cannot be furnished with end units etched.

Each additional 25 meters

Reels are listed separately (see page 445 etc.) and are not included in the price of these tapes.



For Clamping Handle to attach at any part of tape line, and for Tension Handles, see page 433.

Fine flat wire tapes graduated in Links, Varas, or other measures, furnished to order at short notice.



REELS FOR FLAT WIRE TAPES.

The reels here described embody all the latest improvements, the result of years of experience and study.

Any of the Steel Tapes listed under Nos. 7607 to 7614 can be furnished on the Reels here listed, with such limitations as to length as are stated in the descriptions of the reels.

The prices of Flat Wire Tapes are for the tape lines only; the price of the reel is extra.



7650 A.



7650 A folded.

7650A. Folding Reel, hardwood, plain, nickelplated brass trimmings, for tapes 100 to 500 ft. long.....each



No. 7650 B.



7650 B. folded


7650B. Folding Reel, brass, nickelplated, hardwood knob, for tapes 100 to 200 ft. long each 4

Please note that these prices are for REELS ONLY. The lines shown on some of the cuts of the reels are for better illustration.

When ordering reels separately, please state for which length of ine and kind of graduation.



COLORADO STEEL REEL.



This reel is intended for steel tapes from 100 to 500 feet long, up to $\frac{5}{6}$ in. wide. It is substantially built, of steel throughout, with a hardwood supporting handle. For reeling the tape, there is a long folding handle which "locks" into an opening at either end of the frame, and thus prevents the tape from unwinding, when only a part of its length is required.

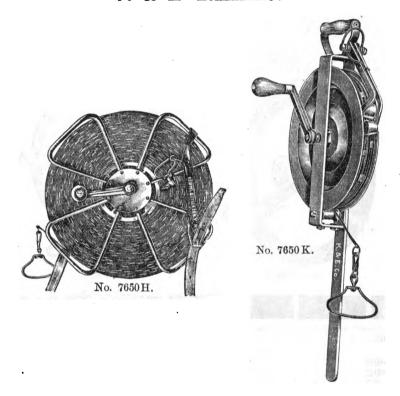
This is a sturdy reel, and meets a definite need.

7650 G. Colorado Steel Reel, frame 17 in. long; drum 18 in. in diameter, 2 in. wide; long folding lock handle; for steel tapes 100 to 500 feet long, up to 5 inch wide. each \$

When ordering, please mention kind of tape, also width and length, for which the reel is intended,



K & E REELS.



7650H. K & E Improved Metal Reel, with strong shoulder strap, for lines from 300 to 500 feet, for \(\frac{1}{2}'' \) lines only . . each \(\frac{2}{3} \)

Reel H is a heavy metal skeleton reel with large center and extra-long handle with large knob. It is very strongly and substantially built. The eight metal arms are so arranged that they preclude kinking of the line during winding and leave the wound line freely exposed to the air for rapid drying and cleaning.

7650 K. Mine Reel, steel, 10 in. diameter, 24 in. over all with arm extended. Spooling controller for distributing the line evenly on the reel when winding. Large roller to mouth piece. Long stout steel crank with hardwood handle. Weight about 5 pounds. For lines from 800 to 500 feet.

This reel will be found very convenient for use in mines. It is of steel and very substantially built. The folding steel arm, when extended, supports the reel while winding the tape and is folded across the reel when not required.

Please note that these prices are for REELS ONLY. The lines shown on some of the cuts of the reels are for better illustration.



EXCELSIOR BAND CHAINS.

(Patented) **KECO Finish.**

The Excelsior Band Chains are of heavy steel ribbon % in. wide, (except No. 7668.) They are graduated and marked by rivets at every foot or links and numbered at every 5 feet or 5 links on brass plates riveted to the tape, with additional number marks at every 10 feet or links. The number plates have rounded edges so that they will not catch, and they are notched to insure correct locating of the plumbing cord. A wooden folding reel like No. 7650-A, page 445, and two detachable handles are furnished with the band chain and are included in the price.



No. 7660 C.



7668.









Graduations of Patent Excelsior Band Chains Nos. 7660 to 7663. 7660. Excelsior Band Chains, 1 in. wide,

50 feet, grad. every foot, end feet to 10ths, each 100 " 7660 B. do. do. do. do. 200 " 7660 C. 800 " 7660 D. do. do. do. do. 200 5 feet. 7661 C. 800 " 7661 D. do. do. " 7662. do. do. 50 " foot, end feet to 7662 B. do. do. 100 " " 7662C. do. do. " 7663C. do. do. 5 feet. " link (100 links) 7663 L. do. do.

For Nos. 7664 and 7666, see page 449. For lines (without reels) see page 452.

EXCELSIOR RAILROAD BAND CHAIN.






Graduations of Excelsior Railroad Band Chains No. 7668.

7668. Excelsior Band Chain, EXTRA HEAVY, for Railroad work, etc... in. wide, 100 feet, graduated every foot on brass sleeves, end feet to tenths, very thick steel band, two swiveling chain handles attached by strong spring hooks and solid rings; best quality and workmanship throughout; reel similar to Style 7650 A (page 445); a correct and very substantial Band Chain for rough work each \$

Any of the above band chains with one extra subdivided foot BEFORE zero, furnished to order without extra charge.



IRONCLAD BAND CHAINS.



IRONCLAD BAND CHAINS are of most substantial construction and very accurate. The line is of heavy steel ribbon, % in. wide. The very practical reel consists of two strong steel plates. 1% in. wide, carrying a large center (for quick and easy winding) with extra-long heavy folding brass handle. The width of the side plates prevents tangling of the line in reeling or unreeling. All metal parts of the reel are heavily nickelplated. The line, when reeled up, is exposed to the air, so that it will dry readily and free itself of adhering soil or dirt. Two large nickelplated handles for the line are furnished with each chain.

with each chain.
We recommend the IRONCLAD BAND CHAINS for their durability; they are practically indestructible.

(1513) (514) (515)

Graduations of Ironclad Band Chains No. 7664.

IRONCLAD Band Chains, heavy black steel ribbon, ½ inch wide, KECO finish, etched graduations at every foot, end feet to 10ths and 100ths. The graduations are etched in a manner which insures permanence in rough work. Reel and all mountings nickelplated; two large handles for the line.

7664B. IRONCLAD Band Chain, 1 in. wide, etched graduations,

100 ft., each

No. 7664 C.

7664C. do.

do.

do. 1 "

do. 200 ft.,



Graduations of Ironclad Band Chains No. 7666.

Made in 3/16, 1/4 and 5/16 in. widths.

IRONCLAD BAND CHAINS, heavy steel ribbon, plated with white metal (to resist rust) and graduated and numbered at every foot on Babbitt metal, end feet to 10ths. Reel and all mountings nickelplated; two large handles for the line.

7666 B-3.	IRONCLAD	Band	Chain,	8 T 6	in.	wide,	100 1	ft.				each \$
7666 B-4.	44	**	4.4	1	"	""	100 4	14				"
7666 B-5.	44	"	**	1 g	"	"	100 4	"				"
7666 C-3.	4.6	"	44	8	"	"	200 4	"				45
7666 C-4.	"	44	4.6	1	"	"	200 '	. 6				"
7666 C-5.	*6	4.6	• 6	1 g	"	"	200	٤.				**

Above band chains with one extra subdivided foot BEFORE zero, furnished to order without extra charge.



DREADNAUGHT BAND CHAINS.

WITHOUT REELS.

STRONGER AND MORE ACCURATE THAN WIRE CHAINS; EASIER TO HANDLE; NEARLY INDESTRUCTIBLE,



No. 7669 B.

Dreadnaught Band Chains are plated with white metal, to resist rust, and are carefully graduated and plainly numbered on Babbitt metal. We furnish them with rawhide handles, but will furnish metal handles at the same price, if they are specified on the order.

Some engineers engaged on large construction work prefer to use band chains without reels, carrying them looped, either over the shoulder or in the hand in figure eight form.



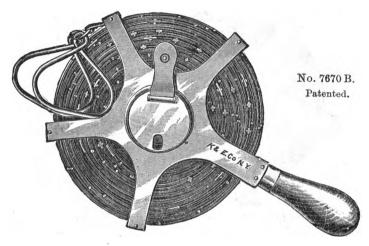
Graduations of Dreadnaught Band Chains.

7669 B-3.	Dreadnau	ght Band C	hains (r	io reel) -	3 in.	wide	, pla	ted		
		raduated a								
-	, 0	ot, end feet							each	\$
7669 B-4.	do.	do.	do.	} in. v	wide,	100	"		66	
7669 B-5.	do.	do.	do.	<u>5</u> "	"	100	"		66	
7669 C-3.	do.	do.	do.	38, "	46	200	"		66	
7669 C-4.	do.	do.	do.	}° "	"	200	"		44	
7669 C-5.	d o.	do.	do.	18 "	"	200	"		66	
7669 D-3.	do.	do.	do.	3 "	"	300	"		66	
7669 D-4.	do.	do.	do.	1 "	"	300	"		66	
7669 D-5.	do.	do.	do.	1 g "	"	300	66		"	
7669 B M.	Dreadn	aught Ban	d Chain	(no reel)	1 in.	wide	, pla	ted	l	
	white, g	raduated a	nd nun	bered	n Ba	bbitt (meta	at	;	
	every hal	f meter, en	d meters	to decin	neters	, 25	met	ers,	each	\$
7669 C M.	do. d	lo. de	o. (io.		50	•	•	"	•

Above band chains with one extra subdivided foot BEFORE zero, furnished to order without extra charge.



CHAMPION BAND CHAINS.



Champion Band Chains are of superior quality heavy steel ribbon, & in. wide. They are numbered at every 5 feet, with additional number marks at every 10 feet. The number plates have rounded edges so that they will not catch, and they are notched to insure correct locating of the plumbing line. Nos. 7670 and 7671 are graduated and marked by rivets at every foot or link; the end feet are subdivided into 10ths. The reel is of stout metal, nickelplated, with polished wooden handle, two nickelplated handles and two rawhide handles for the line. The 100-foot band chain complete, weighs about 2 pounds and measures about 6% inches across. The "Champion" is a substantial and reliable band chain of light weight, strong enough for rough work and easy to wind and unwind. As the whole tape is exposed to the air while on the reel, it is easily dried and kept clean.



Graduations of Champion Band Chains Nos. 7670-7671.

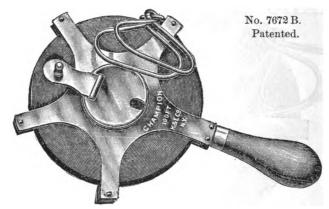
7670 R Champion Band Chain 4 in, wide, superior quality.

1010B	mampion L				-	-	-				_
		h	eavy blue	ed steel r	ibbon,	100	feet	•	•	. each	ւ 💲
7670 C.	do.	do.	do.	· de	э.	200	66		• '	. "	
7670 D.	do.	do.	do.	de	0.	300				. "	
7670 L.	do.	do.	do.	d	0.	66	"(100	lir	ıks)"	
7670 B M.	Champion	Band (Chain, lil	xe No. 76	370, bi	ıt 25]	Meter	g		. "	
7670 C M.	do.	do.	6	76	70, bu	ıt 50	46		•	. "	
7671 B. C	hampion H	and C	hain, lik	e No. 76	370. bi	ıt pla	ted				
	-			o resist	•	•				. each	1 \$
7671 C.	do.	do.	do.	dọ.		200	" ·	. •		. "	
7671 D.	do.	do.	do.	do.		800	",			. "	
7671 L.	do.	do.	do.	do.		66	" (10	0 li	nk	s) "	
7671 B M.	Champion	Band	Chain,	like No.	7671	but	25 M	ete	rs	**	
7671 C M.	do.	d	0.	" "	7671	"	50	"		"	

Above band chains with one extra subdivided foot BEFORE zero, furnished to order without extra charge.



CHAMPION BAND CHAINS.



Champion Band Chains No. 7672 are like No. 7670 but with etched graduations at every foot or link, end feet to 14ths and 18ths. The graduations are etched in a new manner, which insures their durability in rough work. They have the KECO Finish.

(5|3) (5|4) (5|5)

Graduations of No. 7672.

7672 B.	Champion	Band Chain,	in. wide,	etched,	100	feet		. 6	ach	\$
7672 C.	do.	do.	do.	do.	200	"	•	•	"	
7672 D.	do.	do.	do.	do.		66			"	
7672 L.	do.	do.	do.	do.	66	"(10	0 li	ink	(8)	

(652) (675) (675) (675)

Champion Band Chains, No. 7674, are plated with white metal (to resist rust) and are graduated and numbered at every foot on Babbitt Metal. They are well adapted for use in mines, as no water or moisture can enter between the Babbitt metal and the band to corrode the tape. On rough ground like stone or gravel, the graduations are less liable to injury than rivets or plates.

7674B. Champion Band Chain, 1 in. wide graduated on Babbitt metal,

					100 1	reer		· caci
7674 C.	do.	do.	do.	do.	200	"		. "
7674 D.	do.	do.	do.	do.	300	"		. "
7674 BM.	Champion	Band	Chain, like	No. 7674B,	but	25	Mete	rs, "
7674 C M.	do. Î	do.	dó.	do.	"	50	"	٠,,

LINES FOR BAND CHAINS.

(Without Reels.)

Lines 4 in. wide, for Champion or Ironclad Band Chains, graduated by rivets, etched, or on Babbit metal.

66	3 100	200	300 feet	25	50 meters
each &			690	h sk	

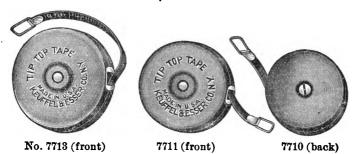
in ordering lines only, please state catalogue number of Band Chain for which line is required.



TIP TOP POCKET TAPES.

KECO Finish.

Nickelplated Cases,



STEEL POCKET TAPES. SPRING WINDING.

TiP TOP Steel Pocket Tapes, ½ in. wide, nickelplated case, spring winding, with stop at center.

Length in Inches, Inches to 16ths (one side) . . . No. 7710 T 7711 T 7712 T 7713 T each \$ No. 7713 TF. Feet to Inches in 16ths (one side) . . Length 8 feet No. 7714TF. " 12 " Length in feet. Feet to 100ths . . . No. 7710 D 7711 D 7712 D 7713 D (one side). each \$ Length in Meters, 1% 2% Inches to 16ths, other side No. 7710TM 7711 TM 7712TM 7713TM millimeters, each \$ Length In Meters. Feet to Inches to 16ths, other No. 7714 TFM side to millimeters. each \$ Tip Top Steel Pocket Tapes with scale. Length 60 inches. No. 7711-4. Inches to 16ths, other side Scale 1 in. to the foot. each \$

LINEN POCKET TAPES.

other side Scale & in. to the foot,

No. 7711-8.

"

TIP TOP Linen Pocket Tapes, & in. wide, nickelplated case, spring winding, with stop at center.

Length in inches, 36 60 72 96 Inches to 16^{ths} (one side) . . . No. 7720 T 7721 T 7722 T 7723 T each \$

No. 7723 TF. Feet to inches in 16ths (one side). Length 8 feet. each \$



K&E STEEL TAPES.

KECO Finish.

For reading diameter opposite circumference (# Tapes.)

N7729. K & E Steel Pocket Tape, 1/4 in. wide, Tip Top, nickelplated case, spring winding, with stop, 12 feet each

REUFFELA ESSER CO NEW YORK	հումահումանուն	արություրությու	ուրդորդ արորորդ եր արորութ	հե ւհուհուհու						
Graduations of the two sides of No. N7729										
<u>հանդերակարիութ</u> ուրակարիութությունություն	TIPO	1	T	2						

This tape is graduated on one side in feet, inches and sixteenths of inches; on the other side spaces equal to 3.1416 inches are marked off and numbered 0, 1, 2, etc., the one before zero being subdivided into 64 equal parts. If the tape is passed around a circular object, say a column, the "circumference" side will show the correct number of inches and fraction of inch (to 64ths in.) of the diameter. (see cut). There are many cases in which such a tape is useful and certainly handier than a pair of large calipers.

For other Circumference Tapes, see pages 424 and 429.

K & E MECHANIC'S STEEL TAPES.




K & E Mechanic's Steel Tapes, KECO finish, § in. wide, nickelplated metal case, large center with long folding handle, graduations begin on the line.

Length in feet. Feet in inches, (to 16ths inches). . No. 77604 77613 7762

The K & E Mechanic's Steel Tapes are of practical construction. As they are very accurate, as compared with a woven tape, finely subdivided and of moderate cost, they will often be preferred to the less reliable woven tapes or folding rules. They will stand rough handling and will not be injured by knocking about in a tool chest.

SOUNDING ATTACHMENT FOR TAPES.

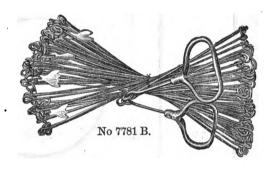


This attachment for measuring the depth of oil in tanks, etc., consists of a heavy conical weight with 3 short feet, attached by a ring to a short piece of tape line which ends in a stout snap hook. It can be used with any tape with graduations beginning at end of ring; it is only necessary to add 1 foot to the reading of the tape to obtain correct measurement, as the attachment is exactly one foot long.

If the Sounding Attachment and the tape are ordered together, we can furnish the tape to read actual measurement, if so desired.



MEASURING CHAINS.



STEEL, U. S. STANDARD.

7780 A.	Steel,	W.	G.	12,	Brass	Handles,	oval	rings	, 50	feet	• ·		. 6	ach	\$
7780B.	do.	"	"	12,	"	"	"	"	100	"				"	
7780C.	do.	"	"	12,	"	46	"	"	83	"	(50	Lin	ks)	"	
7780 D.	do.	"	"	12,	66	44	"	"	66	· ii (100	Li	iks)	،، (
7781 A.	do.	"	"	12,	66	" braz	zed li:	nks ar	nd r	ings,	50	fee	t		
7781 B.	do.	"	"	12,	44	"				16	100	"		"	
7781 C.	do.	"	"	12,	"					. (33 "	(50	Li	ıks)	
7781 D.	do.	"	"	12,	"	"				ı. (36 4	(10	0 Li	nks)	

Chain No. 7781 B has a spring hook (snap) at 50 feet, so that it can be separated there and the handle attached for using it as a 50-foot chain.

STEEL, METER AND VARA.

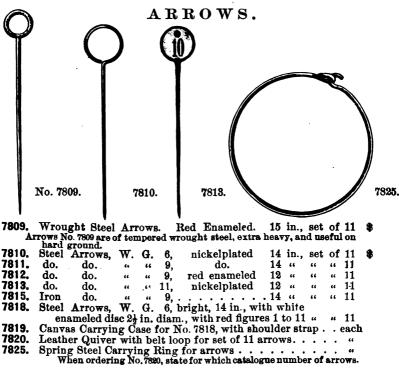
7782 A.	Steel,	w.	G.	12,	Brass	Hand	lles,	ov:	al ring	gs, 1	0 met	ers		. (each	\$
7782 C.	do.	"	"	12,	"	"		"	"	2	:0 "				"	
7783 A.	do.	"	"	12,	"	"	bra	zed	links	and	rings,	10	me	ter	'8 · ·	``**,
7783 C.	do.	"	"	12,	66	"	"		"	"	44	20	4	6)	ee '	
7783 D.	do.	"	"	12,	**	. "	61		"	"	"	25	٠.,٠	ı.,	66	٠.
7785 A.	do.	"	"	12,	66	"	bra	zed	links	and	rings,	10	Va	rae		
7785 B.	do.	"	"	12,	"	"	•	•	66	"	"	20	•	4	"	

The Vara Chains are in Mexican Varas (888 mm.). Chains in Varas of other Standards furnished to order.


IRON, U. S. STANDARD.

7786 A.	iron,	W	. G	.8,	Brass	Ha	ndl	es,	2	round	rings	, 50	feet			each	\$
7786 B.	do.	"	"	8,	66		"		2	"	"	100	"			46	
7786 C.	do.	"	"	8,			46 -		2	44	- 66	33	" (50 I	in	ks) "	
7786 D.	do.	"	16	8,	44		"		2	"	"	66	" (100]	Lir	ıks)"	





TALLYING MACHINES.



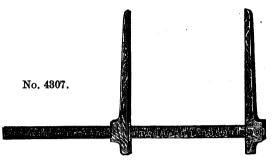
7846. Tallying Machine, for keeping count by pressing on a knob, nickelplated watch case, porcelain dial, 3 numbered dials, registers to 1000, with lever for setting hands to zero. each
7847. Tallying Machine, like No. 7846, but with 4 numbered dials, registers to 10,000. each
7854. Tallying Machine, for keeping count by pressing on a knob, nickelplated, registers to 999, arranged to set back to zero.each

7854X. Tallying Machine, like No. 7854 but registering to 9999, . . each \$



INSTRUMENTS FOR FOREST WORK.

TREE CALIPERS.



4305. Tree Caliper, fine quality, hardwood, 18 inch, 1 clamp nut, each \$ 4307. " " " 34 " 2 " " " 4309. " " " " 50 " 2 " " "


These calipers are of light-colored hardwood, best workmanship, finely finished, beam graduated to 10ths inches and plainly numbered. The arms are detachable for convenience in transportation. The stationary arm is held by brass clamp nuts with lock nut. The eye of the sliding arm is brass-lined all around.



Tree Tape No. 7262 P. reading circumference and diameter, with jointed anchor peg for attaching to tree, see page 424.

For other Tree Tapes, see pages 429 and 454.

SWEDISH INCREMENT BORERS.



4330.	Increment	Borer,	length	of	bore	2	in.						•		each	\$
4331.		do.	"	"	66	4	"	•	•	•	•	•	•	•	"	
4332.	do.	do.	46												"	
4333.	do.	do.	44	"	"											
4334.	do.	do.	"	"			"		٠	•	•	•	•	•	66	
4335.	do.	do.	44	"	"	$11\frac{1}{4}$	"	•		•		•	٠	•	46	

These Swedish Increment Borers are the latest and most approved type and are of the finest quality. The steel borer proper and the steel plug extractor can be stored in the tubular nickelplated metal handle. They work rapidly and surely in both soft and hard woods and make perfect cylinders.



STEM ANALYSIS RULES.

ત્તાને <u>⊙</u> _	<u>dadantindantardantariantariantarilantarilantarilantarilantarilantarilantarilantarilantari</u>
	10 Reports & Estat CY Retar Your 64
سلستك م	No. 4848.
4347.	Stem Analysis Rules, 12 in., brass, nickelplated, engine divided, one edge to 10ths inches; the other to 20ths inches
4348.	Stem Analysis Rules, 12 in., like No. 4347 but with centering pin on the 10ths inches edge


TIMER SCRIBE.



No. 4352.

4352. Timber Scribe, wooden handle, 61 in. each

TALLY SHEET HOLDERS.



4360. Tally Sheet Holder, for tally sheets 7×10 in each **\$ 4362.** do. do. " " 10×12 " "

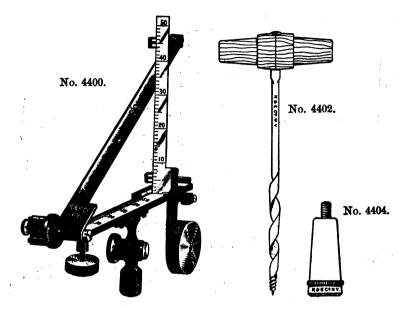
The frames are of hardwood and provided with strap handle. The hinged side is of brass and is held by a hook.



No. 7854, Tallying Machine. nickelplated, for keeping count by pressing on a knob, registers to 999, sets back to zero . . . each \$ (Repeated from page 456.)



HYPSOMETERS.




- 4400. Hypsometer (after Klaussner), brass, graduated surfaces silvered, in wooden box $8 \times 2\frac{3}{4} \times 2\frac{3}{6}$ inches each \$
- 4402. Gimlet Support, for attaching hypsometer to a tree or post, hard wood cross piece (handle)
- 4404. Brass Socket threaded to fit the jointed ferrule and fitting the handle of the gimlet support, or a staffhead . . . "

This Hypsometer offers an advantage over most others in that the total height of the tree or other object can be read direct from one scale without the necessity of adding the readings above and below the observer's level. The weighted altitude scale is much steadier in the wind than a plumbbob.

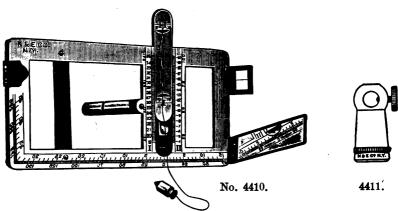
The instrument consists of a base rule 6 in. long, a hinged sighting rule and an altitude scale held vertical by a weight. The base rule is graduated up to 60 equal parts, each part divided into halves, forming the distance scale. It carries a slide with index line, to which the weighted altitude scale is attached. The altitude scale is graduated to 50 equal parts, each part divided into halves. The graduations may be read as yards, meters, feet or n any other unit, depending on the unit adopted in measuring the base line (from observer to object). The sighting rule is hinged to the near end of the base rule, and like the base rule, has a hair-line sight at its further end. At the joint of these two rules is a revolvable peep sight, which can be directed to either of the two hairlines by turning a milled disk. The instrument has a jointed ferrule with clamp screw which is threaded to fit the regular photographer's tripod screw.

The slide of the altitude scale is set on the distance scale to correspond to the measured base line. After sighting the base of the object along the base rule, the sighting rule is raised by means of a high pitch thumbscrew, until its hairline cuts the top of the object, when the total height is read from the altitude scale.

It is particularly adapted to cases where necessity of haste or roughness of country make the use of a tripod impracticable.




HYPSOMETERS.



4410S. Sole Leather Pouch for No. 4410, extra "

This Hypsometer is provided with two scales: the scale of heights on the lower edge of the instrument, and the scale of distances on the two edges of the groove in which the slide moves. The slide carries the plumbbob thread and has two reading lines marked I and II, corresponding to the two scales of distances also marked I and II. It is held in place by a spring. The plumbbob is stored in a small tube at the back of the frame. The peep hole and hairline sights and mirror (5% x % in.) are hinged to fold down.

For Jacob staff and Tripods see page 352.



N4412. Hypsometer (after Faustmann), like No. 4410, but of polished hardwood, graduations on wood protective coating, hinged mirror mounted in aluminum, folding sights. In cloth covered pouch $3\frac{1}{2} \times 7\frac{1}{2} \times \frac{5}{8}$ in. with cover flap. With Directions, ea



HYPSOMETER AND GRADEMETER.



5724. Hypsometer and Grademeter as manufactured by us for the U.S. Forest Service; bronzed brass case 8 x in., sensitive gravity (pendulum) clinometer; graduated to per cent of angle, from 0 to 50% for depression and from 0 to 200% for elevation. The spring stop is released by pressing knob; sliding lock for spring stop. Leather strap handle; with directions each

The line of sight passes through the diameter of the box, from a peep sight in one side to a small glazed window in the opposite side. A segment of the cover, closed by transparent celluloid, admits light to the graduations, which are seen simultaneously with the sighted object.

This instrument was designed and patented by Mr. F. G. Plummer of the U. S.

CLINOMETERS FOR MEASURING HEIGHTS.



No. 4442.



Clinometer, mahogany frame with hinged cover, $4\frac{1}{2}\times4\frac{1}{2}\times1$ in., silvered metal dial with cover glass. Graduated to per cent of angle to 100% each way (by 2%), numbered at each 10%, with a second row of reversed numbers for reading in the mirror in the lid while sighting. The upper edge has a peep sight and sighting pin, the lower serves as fiducial edge. each

dial with cover glass. Graduated to per cent of angle to 100% each way (by 2%), numbered at each 10%. Either the top or bottom of the frame may be used as

In Nos. 4440 and 4442 the pendulum is held by a spring, (except when released by pressing a button on the right side of the frame,) so that its observed position can be fixed and read on the scale after sighting.




TIMBER CRUISER COMPASS.



5320. Timber Cruiser Compass, with folding sights, graduated on raised ring to degrees, RADIAL LINES AT HALF-QUADRANTS, variation plate, two spirit levels, Ball joint and Socket (No. 5848-2 p. 351) for Jacob staff mounting, needle about 3½ in., in polished mahogany Case, each \$ Sewed leather Sling Case in place of mahogany case . . extra "

(This item is repeated from page 349.)



5340. Forester's Compass, as made by us for the U. S. Forest Service, aluminum, folding brass sights. Raised compass ring graduated to degrees, variation plate reading by vernier to 5 minutes. Improved needle about 25 inches, with stop, jeweled centre. Beveled ring on compass box, graduated to degrees, numbered in quadrants, sighting mark at each quadrant, with knurled edge for revolving in azimuth. Pendulum clinometer graduated to degrees for 90 degrees in each direction. Base 4x4 in., beveled edges; two edges graduated as a protractor, one edge graduated to 8ths inches representing chains on scale of 1 inch to one mile, the other edge graduated to 10ths inches. Two spirit levels on the base. A township diagram on under side of base. Instrument complete with ball joint and socket for Jacob Staff mounting; in sewed leather Case with shoulder strap.....each \$

The Forester's Compass is light and portable. The variation of the needle is set off by revolving the raised compass ring by means of a slotted screw projecting through the side of the compass box, which serves also as set-screw. The beveled ring can be used for turning right angles or for sighting vertical angles by placing the edge of the base on a level surface.

on a level surface.

This style of Compass is also known as Geologist's Compass and also is used largely in topographical work. It is listed as such on page 351.



BOOKS ON THE SLIDE RULE.

PUBLISHED BY KEUFFEL & ESSER CO.

BK 25.	The Use of the Slide Rule, a Practical Manual of Slide Rule Instruction; by Prof. Allan R. Cullimore, formerly Dean of Toledo University; 8 vo. 36 pages. Bound in Cloth each §
4087 B.	The Mannheim and Polyphase Slide Rules (Mannheim Type); complete manual; by WM. Cox. Bound in Paper each §
4087 E.	The Mannheim (Polyphase) and the Duplex (Polyphase Duplex) Slide Rules; complete manual, bound together.
4087 D.	Manual 4087 E, but in stiff linen cover each
4087 F.	The Mannheim and Polyphase Slide Rules; a self teaching manual with numerous illustrations and examples for practice; suitable for use in classes studying Algebra, Trigonometry, and practical mathematics, containing adequate formulae and technical matter for engineers; by Wm. E. Breckenridge, A. M., Columbia University, 8 vo., 80 pages
	BOOKS ON PLANIMETERS, ETC.
	r Planimeter and its use in Engineering Calculations with Tables, Diagrams and Factors for the immediate adjustment of the instrument for the solution of a large number of Problems, 12mo, 126+viii pages, cloth. By J. Y. Wheatley, C.E
Polar Pi	animeter. This manual describes this labor-saving instrument and the methods of using it to advantage. A very complete table is added which will materially assist in setting the instrument for drawings made to any scale. By Wm. Cox
How to	set Slope Stakes. Old and New Methods. Shows the advantages of setting slope stakes by means of Ward's Engineer's Tape specially marked for the purpose. A valuable pocket companion for Railroad Engineers
The Log	arithmic Spiral Curve. This pamphlet explains the origin of logarithms, describes the method of constructing this curve and illustrates its use by means of several practical examples. By Wm. Cox
The Con	tects, Draughtsmen and Students, devoted to the practical explanation of instruments and methods in surveying, draughting, etc. Edited by Wm. Cox. Volumes I, II, III, 1891 to 1894, 8vo, bound in cloth, with index etc., per volume
Photogra	aphy applied to Surveying

3k.105-2

Bk. 115

Bk. 116

Bk. 117

Bk. 118

Bk. 119



INDEX.

A. PAGE	Page
Abney Hand Levels 864, 865	Band Chains Dreadnaught 450
Accessories for Current Meters 392	" " Excelsior 448
Accessories for Transits	" " Ironclad 449
and Levels 327, 328	" " Lines for 452 " Railroad 448
Adhesive Binding Strips 4 Adhesives, Higgin's 202	" " Railroad 448
Adhesives, Higgin's 202	Banknote Tracing Paper 18
Adjustable Protractor Triangle 116	Barographs 379, 380 Barometers, Aneroid 373—378
" Curve Rules 152	Barometers, Aneroid 373-378
· Air Meters, see Anemometers	Bars for Beam Compasses 157
Aladdin Reading Lens 329	Bath Trays 174
Alba Rubber	Bath Trays
Alba Tracing Paper 18 Alidades	" Bars for 157
Alidades	Bench Levels 371, 372
Allan Friction Head Slide Rule 245	Berkeley Tape 423
Alphabet Books	Binding Strips 4
Altimeters 354, 355, 364, 365	Binoculars
American Drawing Tables 188	Biram Anemometers 382—383
Amsler's Integrators 261, 262	Black Process Papers 23
" Pattern Planimeter . 253	Black Xylonite Splines 153
Anchor Drawing Instruments, 86 etc.	Blanks for Architects 40
Anemometers	Blue Process Cloth 23, 25
Aneroid Magnetic Compass 877	" " Frames 167 etc.
Angles, Mirrors and Prisms . 369, 870	" " Hangers 26
"Targets	" " Machines 172-173
Anvil Drawing Paper 10	" " Papers 21, 22
Architect's Blanks 40	" " Frames 167 etc. " " Hangers 26 " " Machines 172—173 " " Papers 21, 22 " " Trays for 174
u Contracta 40	Boards, Drawing 175, 176
" Dumpy Level	Boat Compasses
" Level Rods 401	Bond Paper
" Levels 814-818	Books of Alphabets 228
" Specifications 40	" Cross Section . 43, 48, 50
" Transits 320, 321	" Cross Section . 43, 48, 50 " Earthworks 48 " Field 44-51
Arkansas Oil Stones 198	" Field 44-51
Armor Tapes 431	" Level
Arrows 456	" Mining (transit) 44 " Profile 48
Art Gum 223	" Profile 43
Artificial Horizons 845	" Round writing 226
Artist's Drawing Tables 182—186	" Topographical 48
" Gum	" Transit 46
" Pencils 219—221	Border Pen
Atlas Time Record 41	Both's Section Liner 108
Attachments, leveling 854, 364 solar 312, 313 transits and levels	Bottle Holders (ink) 206
" Solar 312, 313	Bourgeois' Water Colors 199
" transits and levels	Bow Dividers 6063, 88, 94
825, 827—329	Bow Pencils 60 – 63, 88, 94 Bow Pens 60—68, 88, 94
Automatic Print Hangers 26 Automobile Aneroid 878	Box Compass
Automobile Alleroid 375	Boxes for Colors 201
	" " Colored Inks 201
В.	" Instruments 99, 100
₽,	Boxwood Joint Rules 142
Ball Joints and Sockets 351	" Protractor 110
Band Chains	" Protractor 119 " Scales 127 etc.
" " Champion 451, 452	Boyden's Hook Gauge 392
Onempion 101, 100	



PAGE	PAGE
Bristol Board 4	Color Saucers and Slabs 212, 213
" Potent Office	Colonna Tracina Denor
" " Patent Office 4	Colonna Tracing Paper 11
" " Patent Office 4 " " Protractors 118	Colored Pencils
Bronze Tape	Colonna Tracing Paper 17 Colored Pencils
Brown Drint Drogge 94	" Cloth 93 95
Drown I fint I rocess	7 1 111 7 1 200 205
Brunton Slope Chart 249	" Indelible Inks . 203—205
Brunton Type Pocket Transit . 353	
Drughes 900 910	Composing Goolea 195
Brushes	Comparing Scales 125 Comparison, Official (tapes) 419, 420 Compass. Boat 859
Builder's Levels 314—318	Comparison, Official (tapes) 419, 420
" Transits 320, 321	Compass. Boat
"Transits 320, 321 Specifications 40	Compass, Boat
" precincations	" DUA
	" Clinometer 350, 351,
	" Clinometer 350, 351, 355, 359, 360
	" Forester's 851, 462
C.	" FOICSUCIS
. ♥•	" Geologist's 351
	" Geologist's 351 " Hutchinson's 356
Cabinet Saucers	4 Magnetic 848 851 858
Cabinet Daucets	36:114
Calculating instruments. 229-248	" Military 857, 360
Calculators, Pocket 233, 284	" Military 857, 360 " Miner's 347 " Mining 346 " Pocket Magnetic 360—362
Coliners Tree	" Mining 346
Campors, 1100	Dealer Manual's 900 000
Canvas Covers (for rods) 400	" Pocket, Magnetic 360—362
Cardboard 4	" Prismatic 855—357 " Sight . 348—351, 853—360
" Railroad Curves 156	" Sight . 348—351, 853—360
	Cumonina 940 950
Carrying Case for Drawing Tools 99	" Surveying 348—350
Cases for Instruments 99, 100 " for Slide Rules 238	
" for Slide Rules 238	Compass, Timber Cruiser's 462
" IOI DINGO INGIOS I I I I I NOC	" Tripods 352
Consula Costion Tinon 109	" Trough
Casey's Section Liner 108	" Trough 335
Cavalry Sketching Case 341	~ 5
Celluloid Drawing Tools, see Xylonite	Compasses, Beam, 65, 66 " Drawing 58—56, 87, 93 " Hairspring 53, 54, 56
Controlingeds 161	" Drawing 53—56, 87, 93
Centrolineads	" Hairanging 52 54 56
Certificate Books 41, 42	" Hanspring
Chains, Measuring 455	" with Dotting Pen 64
Chains, Measuring 455 Champion Band Chains 451, 452	
Clampion Dand Chains	Compensating Planimeters . 256, 257
Charpentier Calculator 254	Company tory Handles (tones) 433
Chartometers 137	Compensatory Handles (tapes) 433 Constructor's Sketching Paper . 34
Champion Band Chains	Constructor's Sketching Paper. 54
Ohesta of December 100 105	Contact Levels 363-365, 872
Chests of Drawers 195—195	Continuous Profile Books 48 Conversion Tables 51
China Ware 212, 213	Conversion Tables 51
Chinese Ink 207	COULACISION LADICS OI
Circular Slide Rules 283 284	i de la companya de la companya de la companya de la companya de la companya de la companya de la companya de
Circular bride rules 200, 201	Commentation Character of December
	Convertible Chests of Drawers,
City Engineer's Tapes 441 Clamping Handles for Tapes 433	194, 195
Clamping Handles for Tanes 433	" Levels 317, 318
Cleaning Rubber 900 000	Co-ordinate Paper 36 Copenhagen Curves 150 Copying Pencils 220 Coradi's Integraph 263 Cord for Plumbbobs 407
Cleaning Rubber 222, 223	Co-ordinate raper
Click Pens 69	Copenhagen Curves 150
	Copying Pencils
Clinometer Compasses 350, 351, 355,	Coredia Integraph 263
859, 360	Constant Disserbished
CT: 4 OFF 044 OFF 071	Cord for Plumbbobs 407
Clinometers, 355, 364, 365-371	
" Military 365	Cornell Tanes 424
" Military 365 Clips, Spring 26	Cornell Tapes
Olipo, Opting	Counting machines 450
Cloth-backed Drawing Papers 12—14	Overs for rods 405
" Blueprint	Crane's Sewer Slide Rule 243
" Cross Section 27, 28	Cravons
Madama blast	Crayons
" maduro, biackprint 24	Orescent Certificate Book 41
"Rubber 4	
"Tracing	Cross Section Blocks and Books
Coddington Longon 410	40.49
Condington Lenses 416	42, 43
College Drawing Tables 181	.
Color Boxes 201	Cloth 30, 31 " Papers 30—36
****** = : ***	



PAGE	Pagi
Cross Section Rod 401	Drawing Paper Mounted 12-14
" Tracing Papers 30—32	" Papers in Rolls 9—11 " Papers in Sheets 1—8
Crow Quill Pensand Holders 214—216	" Papers in Sheets 1—3
Crozet Protractor	" Pens. see Kuling Pens
Crystalline Ink	" Pins 196, 197
Current Meters 885—392	" Tables 179, 181—192
Curves, Copenhagen 150 "Irregular (French) 148 "Logarithmic	" " American 188
" Integular (French) . 145	" " Artist's . 182—186
" Mech. Engineer's 149	" College 181
" Pens	" " Favorite . 182—187
" Pens	
" Railroad 154—156	
" Rules, Adjustable . 152	" " Office 187 " " Simplex 179
" Ship 150	" Tacks 196, 197
" Ship	
Cutters, Paper 198	Dreadnaught Band Chains 450
Cylindrical Blueprint Frames . 172	Drop Spring Bows 60 Dumpy Levels 278, 279, 314, 319
A W A A A	Dumpy Levels 278, 279, 314, 319
	Duplex Drawing Papers 3, 9, 12
· ••	Duplicating Field Books 50
D .	Duplex Drawing Papers
	Dwarf Tapes
Dartmouth Tapes	ł
Dartmouth Tapes	
Detail Papers 5.6.7 9 10	,
" Cross Section Paper 32 " Pens	E.
" Pens 72	1
" Pens	T31 1 1 1 1 1 1 1 1 1 1 1 1 1 1 1 1 1 1
No. of the second secon	Ebonized Parallel Rules 144
Dividers 53, 55, 87, 88, 92-9, 93	Ecco Tracing Paper
" Hairanring 52 97 09	Flootrical Phoneint Appers 6
" Proportional 57—59, 101	Electrical Blueprint Apparatus 172
"Three-legged 57 Divisions on Transits 265—269	Electrical Current Meters . 386-392
Davis Tracing Pages 10	Ellinges 147
Doric Tracing Paper	Ellipses
Instruments	Embankment Tanes 424
Double Mounted Papers 14	" Triangles 145
Double Pointed Pens	Emerald Rubber 223
Drafting Room Furniture . 166—195	Empty Cases for Instruments 99, 100
Drafting Room Tables,	
see Drawing Tables	Engineer's Field Books 44-51
Draftsman's Limb Protractors 115	" Sketching Board 341
Draftsman's Alphabets 228	Engraver's T Squares 165
Draftsman's Stools	Erasers, Rubber 222, 223 " Steel
Drawing Boards 175, 176	" Steel
Drawing board Muchage 202	Erasing Fluid, Helios, Maduro . 26
" " Parallel Attach-	Erasing Shields
ment for 177	L. I. Faper
" " Trestles 178 " " Unchangeable 14	Excelsior Band Chains 448
Drawing Inks Onc 202	" Tapes 484
Drawing Inks 202—205 Drawing Instruments 52—100	" Tapes 434 " Tracing Cloth 15
" " Coses for On 100	Expedition Current Meter 388
" Cases, for 99, 100 " in Cases; see Cases	" Plane Table 840
of Instruments	" Plane Table 340 " Transit 302, 303
Minusa 92a etc	Extension Measures 138
" Paragon	" Tripods 834, 852
" Parts for 98	Extra heavy Rand Chains
	Extra-heavy Band Chains 448



PAGE	Page
F.	Heliographic Papers 20—24 Helios Erasing Fluid 26 "Papers 21, 25 Higgins' Ink and Adhesives 202
 • •	Helios Erasing Fluid 26
Farm Levels 366, 367	" Papers 21, 25
Faustmann Hypsometer 460	Higgins' Ink and Adhesives 202
Favorite Drawing Tables 182—187 " Farm Levels	Holders for Ink bottles 206
" Slide Rules 998	Holder for Pencil Stumps 219
Federal Aid Sheets 38 89	Holders for Tally Sheets
Federal Aid Sheets	Hook Gauge, Boyden's 892
Field Books 44-51	Horizons, Artificial 845
	Horn Centers 197 Horses for Drawing Boards 178
File, Pencil	Horses for Drawing Boards 178
File, Pencil	Horses for Drawing Boards 178 Horse Power Computer 244 Howard's Rain Gauge 884 Hudson Drawing Tables . 189—191 Hutchinson's Compass
Flag Poles 403	Howard's Rain Gauge 884
Tlat Scales	Hudson Drawing Tables . 189—191
Wire Tapes 441—444 Flevible Leveling Rods 402	Hugnograph 990
" Steel Straightedges 403	Hyman's Rangefinder 860
Floating Current Meters . 388—391	Hyperbolas
Focus Reducing Lenses 327	Hypsometers 868, 459—461
Folding Trestles 180	_
Folding Trestles 180 "Rules 139—142	Ι.
Forester's Appev Level 365	Illinois Tanes
" Clinometers 461	Imperial Tracing Cloth 15
" Clinometers	Improved Drawing Pens 71
Frames for Diversinting 167 179	Increment Borer 457
Frames for Blueprinting . 167—178 Frameless Indicators for K & E	Indelible Drawing Inks . 202—205
Slide Rules 248	India Inks, Cakes 207
French Curves 148	" "Liquid 202—205
Slide Rules 248 French Curves	Illinois Tapes
Furniture for Drafting Room, 166, etc.	" Scales 254 " for Slide Rules . 247, 248
7. * * * * * * * * * * * * * * * * * * *	Ink-hottle Holders 206
G.	Ink-bottle Holders
Cause Powdenia Hook 900	" Drawing (liquid) 202-205
Gauge, Boyden's, Hook 892	" Erasers, Rubber 222
" Rain	" " Steel
Geologist's Compass 851	" Higgins'
Glaisher's Rain Gauge 384	" Holders for Pens 216
Glaisher's Rain Gauge	" India,
" Reading 415 " Water-color 213	" Square and Slahe 919 919
" Water-color	Inkoff 206
Gold Ink 201	Inkoff
Grademeter, Hypsometer	Integraph, Mechanical 263
Graduates (rain gauge)	Ionic Tracing Paper 18
Graduations of Transits 265-269	Integrators,
Gummed Binding Strips 4	Ironclad Band Chains 449
•	Iron Measuring Chains 455
H.	Irregular Curves
TT 13 4 60	Irregular Curves
Handles for Tapes 433	Ivory " " 142
Transita 252 254	T
Handles for Tapes	J.
"Tapes	Jacob Staff
Hairspring Comp's, see Compasses	Japanned Tin Color Boxes . 201
" Dividers, see Dividers	Jensen's Logarith. Paper 85
Hangers for Prints 26	Johnson Plane Table Leveling-head
Harvard Tapes 436	341



Page	PAGE			
K & E Alphabet Books	Lines for Bandchains			
L.	M.			
Lamp, Aladdin	Machinist's Levels			

Digitized by GOOGLE



Page	PAGE
Metric Chains 455	Р.
" Poles 403	·
" Papers	Paper, Alba, Tracing 18
" Rods 397, 399, 403	" Albacus 17
" Scales, see Scales	" Anvil 10. 12
Micrometer Targets (for rods) . 895	" Banknote 18
Midget Tapes	W Rigolz Proposes 98
Midget Tapes	" Blueprint
Military Compasses 357, 860	" Bond, K & E 3
Military Protractor	" Brownprint 24
Military Protractor 119 Mine Tape Reels 447	" Cloth backed 12—14
Miner's Compass 347	" Colonna 17
Mining Aperoid 278	" Columbia 22, 25
Mining Aneroid	" Constructor's Sketch. 34
" Compass 346 " Lamp and Plummet 347	" Co-ordinate 36, 37
" Roda 899	Cross Section 27—34
2000	Detail 5 6 7 0 10
" Transit Books 44	" Detail 5, 6, 7, 9, 10
" Transits 295, 299	" Doric
Minusa Drawing Instruments, 92a etc	" Duplex 3, 9, 12
Moist Water Colors 199, 200	" Ecco 18
Monarch Certificate Book 42	" Economy 6
Morocco Finish 274	" E. T 22, 25
Morocco Finish 274 Mountain Transits 295—301	" E. T 22, 25 " Helios 21, 25
Mounted Drawing Papers 12—14	" in Sheets 1—4, 14
Mounting Board 4 Mucilage 202	" Ionic
Mucilage 202	" Isometric 36
Muslin-backed Papers 12-14	" Ledger 8
	" Logarithmic 35
3.7	" Libra 18
\mathbf{N}_{ullet}	" Lotus
Name - 04-1 Manage 441 444	" Maduro 24
Narrow Steel Tapes 441—444	" Manilla 5
Negative Brown Print Paper 24	" Manilla
Nests of Cabinet Saucers 212	" Mounted 12—14
New York Tapes 428	" Normal 2
Nickelplating Tapes 438 Nordell Sewer Slide Rule 243	" Normal
Nordell Sewer Slide Rule 243	" Parchment (tracing) . 17
No-Kinkie-Black 205	Turchment (trucing)
No-Rinkle-Tracing Cloth Colors 205	" Parchmine (blueprint), 21,25
Normal Drawing Paper 2 Numbering of Tapes 418, 419	" Polar Co-ordinate 37
Numbering of Tapes 418, 419	" Profile 27—29
" Transit Graduations 269	" Progress
	" Selecta 2, 11, 13
0.	" Simplex
0.	" Cross Section 32
Odometer	" Tide gauge \dots 393
Office Favorite Drawing Tables. 187	" Topographical 33
Office Paste 202	" Tide gauge 393 " Topographical 33 " Township 34 " Tracing 6, 17, 18
Office Paste 202 Official Tape Comparison 419	" Tracing 6, 17, 18
Ohio Tanes	· 1 4DE8 101
Ohio Tapes 421 Oil for Surveying instruments . 328	" Umbra 28 " Universal 2, 10, 12 " Vegetable, Tracing 16
Oil Stones 198	" Universal 2, 10, 12
Oil Stones	" Vegetable, Tracing 16
Oagaii	" Whatman's 1, 14
P.	Parabolas
D 1 4 D 1 4 D	Paragon Drawing Paper 3, 10, 11, 13, 14
Pads for Print Frames 169	Paragon Instruments 52-85
Paine's Pattern Tapes 421, 423,	Paragon Pencils 219
426—428	Paragon Pens, Patent 69
Pantographs 102—107	Paragon Pencils
Pantographs	Paragon Scales 120 etc.



Page	Page
Parallel Attachment for Drawing	Pocket Magnifiers 415, 416 "Reading Lenses 829 "Rules 139—143 "Scales 123, 124, 128, 129
Boards and Tohles 177	" Reading Lenses 329
Parallel Rules 144	" Rules 139—142
Parallel Rules	" Scales 123, 124, 128, 129
Parchaine Blueprint " . 21, 25	" Tapes 405
Parts for Dr'w'g Instruments . 98	" Thermometers 878
Pagemeter 2014	" Transit
Passometer	Polar Co-ord. Paper, 87 " Planimeters 251—255
Patent Ruling Pens 69	" Planimeters 251—255
Patent Ruling Pens 69 Patent Scale Guards 135	Poles, Ranging 403 Polyphase Slide Rules 287 Polyphase Duplex Slide Rule 289
Payzant Lettering Pens 217, 218	Polyphase Slide Rules 287
Pedometers 394	Popular Tanes 440
Pencils 219, 220	Popular Tapes
" Artist's 220	Power Computing Slide Rule . 244
" Colored	Precision Levels 284—287
" Copying 220	Precision Pantographs 103—105
" Detail K & E 219	Planimeters 258—260
" Eldorado 220	" Theodolite 810
" Paragon 219 " Koh-i-noor	Preserving Tubes for Paper 20
" Kon-1-noor	Pricker
Pencil File	Print Frames 167 168
" Pointers	Print Frames 167, 168 " Hangers 26
Sharpeners	Prismatic Compasses 355—357
Denoil Stump Holden 010	Prisms, Angle
Pencil Stump Holder 219 Penholders 216, 227	Prism Binoculars 411, 412
Dong Waife Chains	Profile Books 48
Pens, Knife Spring 67	" Cloth 27, 28
" Lettering 214, 215 " Lithographic 215 " Payzant (lettering) . 217, 218	" Papers
" Payzant (lettering) . 217. 218	" Plan Papers 29
" Road	Progress Cross Section Paper . 87
" Road	Proportional Dividers . 57-59, 101
" Ruling, see Ruling Pens	Protractors
" Steel 214, 215	" Boxwood 119
Pentagonal Prism 370	Brass
Penta-Prism Range Finder 368 Perspective Lineads 161	" Celluloid, see Xylonite
Perspective Lineads 161	" Crozet 110
Photo Printing 19—24	" Limb 115
Photo theodolite	" Military 119 " Paper, etc 118
Pilot Drawing Instruments 93 etc.	" Paper, etc 118
- · · · · · · · · · · · · · · · · · · ·	" R. R. Curve 118 " Scale (Tangent) 115
Plane Tables	" Scale (Tangent) 115
" " Compass 335 " " Leveling head 341 Planimeters	" Square
Planimeters	" Steel 115 Protractors Tangent 115
Planimeter Manual (Directions) 465	w. Tangent Screw 110,
Pliable Rubber	111. 118
Plumb bobs 406 Plumb bob Cord 407	111, 118 " Three Arm110
Plumb bob Cord 407	" Transparent 117
Plummer's Grademeter Hypsometer	Triangle 116
Plummet Lamps 461	" T Squares 164
Plummet Lamps	' Triangle 116 '' T Squares 164 '' Xylonite 116, 117
" Barographs	Purdue Tapes 423
" Barographs 379 " Calculators 233, 234	
" Compasses Magnetic 360—862	Q.
" Leveling Rods 403 " Levels 363—365	70 *
" Levels 363—365	Quick-Printing Blueprint Paper 21-28



Page	PAGE
R.	S.
Radial Planimeter 252	Sable Brushes 210
	Safety Paper Cutter 190
Railroad Bandchain 448 " Curves 154—156	Samson Tapes 439
" Curve Protractor 118	Sandnaper pads
" Level	Saucers, Color
" Pencil (Spring Bow) 70 " Pens 70, 71 " Protractors 118	Scale Rules 142
" Pens 70, 71	Scales
" Protractors 118	" Boxwood 127
Rain Gauges	" Comparing 125
Range Finder 368, 869	" Flat 122-131 " Guards 135
Ranging Poles 403	" Guards 135
Reading Glasses 415	" Improved Triangular . 132 " Indicator 254 " Metric, 125, 126, 130, 131, 132
" Lens, Electric 329 Reckoning Machines 229, 230	" Metric, 125, 126, 130, 131, 132
Reckoning Machines 229, 250	183 180
Reconnoissance Levels 363—365 Reels for Narrow Tapes 445	" to Order 120, 121 " Paper
Re-fills (lines) for Tapes 438	" Paper 136
Reflecting Horizons 845	" Paragon 120 etc.
Reflector and Sunshade 827	" POCKEL . 125, 124, 120, 128
Reflector and Sunshade 827 Registering Rain Gauges 384	" Rules
Rensselær Tapes	" in Sets 126, 131
Repairing " 420	" Sheaths for 133 " Triangular 132—135
Reversible Spirit Level 829	" Underwriter's 125
Revolving Print Frame Carriage 171	" White-edge Triangular . 133
Reynolds Bristol Board 4	" Xylonite, (transparent) . 125
Road Pens	Section Liners 108, 109
Dada Charac Castian 401	Sectional Chests of Drawers 194,
Rods, Crosss Section 401 " Leveling 895—403	195
" Leveling 405	Sectional Ranging Poles 403
" Flexible 408	Selecta Drawing Paper 2, 11, 13
" Mining	Self-registering Tide Gauge 898
" Pocket 403	Generalisting Title Gauge
" Targets for	Self-registering Rain Gauge 384
Rolling Parallel Rules 143 " Planimeters 259, 260	Set of Columbia Inks 205
" Planimeters 259, 260	" " Splines
Roofpitch Triangles 145	Sets of Instruments, 73—85, 90—92,
Rotameters	96, 97
Round Writing Books 226	Sets of Scales 126, 131, 254
" " Pens 227	Set Squares see Triangles
Roylance Electrical Slide Rule 244	Sewer Slide Rules 243 Sextants 342—344
Rubber, Alba	Sextants
Rubber Cloth	Sheaths for Scales 133
" Erasing 222, 225	
" Pliable	Shields, Erasing 222
" Sponge	Ship Curves
Rules, Ivorine	C. 14 C 940 951 959 955 960
" Parallel 143, 144	Sight Compasses 349, 351, 353, 355, 860
	Sigsbee's Parallel Rule 144
" Focket	Simplex Cross Section Paper . 32 " Detail Papers
" Shrinkage 138	" Detail Papers
" Slide	" Drawing Stand 179
" Spring Joint 139—142	" Section Liner 109 Sketching Board (Engineer's) . 341
" Steel 139	oketching board (Engineer s). 541
"Stem Analysis 458	Sketching Case (Cavalry) 841
Ruling Pens 67-69, 71, 72, 89, 95	Sketching Paper Transparent . 6



Page	Page
Slabs, Ink and Color 212, 213	Squares, Optical
Slate Ink Slabs 212	Square Protractors 119
Slide Rules	Spyglasses 418
" " Adjustment for 235	Stadia Circle 322, 328
" " Allan Friction Head 245	Stadia Circle
" " Books on 247	" Hand Transit 354
" Cases for 288	" Measuring 272, 322
" Charpentier 284 " Chemist's 246	" Rod, self-reading 404
" " Circular 233, 234	" Slide Rules 241, 242
" Crane's, Sewer 243	Staffs, Jacob's
" " Decimal Pointer 247	Stake Tacks 408
" " Favorite 238	Stamped Steel Tacks 197
" " Electrical 244	Standard Blanks for Architects, 40
" " Fuller	" City Tape 441
" K. & E., Circular . 284	" Cross Section Papers 80—32 " Profile Papers 27—29
" " Log. Log 240	
" " Magnifier 217	Stated Tension on tapes 417
" " Mannheim 236	Station Pointer
" " Manuals 247	Steel Measuring Chains 455
" Merchant's 241 " Nordell, Sewer 243	" Erasers
" Polyphase 237	" Pens 214, 215
" " Polyphase Duplex . 239	" Protractor 115
" " Power Computing . 244	Steel Spring Bows etc., see
" "Roylance Electrical 244	Bow Dividers
" " Sewer 243	" Straightedges 163
" " Stadia 241 " " Sperry's 233	" Tacks 196, 197
" Student's 238	" Tapes see Tapes, Steel " Triangles 162
" Surveyor's 242	" T Samered 164 165
" " Thacher 231	Stem Analysis Rules 458
" " Urea Index 246	Stick India Ink 207
" " Webb's Stadia 242	Stick India Ink 207 Stools, Draftsman's 184 Straightedges 157, 163
Slope Levels	Straightedges 157, 163
" Tapes 434	Student's Alphabets 228
" Triangles 145	Student's Slide Rule 238 Subdivisions of Tapes 419
Solar Attachment 312, 313	Sun shade & Reflector 327
Sounding Attachment for Tapes 454	
Spads (Surveying) 408	Surveying Compasses 348—350
Special Scales to order 120, 121	" Instruments, Description of 264—277
" Transits to order . 204, 325	
Specification Blanks 40	Surveying Sextants 342—344
_	" Spad 408
Sperry's Calculator 233	Surveyor's Chains 455
Spiral Curve 147	" Conversion Tables . 51 " Duplex Slide Rule . 242
Spirit Levels	" Leather Bags 408
Spline Sets 153	" Pins 456
" Weights 153	" Umbrella 329
Split Tripods 333	Suspended Compass (Mining). 846
Sponge Rubber	" Pantographs 102-106
Spring Bows etc., see Bow Dividers	Swedish Increment Borer 457
" Clins 26	Symon's Rain Gauge 384
" Handles for Tapes 493	Synopsis Transits 324
" Joint Pocket Rules 189—142 Pocket Tapes 453	Systems of Numbering Circles . 269
" Pocket Tapes 453	placing of Mamberna Officies . 508



Page	Page
T.	Tapes, Tension Handles 438
_•	" Texas 421
Wohles Drowing 170 etc	" Tip Top 458 " Thermometer Scale 417
Tables, Drawing 179 etc.	"Thermometer Scale . 417
* Plane 335 – 340	" Tree (Forester's) 424
Tacks, Stake 403 "Thumb 196, 197	" Ward's 434
Tools Tiffons 107 994	" Ward's 434 " Woven 434 etc.
Tack Lifters 197, 224	Targets for Rods 395
Tallying Machines 456 Tally Sheet Holders 458	Telescopes, Marine 413
Tongent Ductuctor 115	Telescoping Tripod 352
Tangent Protractor 115 Tangent-screw Protractors 111, 113	Temperature Scale on Tapes 417
Tangent-screw 110th actors 111, 115	Templets, Lettering 145
Tapes, (Measuring) 417—454	Templets, Lettering 145 Tension Tape Handles 433
" Armor 431 " Berkeley 423	Texas Tapes 421
" Bronze	Texas Tapes 421 Text Books, Round Writing 226
" Bronze"	Thacher's Calculating Instrument 231
" Circumference . 424, 429, 454	Theodolites 304, 305, 310, 311
" City Eng'rs. Standard . 441	Thermograph
" Cornell 424	Thermometers 878
" Dartmouth 437	Thermometer Scale on Tapes 417
" Dwarf 432	Thompson's Patent Target 395
" Embankment 434	Thread Counters 416
" Excelsior 434	Three Arm Protractor 110
" Handles for 483	" -legged Dividers 57
	" -pointed Pens 227
	Thumb Tacks 196, 197
" Harvard 436	
" Home 429	" " Lifters 197, 224
" Illinois 427	Tide Gauge 893
" KECO Finish 417	Timber Cruiser's Compass 462
" Liliput 425	Timber Scribes
" Lines (Re-fills) 438	Tin Boxes, japanned 201 "Tubes (for paper) 20
" Maine 421	Tim Ton Tonog
" Mechanic's 454	Tip Top Tapes
" Mending Outfits 420	Topographical Books 48
" Midget 432	" Paper 33
" Narrow, Fine 441—444	Torchon Papers 1
" New York 428	Township Paper 84
" Nickelplating 433	Tracer 70
" Numbering 418.	Tracing Cloth 15
" Ohio 421	" Cross Section . 30—31
" Paine's pattern (see Paine's)	" " Pounce 16 " Profile 27—29
" Piccolo 488	" " Profile 27—29
" Pocket 453	" Papers in Rolls . 6, 7, 17, 18 " " Sheets . 16, 17, 18
" Popular 440	
" Purdue 423	Transit Books 46
" "Ready Reading" 418	Transit Poles, see Ranging Poles
" for Range Finder 438	Transits 288—311, 320, 321
" Reels for 445—447	" Architect's 320, 321
" Re-fills, new method 435	" Attachments and Parts 325,
" Renssellaer 426	381 "Builder's 820, 821
" Samson 439	" Eng'r's. Expedition 302, 303
" Sounding Attachment . 454	" General 264—274
" Stated Tension 417	" Graduations 265—269
" Steel 421, 423—432,	" Hand
441—444, 453, 454	" Mining 294—299
" Subdivisions 419	" Mining 294—299 " Mountain 294—301



Page	Page
Transits, Numbering of Limbs . 269	V.
" Parts for	V •
" Pocket	Vara Chains 455
" Special 825	Vara Chains
" Special	Verniers (transit) JRR 988
" Synopsis	Vertical Print Frames 172
" Synopsis	" Sighting Transits. 298, 299
" Triangulation 814, 800	Viola for Univit Comple
	Vials for Spirit Levels 329
" Vertical Sighting . 298, 299	•
" Wet Mine 308, 309	\mathbf{w}_{\star}
<u>Translux</u> 20	•••
Transparent Drawing Paper 6	Ward's Engineer's Tape 484 Water Colors 199—201
Transparent Drawing Tools,	Water Colors 199—201
see Xylonite	" " Boxes 201
Transparent Scales 125	" " Brushes 208—212
Transparent Sketching Paper . 6	" " Glasses 213
Transparent Sketching Paper 6 Traverse Tables	Waterproof Drawing Inks 202—205
Trays for Photoprinting 174	Waterproof Tape 422 Wax Crayons 221
Tree Caliners	Wax Cravons
Tree Calipers	Webb's Co-ordinate Paper 36
Trestles for Drawing Boards 178	" Stadia Slide Rule 242
" with " " . 180	Wet Mine Transit 208 200
	Whatman's Drawing Papers . 1, 14
Triangles, Embankments 145	Whatman's Drawing Papers 1, 14 Whetstones 198 White-edge Scales, 122-125, 132, 133
Ecotoring 140	White-edge Scales, 122-125, 132, 133
200001 511001 1 1 1 1 100	White Crayons 26
	Whole and Half Dividers 57, 101
1 11001 1 11011 1 1 1 1 1 1 1 1 1 1 1 1	Wind Gauges
	Wind Gauges
	Wire Tapes 441—444
" Wooden 146 " Xylonite 145, 146	,,,,,,,,,,,,,,,,,,,,,,,,,,,,,,,,,,,,,,,
" Aylouite 140, 140	
Triangular Co-ordinate Papers . 87	\mathbf{X}_{ullet}
Triangular Co-ordinate Papers . 87 " Scales 182—135	••
Triangular Co-ordinate Papers . 87	Xylonite Curves 148 etc.
Triangular Co-ordinate Papers . 87 " Scales 182—185 Triangulation Transit 804, 805	Xylonite Curves 148 etc.
Triangular Co-ordinate Papers . 87	Xylonite Curves 148 etc. "Ellipses 147 "Hyperbolas 147
Triangular Co-ordinate Papers . 87	Xylonite Curves 148 etc. "Ellipses 147 "Hyperbolas 147
Triangular Co-ordinate Papers 87 " Scales	Xylonite Curves 148 etc. " Ellipses 147 " Hyperbolas 147 " Lettering Templets . 145 " Triangles 146
Triangular Co-ordinate Papers . 87	Xylonite Curves
Triangular Co-ordinate Papers 87 " Scales 182—135 Triangulation Transit 804, 305 Tripods 883, 834 " Metal 352 Trough Compass 385 T Squares, Engraver's 165 " Protractor 164	Xylonite Curves
Triangular Co-ordinate Papers . 37	Xylonite Curves
Triangular Co-ordinate Papers . 37	Xylonite Curves
Triangular Co-ordinate Papers . 87	Xylonite Curves
Triangular Co-ordinate Papers . 87	Xylonite Curves
Triangular Co-ordinate Papers . 37	Xylonite Curves
Triangular Co-ordinate Papers . 87	Xylonite Curves
Triangular Co-ordinate Papers . 37	Xylonite Curves
Triangular Co-ordinate Papers . 37	Xylonite Curves
Triangular Co-ordinate Papers 87 " Scales 182—135 Triangulation Transit 804, 305 Tripods 883, 384 " Metal 352 Trough Compass 385 T Squares, Engraver's 165 " Protractor 164 " Steel 165 " Wooden 158—160 " Xylonite 160 Tubes for Preserving Paper 20 Tubular Beam Compasses 65	Xylonite Curves
Triangular Co-ordinate Papers . 37	Xylonite Curves
Triangular Co-ordinate Papers . 37	Xylonite Curves
Triangular Co-ordinate Papers . 37	Xylonite Curves
Triangular Co-ordinate Papers . 37	Xylonite Curves
Triangular Co-ordinate Papers . 37	Xylonite Curves . 148 etc. " Ellipses . 147 " Hyperbolas . 147 " Lettering Templets . 145 " Triangles . 146 " Mechanic. Eng. Curves . 149 " Parabolas . 147 " Parallel Rules . 143 " Protractors . 117, 118 Xylonite R. R. Curves . 154, 155 " " Protractors 117 " Scales . 125 " Section Liners . 108 " Ship Curves . 150 " Spiral Curve(logarith.) 147 " Splines (black) . 158 " Straightedges . 157 " Triangles . 145 " Toguares . 160
Triangular Co-ordinate Papers . 37	Xylonite Curves
Triangular Co-ordinate Papers . 37	Xylonite Curves
Triangular Co-ordinate Papers . 37	Xylonite Curves
Triangular Co-ordinate Papers . 37	Xylonite Curves



NUMBER INDEX.

Catalogue	-	Catalogue		Catalogue		Catalogue	Page
No.	No.	No.	No.	No.	No.	No.	No.
1	1	168	15	258 R	27	330	88
1A	1	170	16	258) HR	29	331	33
2	1	190	17	258⅓ R	27	332	83
3	1	191	17	259 G & R	27	333	83
4	2	192	17	260 G & R	28	334 A to F	84
5	2	N194	17	263 G & R	28	334]	84
7	2	N195	17	263 HG & HR	29	335	84
8	8	N196	18	264 G & R	28	336 to P	85
10	8	N197	18	265 G & R	28	337 to-3	86
15 & 身	8	200	18	267 R	28	338 A to H	40
16	8	201 & L	. 18	267 HR	29	339	40
17-2 to PL	4	202 & X	18	267 <u>₹</u> R	28	340	41
26	. 4	204	18	268 HR	29	341 & I	42
28	4	206	18	268 R	28	3411 & 1	41
31	4	208	18	269 G & R	28	342 A to CP	86
40-1 to 3XX	5	218 C to H	20	270 G & R	28	343 A & B	87
N46	5	219 & X	20	280 B to R	80	344 A	87
47 to L	6	220 & X	21	281 R	80	346-1 C to 2 P	88
48 to 48LXX	. 7	222 & X	21	282 & 1	80	346-3 C to 4 P	89
49 to XX	7	224 to LX	22	283 G & R	80	348	87
50	9	225 & X	22	285 G & R	80	349 A to S	40
55	10	226	23	287 R	80	350-12 to 100	48
60	10	227	23	288 R	80	351-12 to 100	43
71	10	228 to LX	23	289 G & R	30	351M-25 to 20	
72	11	229 C to TX	24	290 B to R	80	357 A to C	42
75	11	230	25	291 R	80	358 A to C	42
76	11	232	25	293 G & R	80	359 A & B	48
80	11	234 to L	25	300 B & R	81	360	44
100	12	235	25	301 R	81	360 A	50
103	12	238 & L	25	303 G & R	81	361	44
105	12	240 M to Y	26	305 G & R	81	361 A & SA	50
111	13	243	26	306 G & R	81	361 D	50
112	18	249-3 to 8	26	307 R	81	361 8	44
115	73	250 G & R	27	307⅓ R	81	N361 L	51
116	18	253 G & R	27	308 G & R	31	363	44
118	13	253 HG & HR	29	308∮ R	81	363 A & D	50
125	14	254 G & R	27	309 R	81	N 363 L	51
130	14	254 HR	29	310 B to R	81	364	44
135	14	255 G & R	27	311 R	81	364 A	50
137	14	257 R	27	320 B to R	82	365	46
150	15	257 HR	29	321 R	82	365 A	50
156	15	257å HR	29	322	82	366	46
157	15	257 R	27	324	82	366 A & D	50
166	16	258 HR	29	326 D & R	82	N366 L	51
.00	10		æ	loro n or u	3.0	11300 L	OI



Catalogue No.	Page No.	Catalogue No.	Page No.	Catalogue		Catalogue	Page
370		l		No.	No.	No.	No.
	46	506	65	N625 & C	81	946	93
370 A 371	50	509 & ±	66	628 & C	82	948	93
371 A & D	46 50	510	66	N 630 & C	83	950	93
		511	66	N 633	85	959	95
N 371 L 373	51	514	66	A 646	87	960	94
	46	520	67	A 648	87	961	94
373 A 374	50 46	521 & ½	67	A 650	87	962	94
374 A & D	50	522 & K 523 & K	67	A 660	88	972	95
N 374 L	50 51	523 & K	67 67	A 661	88	974 980	95
375	48	523 3 524 K	1	A 662	88		96
375 A & SA	50	524 K	67 68	A 672 A 674	89	982	96
375 K & SK	48	527	68	A 680	89 90	984 & 1	96
375 S 376	48	52 <i>1</i> 528			• • •	985 & }	97
376 A	50	530	68 68	A 682	90	986 & H	97
380	48	535	68	A 684 & 1 A 685	91	990	100
380 A	50	536	68		91	992	99
385	48	537	69	A 685} A 686	92	994 996	99
385 A	50	53 8	69	690	92	998	99
389	51	539	69	695	71 71	1092	99
390	51	543 ·	70	696	71	1092	101
395	51	545	70	697	71	1093	101
431	57	551	70	N 746	. –		101
433	57	556	70	N 748		1122	108
435	57	558-1 to 3	72	N 750		1123	108
437	58	559	72	N 750 N 751	٠,	1124 & C 1127	104
439	5 8	601	58	N 759	92g	1129	102
440	59	603 H	53	N 760	92g 92h	1130	105 10 5
453	60	604 H	53	N 761		1131	
454	60	605 H	58	N 762		1132	105
460å	60	606	55	N 765		1134	106 106
461 1	60	607	55	N 766		1143	100
462 <u>1</u>	60	608 & 1	55	N 767		1144	107
476	61	609	55	N 772		1145	107
477	61	610 & R	55	N 774	• 1	1148	107
478	61	610 H & HD	56	N 775	٠,	1149	107
480 & }	62	610 K	56	N 777	92 <i>j</i>		107
481 to K	62	611 & H	54	N 780		1160	108
482 & }	62	612	54	N 782	92k	1166	109
485	63	619	73	N 783	92 l	1166 C	109
486 & K	63	621 H	73	N 7831	. 92 7	1179	109
487	63	62 2-1 & 2	74	N 784	92m	1181	109
491	64	623-1 to 3 C	75	N 7841	92m	1200	110
500	65	624 & C	76	N 785	92n		110
500 501	6 5	624 A & AC	78	N 7851	92n		110
501 502	6 5	624 D & 1D	79	N 786	920	12213 to TM 12221 to TM	111
502 503	65	624 H & HC	77	N 7861 & 1	92p	1222g to 1m	111
504	65			N 787			
JUT	00	624} & C	00	j 101	a sold	1226 & M	112

Digitized by GOOGLE



Catalogue No.	Page No.	Catalogue No.	Page No.	Catalogue No.	Page No.	Catalogue No.	Page No
1226∤ & M	112	1410 P	123	1576 P	126	1645 P	182
1227 & M	112	1411	128	1577		1655	135
1227 & M		-	128	1577 P	126	1655 P	182
1228 & M		1412	128	1584		1665	185
1229 & M		1412 P		1584 P		1665 P	182
N 1234	113	1413 P	123	1592	181		136
N 1235		1415	128	1592 P	126	1676	136
1241	114	1415 P	123	1593	181	1677 & T	186
1242		1415 PR	124	· · · · -		1678	186
1243		1416	128	159 8	131	1679	186
1245		1416 P	128			1689	
1246		1416 PR	123	1599	131		186
1247		1417	128	1599 P		1692	185
1248				1605			187
1250		1417 P	123		180	1694 A & B 1695	187
	114	1417 PR	124	1606	130	1	187
1252 & C		1418 P	128	1609	180	1699 A to D	188
1253 & C		1418 PR	124	1619 A to D	183	1700	188
1255		1419	129	1620	134		188
1258		1419 P	124	1620 P	132	1702 & 🖟	188
1260			129	1620 W		1704	188
1261		1420 P	124	1621	134	1705	1 8 8
1263	-	1425 P	124	1621 M	134	1720	142
1265		1426 P	124	1621 P	132	1721	142
1266		1427 P	124	1621 W	18 3	1722	142
1267	-	1428 P	124	1622	184	1725 to D	189
1270		1450	129	1622 P	132	1726 to D	13 9
1271		1452	129	1622 W	183	1727 to D	139
1293		1453	129	1623	184	1728	189
1294		1454	129	1623 P	182	1730-2	140
1295		1460 P	125	1624 P	182	1730-3 to 6F	140
1296 & T		1461 P	125	1630	184	1732-4 M	140
1297	1 18	1462 P	125	1630 P	132	1736-3	140
N 1305	119	1463 P	125	1630 W	183	1740-2 to 8	141
1310	119	1472 P	125	1631	184	1740-4 D & 6D	141
1390	127	1473 P	125	1631 P	132	1742-4 M	141
1390 P	122	1480	129	1631 W	183	1746-3	142
1391 & R	127	1481	129	1632	184	1751	148
1391 P to PR	122	1482 P	125	1632 P	182	1753	148
1392 P	122	1486	125	1633 W	133	1754 & H	148
1394 P	122	1487	125	1633 P	132	1756	148
1396	127	1490 R	129	1634	184	1758	143
1396 P	122	1530	130	1634 P	182	1759	148
1399	128	1540	130	1634 W	188	1780	144
1399 P	123	1550	130	1635 P	182	1782	144
1400	12 8	1560	130	1637 N	185	1783	144
1400 P	123	1575	131	1637 NP	182	1784	144
1402 P	123	1575 P	126	1638	185	1785	144
1410	128	1576	181	1645	185	1796	144
		-		•			



	-017-6	G					
Catalogue No.	Page No.	Catalogue No.	Page No.	Catalogue No.	Page No.	Catalogue No.	Page No.
1797		2111	148	N 2458 E to P	180	2578	186
		2112		2459 A to G		2583-1 & 2	187
1798		2113		2460 E to P		2590 A to 0	188
1855		2120		2461 A to P		2593-1 to 6	184
1855-1		2121		2462 G to P		2594	192
1856		2122		2463 H to M		2595	193
1857 A & B		2123		2466 H to M		2596	193
1858 N 1859		2130		2468-1 to 4		2597 B to M	. 194
1859 B		2131		2469-2		2598 B to M	195
1860		2132		2480 E to P		2599 C to F	190
1861		2133		2484 A to G		2599 N to S	191
1862 to D		2140		2505		2599 W	189
1863		2141		2506 & +		2622	196
1864		2142		2507		2624	196
1865 S		2143		2508		2626	196
1866		2174		2509		2632	196
1867		2175		2510		2634	196
1868		2176		2520		2636	196
1869		2177		2521		2640	196
1870		2178	_	2522 & 1		2641	196
1871		2179	152	2523		N 2642	196
1872		2185	158	2524		2643	196
1873		2186 & 1		2525		2644	196
1878		2190	158	2530		2645	196
1882	148		156	2531	176	2650	196
1884	148	2202		2532		2651	196
1886	157	2204	156	2533	176	N 2652	196
1887	160	2208	156	2534	176	2653	196
1888	160	2210	156	2535	176	N 2654	196
1891	154	2211	156	2538		2655	196
1891 A to C	154	2250	157	2547 A to D	177	2660	196
1891 D to G	155	2260	157	2548		2661	196
2002		2270		N 2549		N 2662	196
2003		2280		2552 A to D		2663	196
2007		2282		2554 N		N 2664	196
2008		2300		2554 }		2665	196
2018		2330		2555		2677 to NC	197
2020		2360		2556 & }		2678 to NC	197
2022		2370		2557		2679 to NC	197
2030		2400		2558		2680	197
2035		2410		2559 & }		2690	197
2040		2420		2560	_	2691	197
2043		N 2450		2561		2701	198 198
2045		2451		2570		2703	198
2050		2453	_	2571		2705 2706	198
2060 2065		2455 E to P 2456 E to M		2574 2575		2710	198
2065						2715	198
2110	146	IN 2457 A to C	109	2576	100	12/13	100



Catalogue No.	Page No.	Catalogue No.	Page No.	Catalogue No.	Page No.	Catalogue No.	Page No.
		3002	203	3178	218	3456 G-1 to I	2-2 228
2720	198	3002	20 3	3183	213	3457 to -2	228
2730 N	198 199	3004	203	3184		3458-1 to-2	228
2914	199	3005	203	3186	213	3459	223
2915	199	3006	2 03	3187	218	3460 A to E	228
2916	199	3007	203	3200	214	3480	224
2917		3008	203	3201		3481	224
2918	199 200	3009	208	3202	214	3485	224
2920 2921	200	3000 C to F	204			3486	224
2921 2922	200	3001 C to F	204		214		224
2922 2923	200	1	204			3507	224
292 3 292 4	200		204	1		3508	224
292 4 2925	200			3210 & B		3511	225
2920 2950	201	3005 C to F	204	1		3517	225
	201	3006 C to F	204	1		N 3518	225
2951		3007 C to F	204			3520	226
2953	201 201	3008 C to F	204	10-10	215	3521	226
295 4 295 5	201 201	3009 C to F	204			3522	226
	201	3010	205			3523	226
2956 2958	201			3217		3524	226
	201	3012	205	1 -		3530	227
2960 to-3	201 201	3013		3221		3531	227
2961 2962	201 201	3014 R to Y	20 5			3532	227
2962 2963	201	3014 K to 1	206		217	3533	227
2964	201	3018	206		219	3534	227
	201	3019	206	3348	219	3535	2 2 7
2665	2 01	3030 N to N-2	200	1	219	3560	227
2666 2967	201	3031 III & V	207	3352	220	3561	227
2968	201	3102	208			3570	228
2969 to F	202	3112	209	3381	9 20	3571	228
2970 to F	202		210		220	4005	229
2971 to F	202	3121	210	3385	220	4006	229
2971 to F	202	3132	211	3390	220	4007	229
2973 to F	202		211	3391	220	4012	231
2974 to F	202	3136	212	3392	220	4013	281
2975 to F	202	3137	212	3395	221	4015	282
2976 to F	202	315 0	212	3397	221	4017	288
2977 to F	202	3154	212	3398	221	4018	284
2978 to F	202	3160	212	N 3404	221	4020	234
2979 to F	202		212		2 21	4031	286
2980 to F	202	3162	212	3410	222	4035	286
2981 to F	202		212	3411	222	4041 & F	236
2982 to F	202	1	212	3412	222	4045	236
2985 to F	202	3165	212	3414 & 1	222	4051	236
2986 to F	202	3166	212	3418	222	4052 DL	286
2987 C to D	202	3174	213	3419	222	4053-2 to-5	237
3000	203	3175	218	3452	222	4054	288
3001		3176		3455 G to R		4056	288
3001	AUO.	10110	210	OTOU G TO IN	SHO.	1 1000	

Digitized by GOOGK



L							
Catalogue No.	Page No.	Catalogue No.	Page No.	Catalogue No.	Page No.	Catalogue No.	Page No.
4058	238	4309	457	5085 CS	828	N 5308	848
4085 A to C	247			5085 WM		N 5310	848
4086		4331	457	5087 & B	811		849
		4332		5090		5321 A	849
4087 B to F				5107		5321 A 5322 A	849
4088-2 to-5	289	4333					
4092		4334	457	5110		5331 1	850
4095	241		457	5111		5332	850
4100	241	4347	458	5113		5333	850
4101	241			5115		5334	850
4102	242	4352	458	5117		5336	850
4105	242	4360		5118 D		5340	851
4128	24 3	4362	458	5124		5348-1 to-6	851
4132		4400		5126		5350	8 52
4133	244			5129 N	821		852
4135	244			5166-1 & 2		5356 A	352
4142	245	4410 & S	46 0	5167 8	27, 328	5360	852
4160	246	4411	46 0	5168 & B	32 9	5368-1-2 to S	8 58
4165	246	N 4412	460	5173 A to F		5375 L	854
4185	249	4440	461	5175 &-1	833	N 5376 & S	854
4210	251	4442	461	5176	883	5400 to MS	855
4212	251	5003 & A	279	5177 A to B	833	5411 & 8	856
4 215	252	5005	281	5178 N	838	5420 & S	856
4220	253	5005 TA	283	5179	88 3	5430	857
4225	253	5010	281	5180	884	5435	857
4226	254	5010 TA	283	5181	884	5440	858
4227	254	5012 1	281	51 82	884	5441	858
4228	254	5025	285	51 83	834	5446	858
4230	255	5027	287	5200	885	5447	858
4235	255	5040	289	5201	835	5452	858
4238	256	5050	291	5202	885	5453	858
4240			-	N 5204		5460	859
4242	257	5060 S	823	5205 to J		5461	859
4246	257			5207 to J		5495	859
4248	258	5070 S	828	N 5208 & A		5496	859
4249	258	5071	295	N 5209 & A		5497	859
4251	258	5071 S	823	5210		5498	8 59
4260	259	5074	297	5212 & P		5602 to 1 X	360
N 4262	260	5076	297	5214		5610	860
4270	261	5076 S	8 2 3	5223 & B		5611	860
4272	261			5224 to D		5612 & R	361
4280	262	5077		5224 to D		5612 & R	861
4282	262	5077 5077 8	823			5615 ∝ n	861
4286	262	5077 8		5250		N 5622 & R	862
			808 828				
4288 4200	262	5079 S	805	5251		5623	362 940
4296 4008	268	5081		5280 to C		5625 E628	362
429 8	268	5082 C	807	5285		562 8	862
4305	457	5084 C	807	5286		562 9	862
4307	457	5085 C	807	5293	8471	5691	866



5694 867 5920 876 6264 399 6499 & M 408 5700 368 5924 876 6267 & ½ 399 6900 394 5702 363 N5930 878 6270 401 6905 394 5703 368 5935 879 6276 401 6923 409 5710 to PS 364 5937 879 6277 401 6922 409 5711 to PS 364 5940 890 6220 401 6922 409 5713 C to T 365 5941 & H 890 6221 401 6932 409 5713 T to T 365 5942 880 6284 401 6934 410 5714 384 5943 380 6284 401 6934 410 5714 385 5952 2831 6280 401 6942 411 5745 386 5952 2831 <th>Catalogue No.</th> <th>Page No.</th> <th>Catalogue No.</th> <th>Page No.</th> <th>Catalogue No.</th> <th>Page No.</th> <th>Catalogue No.</th> <th>Page No.</th>	Catalogue No.	Page No.	Catalogue No.	Page No.	Catalogue No.	Page No.	Catalogue No.	Page No.
5700 368 5922 877 6267 & ½ 399 6900 894 5701 368 5924 878 6268 & ½ 899 6900 894 5702 368 M5930 876 6275 401 6910 394 5703 868 5935 879 6275 401 6910 394 N5706 88 5936 878 6277 401 6927 409 5711 86 5940 880 6280 401 6929 409 5713 665 5942 380 6284 401 6934 410 5714 865 5942 380 6286 A to C 401 6934 410 5714 865 5952 2 881 6287 A to C 401 6938 410 5721 865 5952 2 881 6287 A to C 401 6938 411 5745 886 595	5694	867	5920	376	6264	399	6499 & M	408
5701 868 5924 878 6268 & 1 / 1 / 1 / 1 / 1 / 1 / 1 / 1 / 1 / 1	5700	863	5922	877	6267 & ±	399		894
5702 863 N5930 878 6270 401 6905 894 5703 868 5935 879 6275 401 6910 894 N5706 868 5937 879 6276 401 6927 409 5711 8 864 5940 880 6280 401 6929 409 5713 C to T 365 5941 & H 890 6281 401 6933 410 5714 864 5943 880 6286 A to C 401 6938 410 5724 868 5952 881 6288 401 6942 411 5745 868 5952 881 6288 401 6942 411 5746 869 5957 882 6291 403 6943 411 5746 869 5956 Z 383 6292 & 8 408 6944 413 5751 870		868	5924			399	6901	894
N 5706 & S		863	N5930			401	6905	894
N 5706 & S 863 5936 879 6276 401 6923 409 5710 to PS 364 5937 879 6277 401 6927 409 5711 & S 864 5940 880 6280 401 6923 409 5713 † 865 5941 & H 880 6284 401 6933 410 57114 384 5943 380 6286 A to C 401 6934 410 5721 385 5950 381 6287 A to C 401 6936 410 5724 388 5952 381 6287 A to C 401 6938 410 5745 388 5953 382 6290 408 6942 411 5746 389 5957 382 6291 408 6944 413 5751 370 5965 2 383 6292 8 408 6952 413 5762 370	•••	868				404	6910	
5710 to PS 864 5937 879 6277 401 6927 409 5711 & S 864 5940 880 6280 401 6929 409 5713 C to T 365 5941 & H 880 6281 401 6934 410 5714 384 5943 380 6286 A to C 401 6934 410 5721 385 5950 381 6287 A to C 401 6938 410 5724 388 5952 Z 381 6288 401 6942 411 5745 388 5952 Z 381 6288 401 6942 411 5746 389 5958 Z 383 6291 408 6943 411 5749 369 5965 Z 383 6292 & S 408 6948 412 5761 370 5966 Z 383 6295 & 408 8949 413 5762 370 5966 Z 383		863	5936	879	6276	401	6923	409
5711 & S 864 5940 880 6280 401 6929 409 5713 C to T 365 5941 & H 880 6281 401 6933 410 5714 364 5942 380 6286 A to C 401 6934 410 5721 365 5950 381 6286 A to C 401 6938 410 5724 368 5952 Z 381 6288 401 6942 411 5746 369 5957 382 6290 408 6944 411 5749 369 5958 Z 382 6292 & S 408 6944 413 5750 370 5965 Z 383 6293 408 6944 413 5751 370 5966 Z 383 6295 408 6944 413 5765 370 5966 Z 383 6295 405 6953 413 5800 371 5971 384 </th <th></th> <th>864</th> <th>5937</th> <th>879</th> <th>6277</th> <th>401</th> <th>6927</th> <th></th>		864	5937	879	6277	401	6927	
5713 C to T 365 5941 & H 880 6281 401 6933 410 5714 365 5942 880 6286 A to C 401 6934 410 5714 364 5943 380 6286 A to C 401 6934 410 5724 368 5950 381 6287 A to C 401 6938 410 5745 368 5953 382 6290 403 6942 411 5746 369 5957 382 6291 403 6946 411 5749 369 5958 Z 382 6291 403 6946 411 5750 370 5963 383 6295 403 6950 413 5751 370 5966 Z 383 6299 405 6950 413 5765 370 5966 Z 383 6299 405 6952 413 5805 371 591 384					1 7			
5713½ 365 5942 380 6284 401 6934 410 5714 364 5943 380 6286 A to C 401 6938 410 5721 365 5950 381 6287 A to C 401 6938 410 5724 368 5952 2 381 6288 401 6942 411 5746 369 5957 382 6291 403 6946 412 5749 369 5958 Z 382 6292 & 8 403 N6948 412 5750 370 5965 Z 382 6295 403 6946 413 5751 370 5965 Z 382 6295 403 6949 413 5762 370 5966 Z 383 6299 405 6953 413 5765 370 5967 383 6299 405 6953 413 5808 371 5980 & G <		7		380	6281			
5714 864 5943 880 6286 A to C 401 6936 410 5721 865 5950 881 6287 A to C 401 6938 410 5724 868 5952 Z 881 6288 401 6942 411 5746 869 5957 882 6291 403 6946 412 5749 369 5958 Z 382 6292 & S 403 6946 412 5750 370 5963 383 6293 403 6949 413 5751 370 5966 Z 883 6293 403 6949 413 5765 370 5967 883 6299 405 6952 413 5765 370 5967 883 6299 405 6952 413 5805 371 5971 884 6300 405 6953 418 5806 371 5980 & G 384 <td< th=""><th></th><th>865</th><th>5942</th><th>380</th><th>6284</th><th>401</th><th>6934</th><th>410</th></td<>		865	5942	380	6284	401	6934	410
5721 865 5950 881 6287 A to C 401 6938 410 5724 868 5952 Z 881 6288 401 6942 411 5745 868 5957 382 6290 403 6943 411 5746 869 5957 382 6291 403 6946 412 5749 369 5958 Z 382 6292 & 8 403 6946 412 5750 370 5963 889 6295 403 6949 413 5751 370 5966 Z 883 6298 to D 895 6952 413 5765 370 5967 383 6298 to D 895 6952 413 5805 371 5971 384 6300 405 6954 418 5806 371 5971 384 6302 405 N 6970 415 5801 372 5982 & G 384	-	864	5943	380	6286 A to C	401	6936	410
5724 868 5952 Z 891 6288 401 6942 411 5745 868 5953 882 6290 408 6943 411 5746 869 5957 882 6291 408 6946 412 5749 369 5958 Z 383 6292 & \$ 408 6949 413 5750 870 5965 Z 383 6293 408 6949 413 5751 870 5966 Z 383 6298 to D 895 6952 413 5765 370 5966 Z 383 6298 to D 895 6952 413 5765 370 5967 383 6299 to D 895 6953 413 5808 871 5990 & G 384 6300 405 6953 418 5808 871 5980 & G 384 6300 405 6953 418 5810 872 5984 & G 384 633					1			
5745 868 5953 882 6290 408 6943 411 5746 869 5957 882 6291 408 6946 412 5749 369 5958 Z 382 6292 & S 408 6948 412 5750 870 5965 Z 382 6295 408 6949 413 5765 870 5966 Z 883 6298 to D 895 6952 413 5765 870 5967 883 6299 405 6953 413 5805 871 5971 884 6300 405 6954 418 5806 871 5980 & G 384 6302 405 6980 415 5810 872 5984 & G 384 6303 405 6980 415 5811 872 5984 & G 384 6331 408 6982 415 5810 873 6018 & P 386				8 81	6288	_		
5746 869 5957 882 6291 408 6946 412 5749 369 5958 Z 382 6292 & S 408 N 6948 412 5750 870 5965 Z 382 6295 403 6949 413 5751 870 5965 Z 383 6298 to D 3895 6952 413 5765 370 5967 383 6299 405 6952 413 5805 871 5971 384 6300 405 6954 418 5806 871 5980 & G 384 6302 405 N 6970 415 5800 871 5982 & G 384 6302 405 N 6970 415 5810 872 5982 & G 384 6302 405 N 6970 415 5811 872 5982 & G 384 6332 403 6981 415 5810 873 6018 & P 886<		86 8	5953	382	6290	403	6943	
5749 369 5958 Z 382 6292 & S 403 N 6948 412 5750 870 5963 389 6293 408 6949 413 5751 870 5966 Z 882 6295 408 6950 413 5765 870 5967 883 6298 to D 895 6952 413 5805 871 5971 884 6300 405 6954 413 5808 871 5980 & G 384 6302 405 6954 418 5808 871 5982 & G 384 6303 405 6980 415 5810 872 5982 & G 384 6330 403 6981 415 5810 872 5984 & G 384 6331 408 6982 415 5850 873 6018 & P 886 6331 408 6986 415 5856 878 6018 & P 886		869	5957	382	6291	403	6946	
5750 870 5963 882 6293 403 6949 413 5751 870 5965 Z 882 6295 403 6950 413 5762 870 5966 Z 883 6298 to D 895 6952 413 5765 870 5967 883 6298 to D 895 6952 413 5805 871 5971 884 6300 405 6954 413 5808 871 5982 & G 884 6302 405 6954 413 5810 872 5984 & G 384 6330 405 6980 415 5811 873 6010 & P 885 6331 408 6982 415 5850 873 6018 & P 886 6332 403 6986 415 5855 878 6018 & P 886 6333 408 6986 415 5857 878 6018 & P 886		369		382	.6292 & S	408	N 6948	
5751 870 5965 Z 882 6295 403 6950 413 5765 870 5966 Z 883 6298 to D 895 6952 413 5805 871 5971 884 6300 405 6953 418 5808 871 5980 & G 384 6300 405 6954 418 5808 871 5980 & G 384 6303 405 6980 415 5809 A & B 872 5984 & G 384 6303 405 6980 415 5810 872 5984 & G 384 6330 408 6981 415 5850 878 6018 & P 886 6331 408 6982 415 5855 878 6018 & P 886 6333 408 6986 415 5856 878 6019 & P 886 6335 403 7000 415 5870 878 6021 & P 8		870	5963	882	6293	403	6949	413
5762 870 5966 Z 883 6298 to D 895 6952 418 5765 870 5967 888 6299 405 6953 418 5805 871 5971 884 6300 405 6954 418 5808 871 5980 & G 384 6302 405 N 6970 415 5809 A & B 872 5982 & G 384 6303 405 6980 415 5810 872 5984 & G 384 6303 405 6980 415 5811 872 6010 & P 385 6331 408 6982 415 5850 873 6018 & P 386 6332 408 6985 415 5855 873 6018 & P 386 6332 408 6986 415 5856 873 6018 & P 386 6332 408 6987 415 5857 878 6021 & P 3	•			882	6295		ii	
5765 870 5967 888 6299 405 6953 418 5805 871 5971 884 6300 405 6954 418 5808 871 5980 & G 384 6302 405 N 6970 415 5809 A & B 872 5982 & G 384 6303 405 6980 415 5810 872 5984 & G 384 6330 403 6981 415 5811 872 6010 & P 886 6331 408 6982 415 5850 873 6018 & P 886 6332 408 6985 415 5856 878 6018 & P 886 6333 408 6986 415 5856 878 6019 & P 886 6335 408 6987 415 5858 878 6021 & P 886 6335 408 6987 415 5870 878 6026 & D 892<		870	5966 Z	883	6298 to D	895	6952	
5805 871 5971 884 6300 405 6954 418 5808 871 5980 & G 384 6302 405 N 6970 415 5809 A & B 872 5982 & G 384 6303 405 6980 415 5810 872 5984 & G 384 6330 403 6981 415 5811 878 6010 & P 885 6331 408 6982 415 5850 878 6018 & P 886 6332 403 6985 415 5855 878 6018 & P 886 6332 403 6985 415 5856 878 6019 & R 886 6333 408 6987 415 5857 878 6021 & P 886 6335 & S 408 6987 415 5858 878 6025 & P 887 6340 408 7001 415 5870 878 6026 & Lo W		870	5967	383	6299			
5809 A & B 872 5982 & G 884 6303 405 6980 415 5810 872 5984 & G 384 6330 408 6981 415 5811 872 6010 & P 385 6331 408 6982 415 5850 873 6018 & P 886 6332 408 6985 415 5855 878 6018 & P 886 6332 408 6986 415 5856 878 6019 & 886 6333 408 6986 415 5856 878 6021 & P 886 6335 & S 408 6987 415 5858 878 6021 & P 886 6335 & S 408 7000 415 5870 878 6025 & P 887 6340 406 7002 415 5871 878 6028 L to W 892 6481 406 70021 416 5872 873 6061 & T 393 </th <th></th> <th>871</th> <th>5971</th> <th>384</th> <th>6300</th> <th>405</th> <th>6954</th> <th></th>		871	5971	384	6300	405	6954	
5809 A & B 872 5982 & G 884 6303 405 6980 415 5810 872 5984 & G 384 6330 403 6981 415 5811 872 6010 & P 385 6331 408 6982 415 5850 878 6018 & P 386 6332 403 6985 415 5855 878 6018 & P 386 6333 408 6986 415 5856 878 6019 & 80 6334 403 6986 415 5857 878 6021 & P 386 6335 & S 408 7000 415 5858 378 6022 & P 387 6340 408 7001 415 5870 373 6026 392 6480 406 7002 415 5871 373 6050 392 6481 406 7021 416 5872 873 6050 397 6482<	5808	871	5980 & G	384	6302	405	N 6970	415
5811 872 6010 & P 385 6331 408 6982 415 5850 873 6018 & P 386 6332 408 6985 415 5855 878 6018 & P 386 6333 408 6986 415 5856 378 6019 & S 890 6334 408 6987 415 5857 878 6021 & P 386 6335 & S 408 7000 415 5858 378 6025 & P 387 6340 408 7001 415 5870 373 6026 392 6480 406 7002 415 5871 378 6028 L to W 392 6481 406 7002 415 5872 373 6050 392 6482 406 7021 416 5873 374 6250 397 6484 406 7022 416 5880 & \$\frac{\frac{3}}\$ 374 6251	5809 A & B	872	5982 & G	384	6303	405	6980	415
5811 872 6010 & P 385 6331 408 6982 415 5850 873 6018 & P 386 6332 408 6985 415 5855 878 6018 & P 386 6333 408 6986 415 5856 378 6019 & S 890 6334 408 6987 415 5857 878 6021 & P 386 6335 & S 408 7000 415 5858 378 6025 & P 387 6340 408 7001 415 5870 373 6026 392 6480 406 7002 415 5871 378 6028 L to W 392 6481 406 7002 415 5872 373 6050 392 6482 406 7021 416 5873 374 6250 397 6484 406 7022 416 5880 & \$\frac{\frac{3}}\$ 374 6251	5810	872	5984 & G	384	6330	403	6981	415
5855 878 6018½ 888 6333 408 6986 415 5856 878 6019½ 890 6334 408 6987 415 5857 878 6021 & P 886 6335 & S 408 7000 415 5858 878 6025 & P 887 6340 408 7001 415 5870 878 6026 892 6480 406 7002 415 5871 878 6026 L to W 892 6481 406 7003 415 5872 873 6050 392 6482 406 7021 416 5873 878 6061 & T 893 6483 &-1 406 7022 416 5880 & ½ 874 6250 397 6484 406 70224 416 5881 & ½ 874 6251 397 6485 406 7026 416 5890 875 6253 897	5811	872	6010 & P			408	6982	415
5856 878 6019½ 890 6334 408 6987 415 5857 878 6021 & P 886 6335 & S 408 7000 415 5858 878 6025 & P 887 6340 408 7001 415 5870 878 6026 892 6480 406 7002 415 5871 878 6028 L to W 892 6481 406 7003 415 5872 873 6050 392 6482 406 7021 416 5873 878 6061 & T 393 6483 &-1 406 7022 416 5880 & ½ 874 6250 397 6484 406 7022 416 5881 & ½ 874 6251 397 6485 406 7024 416 5882 & ½ 874 6252 397 6488 406 7025 416 5891 875 6254 & C 397<	5850	873	6018 & P	886	6332	403	6985	415
5857 878 6021 & P 886 6335 & S 403 7000 415 5858 878 6025 & P 887 6340 408 7001 415 5870 878 6026 892 6480 406 7002 415 5871 878 6028 L to W 892 6481 406 7003 415 5872 878 6050 392 6482 406 7021 416 5873 878 6061 & T 893 6483 &-1 406 7022 416 5880 & ½ 874 6250 397 6484 406 7022 416 5881 & ½ 874 6251 397 6485 406 7024 416 5883 874 6252 897 6488 406 7025 416 5891 875 6254 & C 397 6489 406 7035 416 5892 375 6256 & C 397 </th <th>5855</th> <th>878</th> <th>6018}</th> <th>888</th> <th>6333</th> <th>403</th> <th>6986</th> <th>415</th>	5855	878	6018}	888	6333	403	6986	415
5858 878 6025 & P 887 6340 408 7001 415 5870 878 6026 892 6480 406 7002 415 5871 878 6028 L to W 892 6481 406 7003 415 5872 878 6050 892 6482 406 7021 416 5873 878 6061 & T 893 6483 &-1 406 7022 416 5880 & ½ 874 6250 397 6484 406 7023 416 5881 & ½ 874 6251 897 6485 406 7024 416 5883 874 6252 897 6488 406 7025 416 5890 875 6254 & C 397 6489 406 7035 416 5891 875 6255 897 6490 406 7036 416 5892 375 6256 & C 897	5856	878	6019 <u>1</u>	890	6334	403	6987	415
5870 878 6026 392 6480 406 7002 415 5871 878 6028 L to W 892 6481 406 7003 415 5872 878 6050 892 6482 406 7021 416 5873 878 6061 & T 893 6483 &-1 406 7022 416 5880 & ½ 874 6250 397 6484 406 7023 416 5881 & ½ 874 6251 897 6485 406 7024 416 5883 874 6252 897 6487 406 7025 416 5890 875 6254 & C 397 6488 406 7026 416 5891 875 6255 897 6490 406 7035 416 5892 375 6256 & C 397 6491 A-D 407 7037 416 5893 875 6258 397	58 57	878	6021 & P	886	6335 & S	403	7000	415
5871 878 6028 L to W 892 6481 406 7003 415 5872 878 6050 892 6482 406 7021 416 5873 878 6061 & T 893 6483 &-1 406 7022 416 5880 & ½ 874 6250 397 6484 406 7023 416 5881 & ½ 874 6251 897 6485 406 7024 416 5883 874 6252 897 6487 406 7025 416 5890 875 6254 & C 397 6488 406 7026 416 5891 875 6255 897 6489 406 7035 416 5892 375 6256 & C 397 6490 406 7036 416 5893 875 6257 897 6492 B 407 7090 408 5900 376 6258 397	5858	878	6025 & P	387	6340	403	7001	415
5872 878 6050 392 6482 406 7021 416 5873 878 6061 & T 393 6483 & 1 406 7022 416 5880 & 1 874 6250 397 6484 406 7023 416 5881 & 1 874 6251 397 6485 406 7024 416 5882 & 1 874 6252 397 6487 406 7025 416 5883 874 6253 397 6488 406 7026 416 5890 375 6254 & C 397 6489 406 7035 416 5891 375 6255 397 6490 406 7036 416 5892 375 6256 & C 397 6491 A-D 407 7037 416 5893 375 6257 397 6492 B 407 7090 408 5902 375 6258 397 6493 B 407 7092 408 5904 375 6260 & C	5870	87 8	6026	892	6480	406	7002	415
5873 878 6061 & T 893 6483 & 1 406 7022 416 5880 & 1 874 6250 397 6484 406 7023 416 5881 & 1 874 6251 897 6485 406 7024 416 5882 & 1 874 6252 897 6487 406 7025 416 5883 874 6253 897 6488 406 7026 416 5890 875 6254 & C 397 6489 406 7035 416 5891 875 6255 897 6490 406 7036 416 5892 375 6256 & C 397 6491 A-D 407 7037 416 5893 875 6257 897 6492 B 407 7090 408 5900 375 6258 397 6493 B 407 7092 408 5902 875 6259 397 6494 408 7095 420 5904 875 6260 & C	5871	878	6028 L to W	892	6481	406	7003	415
5880 & 1 874 6250 397 6484 406 7023 416 5881 & 1 874 6251 897 6485 406 7024 416 5882 & 1 874 6252 897 6487 406 7025 416 5883 874 6253 897 6488 406 7026 416 5890 875 6254 & C 397 6489 406 7035 416 5891 875 6255 897 6490 406 7036 416 5892 375 6256 & C 397 6491 A-D 407 7037 416 5893 875 6257 897 6492 B 407 7090 408 5900 375 6258 397 6493 B 407 7092 408 5902 875 6259 397 6494 408 7095 420 5904 875 6260 & C 399 6495 & B 408 7098 420 5910 376 6261	5872	873	6050	892	6482	406	7021	416
5881 & 1/2 874 6251 897 6485 406 7024 416 5882 & 1/2 874 6252 897 6487 406 7025 416 5883 874 6253 897 6488 406 7026 416 5890 875 6254 & C 397 6489 406 7035 416 5891 875 6255 897 6490 406 7036 416 5892 375 6256 & C 397 6491 A-D 407 7037 416 5893 875 6257 897 6492 B 407 7090 408 5900 375 6258 397 6493 B 407 7092 408 5902 875 6259 397 6494 408 7095 420 5904 875 6260 & C 399 6495 & B 408 7098 420 5910 376 6261 399 6496 407 7152 D to TM 421 6915 876 6262 to \$ 399 6497 407 7155 421	5873	878	6061 & T	893	6483 &-1	406	702 2	416
5882 & 1 874 6252 897 6487 406 7025 416 5883 874 6253 897 6488 406 7026 416 5890 875 6254 & C 397 6489 406 7035 416 5891 875 6255 897 6490 406 7036 416 5892 375 6256 & C 397 6491 A-D 407 7037 416 5893 875 6257 897 6492 B 407 7090 408 5900 375 6258 397 6493 B 407 7092 408 5902 875 6259 397 6494 408 7095 420 5904 875 6260 & C 399 6495 & B 408 7098 420 5910 376 6261 399 6496 407 7152 D to TM 421 6915 876 6262 to \$ 399 6497 407 7155 421	5880 & 🗼	874	6250	397	6484	406	7023	416
5883 874 6253 897 6488 406 7026 416 5890 875 6254 & C 397 6489 406 7035 416 5891 875 6255 897 6490 406 7036 416 5892 375 6256 & C 397 6491 A-D 407 7037 416 5893 875 6257 897 6492 B 407 7090 408 5900 375 6258 397 6493 B 407 7092 408 5902 875 6259 397 6494 408 7095 420 5904 875 6260 & C 399 6495 & B 408 7098 420 5910 376 6261 399 6496 407 7152 D to TM 421 6915 876 6262 to \$ 399 6497 407 7155 421	5881 & 🗼	874	6251	897	6485	406	7024	416
5890 875 6254 & C 397 6489 406 7035 416 5891 875 6255 897 6490 406 7036 416 5892 875 6256 & C 397 6491 A-D 407 7037 416 5893 875 6257 897 6492 B 407 7090 408 5900 375 6258 397 6493 B 407 7092 408 5902 875 6259 397 6494 408 7095 420 5904 875 6260 & C 399 6495 & B 408 7098 420 5910 376 6261 399 6496 407 7152 D to TM 421 6915 876 6262 to \$ 399 6497 407 7155 421	5882 🍇 💃	874	6252	897	6487	406	7025	416
5891 875 6255 897 6490 406 7036 416 5892 875 6256 & C 897 6491 A-D 407 7037 416 5893 875 6257 897 6492 B 407 7090 408 5900 375 6258 897 6493 B 407 7092 408 5902 875 6259 897 6494 408 7095 420 5904 875 6260 & C 899 6495 & B 408 7098 420 5910 376 6261 899 6496 407 7152 D to TM 421 6915 876 6262 to \$ 399 6497 407 7155 421	5883	874	6253	897	6 488	406	7026	416
5892 375 6256 & C 397 6491 A-D 407 7037 416 5893 875 6257 897 6492 B 407 7090 408 5900 375 6258 897 6493 B 407 7092 408 5902 875 6259 397 6494 408 7095 420 5904 875 6260 & C 399 6495 & B 408 7098 420 5910 376 6261 399 6496 407 7152 D to TM 421 6915 876 6262 to \$ 399 6497 407 7155 421	5890		6254 & C	397	6489	406	7035	416
5893 875 6257 897 6492 B 407 7090 408 5900 375 6258 897 6493 B 407 7092 408 5902 875 6259 397 6494 408 7095 420 5904 875 6260 & C 399 6495 & B 408 7098 420 5910 376 6261 399 6496 407 7152 D to TM 421 5915 876 6262 to \$ 399 6497 407 7155 421	5891	875	6255	897	6490	406	7036	416
5900 375 6258 897 6493 B 407 7092 408 5902 875 6259 897 6494 408 7095 420 5904 875 6260 & C 899 6495 & B 408 7098 420 5910 376 6261 899 6496 407 7152 D to TM 421 5915 876 6262 to \$ 399 6497 407 7155 421								416
5902 875 6259 897 6494 408 7095 420 5904 875 6260 & C 899 6495 & B 408 7098 420 5910 376 6261 899 6496 407 7152 D to TM 421 5915 876 6262 to S 399 6497 407 7155 421			6257			407	7090	408
5904 875 6260 & C 899 6495 & B 408 7098 420 5910 376 6261 899 6496 407 7152 D to TM 421 5915 876 6262 to S 399 6497 407 7155 421		- 1				,		408
5910 376 6261 399 6496 407 7152 D to TM 421 5915 876 6262 to \$ 399 6497 407 7155 421						-		420
5915 876 6262 to \$ 399 6497 407 7155 421	5904				6495 & B	4 08	7098	420
								42 1
5916 •376 6263 399 6498 & M 408 7162 421								
	5916	-376	6263	399	6498 & M	408	7162	421

Digitized by GOOGLE



Catalogue	Page	Catalogue	Page	Catalogue	Page	Catalogue	Page
No.	No.	No.	No.	No.	No.	No.	No.
7165	421	7353	429	7460	438	7669 B3 to CM	450
7166	421	7354	429	7461	438	7670	451
7167	421	7355	429	7462	438	7671	451
7172	421	7358	429	7463	438	7672	452
7175	421	7360	432	7464	438	7674	452
7182	428	7362	432	7465	438	7710	453
7185	42 3	7364	439	7480	433	7711	453
7187	423	7365	432	7481	438	7712	453
7188	428		4 31	7482	438	7713	458
7205	42 8	7371	4 31	7490	439	7714	453
7250	424	7372	431	7492	439	7720	458
7251	424		431	7494	439	7721	453
7252	424	7374	4 31	7495	439	7722	458
7253	424	7375	431	7500	439	7723	453
7254	424	7380	432	7502	439	N7729	454
725 5	424		432	7504	439	7760]	454
7262 DP	424	7383	4 30	7505	439	7761 }	4 54
7270	425	7384	430	7510	440	7762	454
7271	425	738 5	4 30	7512	440	776 9	454
727 2	425	73 8 6	43 0		440	7780 A to D	45 5
7274	425	73 8 7	422	7515	440	7781 A to D	4 55
7275	425	7389	422	7600	441	7782 A to C	455
7292	426	7390	438	7601	441	7783 A to D	455
7293	426	7392	4 33		441	7785 A & B	455
7294	426	7401	438	7607	442	7786 A to D	455
7295	426		43 3	7608	443	7809	4 56
7302	427		4 88		442	7810	456
7303	427	7410	4 84	7610 to W	443	7811	456
7304	427	7411	4 34	7612 to W	443	7812	456
7305	427		4 36			7813	456
7322	428		43 6		444	7815	456
7325	428		436	7650 A & B	445	7818	456
7340	429		43 6		446	7819	456
7341	429	7424	436		447	7820	456
7342	429	7425	436		44 8	7825	456
7343	429		487	7661 C & D	44 8	7 84 6	456
7344	429	7441	487	7662 to C	448	7847	456
7345	429	7442	487	7663 C & L	448	7854 & X	456
7350	429	7443	437	7664 B to C	44 9		
73 51	429	7444		7666 B3 to C5	449		
7 352	429	7445	487	7668	44 8	•	



Price-List

APPLYING TO

GENERAL CATALOGUE

36TH EDITION

September 1, 1922.

Prices are Subject to Change Without Notice

KEUFFEL & ESSER CO.

NEW YORK

NOTICE.

The prices in this supplemental price list are Net Cash in New York, Chicago, St. Louis* and are subject to change without notice. For our Branches at San Francisco, Cal., and Montreal, Canada, we issue a separate price list.

In ordering from this Price List, it is necessary to give the number, and in some cases the sub-number, size, color, etc., of material desired.

Remittances can be made either by bank draft, payable to our order, by Cash sent through any of the Express Companies, or by Post-Office or Express Money-Order. If Cash is sent by mail, the letter should be registered.

Remittances in all cases are at the risk of the sender.

New accounts can be opened only with firms rated in the commercial reference books, unless the order is accompanied by other satisfactory references. We mention this because new industrial enterprises, even when very important, are often not listed in the reference books, which causes much delay in obtaining information.

For special goods to be made to order and not listed by us, we invariably require payment when the order is placed.

For goods ordered to be sent by express, the bill to be collected on delivery, a remittance to cover packing and expressage both ways is required with the order. Express-charges for collection will be added to the amount of the bill.

By sending full remittance with the order, buyers will save the charges for collecting the amount of the bill, and will avoid delay in delivery.

For parcel post shipments, postage at the established rates must be added to the price of goods so ordered. Shipments valued over one dollar are insured at the following rates:

8	cents	for a	value	up to				\$ 5.00	
5	**	ıi.	"	from	\$ 5.00	up	to	25.00	
10	66	"	"	44	25 .00	up	to	50.00	
25	"	66	"	"	50.00	up	to	100.00,	etc.

Parcel post matter may be sent C. O. D. on payment of a fee of 10 cents for \$50.00 or less and of 25 cents for a collection of from \$50.00 to \$100.00, in addition to the postage. The amount collected from the addressee includes the fee for the post-office money order, by means of which remittance is made. The C. O. D. fee also covers insurance.

As we use every precaution in packing goods, no allowance can be made if goods be damaged in direct shipment or in enclosure, through other houses.

Boxes, which may be required for packing, will be charged at cost.

Should any of our goods not prove satisfactory, we solicit prompt information; any complaints shall have our careful attention, as we aim to satisfy our patrons in every respect. In order to maintain the reputation we are now enjoying.

*The prices of some of the more bulky or heavy goods are slightly higher at our Branches than in New York, on account of the very high transportation charges. Such exceptions are mentioned in this catalogue.

Digitized by Google

IMPORTANT NOTICE REGARDING OWNERSHIP OF GOODS IN TRANSIT.

There appears to be a misunderstanding on the part of some buyers in regard to the ownership of goods which are in transit between buyer and seller.

In order to avoid any misunderstanding, we would state, that when goods are sold f. o. b. shipping point the title passes to the consignee, and the consignor's responsibility for delivery or damage ceases as soon as the latter obtains a receipt from the Transportation Company. The goods, therefore, should be paid for in accordance with agreed terms, even though they have not reached their destination, responsibility for their non-delivery rests with the Transportation Companies. Claims against these Companies must be made by the consignee.

When requested we will furnish any necessary documents for making these claims. The Express and Freight Companies limit to four months the period within which claims for non-delivery must be made, and this period dates from the time delivery should, in the ordinary course of transit, have been made. In the case of partial loss, damage, or shortage, in shipment by express, claims must be made within thirty days from delivery. The fact that notice has been given to the Transportation Company that the goods have not been delivered, and that a request has been made to trace them, does not serve to extend the period within which claims for damage or loss may be made.

	Page 1.	Page 3.		
Dı	rawing Papers in Sheets	K & E Bond Paper		
	Whatman's	ream quire		
	ream quire shee	16. Royal \$19.15 \$1.10		
۱.	Cap\$18.80 \$1.00 \$.0			
	Demy 31.35 1.70 .0	DLI FILE FOOF COO		
	Medium . 44.20 2.40 .1			
	Royal 57.20 3.15 .1 Sup. R'y'l. 67.60 3.70 .1	1 460 1.		
	Imperial . 100.25 5.50 .2			
	Atlas134.60 7.40 .3			
	Dbl. Ele. 185.15 10.15 .4			
1 A.	Imperial . 114.40 6.25 .3	D		
	Atlas149.50 8.20 .4	1 Medium 3.80		
	Dbl. Ele205.75 11.30 .5	Royal 4.75		
2.	Royal 57.20 3.15 .1	Imperial 8.75 5 17-3. Pat. Off 2.20		
	Imperial . 100.25 5.50 .2			
	Dbl. Ele. 185.15 10.15 .4	7 Demy 4.00		
3.	Imperial . 194.90 10.70 .5	3.5 1		
٠.	Dbl. Ele291.50 16.00 .8	$\overline{0}$ Royal		
		Imperial		
	Page 2.	17-4 Cap 3.50 Demv 5.50		
	Universal	Demy 5.50 Medium 7.75		
4.	ream quire Cap 7.50 .45	Royal		
4.	Demy 10.00 .55	Imperial 17.50		
	Medium 12.00 .70	17 P. Pat. Off 2.50		
	Royal 17.50 1 00	17 PL. Pat. Off 1.70		
	Imperial 31.00 1.80	Mounting Board		
	Dbl. Elepht 50.00 2.90	doz. sheet		
	Normal	26. 22×28 4 ply 1.60 .20		
5.	Royal 33.00 1.90	6 " 2.00 .25		
	Imperial 48.00 2.75	8 " 2.50 .30 10 " 3.10 .35		
	Dbl. Royal 62.00 3.60 Dbl. Ele. 78.00 4.50	$30 \times 40 10 $ $3.10 .35 $ $.75 $		
_	Selecta	Rubber Cloth yard \$1.75		
7.	Royal 55.00 3.10 Imperial. 79.00 4.50	20.		
	Imperial. 79.00 4.50 Dbl. Royal 103.00 5.90	Binding Strips box		
	Dbl. Ele. 130.00 7.50	31		
	Page 3.	Page 5.		
	Paragon	Detail Paper in Rolls		
8.	Royal 53.00 3.00	Smooth Manila		
٠.	Imperial. 77.00 4.40	40-1 P.		
	Duplex	40-2 P		
10		40–3 P.		
10.	Royal 23.50 1.35 Imperial 33.00 1.90	50 yds.		
	Dbl. Royal 43.50 2.50	40-1 X.36 in \$ 7.75		
	Dbl. Elepht 54.00 3.10	40 in 8.50		
	K & E Ledger	48 in 10.10 54 in 11.50		
15.	Demy 17.50 1.00	40-2 X.36 in. 9.50		
	Medium 21.50 1.25	40 in 10.50		
	Royal 24.00 1.40	48 in 12.70		
	Dbl. Royal 45.00 2.60	54 in		
I5}.	Demy 11.80 .70	40-3 X. 36 in		
	Medium 14 50 .85 Royal 16.00 .95	40 in 13.00 48 in 15.50		
	Royal 16.00 .95 Dbl. Royal 30.00 1.75	54 in		

^{*}will be discontinued when stock is exhausted ‡For description of the article see pages 41 to 64 of this price list

	Page 5.		_	Page 9.
		100 yds.	1	Orawing Papers in Rolls
40-IX	X.36 in	\$14.4 0	ĺ	Duplex pound
	40 in	15.75	50P.	30 to 62 in
	48 in	18.70		10 yds. yard
	54 in	21.25	50.	30 in \$1.30 \$.15
40-2X	X. 36 in	17.75		36 in 1.50 .17
	40 in	19.50		42 in 1.90 .22
	48 in	23.50		56 in 2.40 .30
	54 in	26.30		62 in 2.80 .35
40-3X	X.36 in	21.70		50 yds.
	40 in	24.20	50X.	30 in 5.75
	48 in	28.80	00000	36 in 6.50
	54 in	32.75	1	42 in 8.25
	.			56 in 10.50
	Detail Tissue	1		62 in 12.25
		50 yds.		Page 10.
N 46.	36 in	1.90		Universal
	42 in	2.10		pound
	57 in	2.70	55 P.	36 to 62 in\$.42
	Page 6			10 yds. yard
	Page 6.		55.	36 in \$2.00 \$.30
	Economy			42 in 2.30 .35
		50 yds.		56 in 3.60 .45
47L.	36 in	3.00		62 in 4.00 .50
••	42 in	3.50		Anvil pound
	60 in	5.0 0	60P.	36 to 62 in \$.65
47.	36 in	3.50	İ	10 yds. yard
	42 in	4.10	60.	36 in \$3.30 \$.40
	60 in	5.7 5		42 in 3.80 .50
		20 yds.		62 in 5.70 .75
47H.	36 in	2.25		_
	42 in.	2.50		Paragon pound
	60 in	3.70	71P.	36 to 58 in \$.75
	Do 7			10 yds. yard
	Page 7.		71.	36 in \$4.60 \$.55
	Simple:			42 in 5.50 .65
	Simplex	pound		58 in 7.50 .90
AQI D		\$.22	1	Page 11.
		.22	1	pound
		.22	72P.	58 in
401 .		50 yds.		10 yds. yard
48LX.	36 in	3.00	72.	58 in 9.40 1.15
	42 in	3.60	l	pound
48 X.	36 in	3.80	75P.	36 to 72 in\$.75
	42 in	4.50	l	10 yds. yard
	48 in	5.30	75.	36 in \$4.60 \$.55
	54 in	6.0 0		42 in 5.50 .65
49 X.	36 in	5.10	İ	58 in 7.50 .90
	42 in	6.00		72 in 9.40 1.15
	48 in	7.00	700	pound
	54 in	8.00	76P.	58 to 72 in\$.75
		100 yds.	76.	10 yds. yard 58 in 9.40 \$1.15
48LX	X36 in	5.50	70.	
	42 in	6.60	1	72 in 12.00 1.40
48 XX	K. 36 in	7.10	005	Selecta pound
	42 in	8.20	80P.	58 in
	48 in	9.60	00	10 yds. yard
40 757	54 in	11.00	80.	58 in 7.50 \$.90
49 XX	K.36 in	9.30	015 4	pound 9 75
	42 in	11.00	81P.‡	58 in \$.75
	48 in	12.50	01 4	10 yds. yard
	54 in	14.00	81.‡	58 in 7.10 \$.90

	Page 12.	Page 15.
	Mounted Drawing Papers	Tracing Cloth
	Universal	Excelsior roll yard
	10 yds. yard	150. 30 in\$22.80 \$1.15
100.	36 in\$13.50 \$1.65	36 in
	42 in 16.00 1.95	42 in 30.40 1.60
	56 in	Imperial
	62 in 26.50 3.30	156. 24 in
	Duplex	30 in
	10 yds. yard	38 in 26.40 1.35
103.	36 in\$13.50 \$1.65	42 in 29.15 1.50
	42 in 16.00 1.95	48 in 36.45 2.00
	56 in 24.00 3.00	54 in 43.65 2.40
	62 in 26.50 3.30	Venus
	Anvil	157. 30 in 18.60 .95
	10 yds. yard	36 in
105.	36 in\$14.00 \$1.70	42 in 26.10 1.30
100.	42 in	l
	62 in 28.00 3.50	Arkwright roll \$20.00
		36 in
	Page 13.	42 in 28.00
	_	Pencil Cloth
	Paragon	Albanene roll
	10 yds. yard	168. 30 in
111.	36 in\$16.00 \$1.95	38 in 17.50
	42 in 19.50 2.35	Page 16.
	58 in 28.00 3.50	Pounce each
112.	58 in	166
115.	36 in 16.00 1.95 42 in 19.50 2.35	Inkoff per outfit
	58 in 28.00 3.50	3016\$.35
	72 in 35.00 4.40	Tracing Papers
116.	58 in 31.00 3.90	Vegetable quire
	72 in 40.00 5.00	170. Cap \$1.80
	. .	Demy 2.60
	Selecta	Royal
118.	58 in\$31.00 \$3.90	Dbl. Elepht 22.00
110.	00 III	Page 17.
	Page 14.	Parchment 20 yds.
	Unchangeable Board	190. 39 in\$7.20
	sheet	191. 39 in
125.	Royal \$2.10	Abacus 10 yds. 192. 42 in \$3.00
	Imperial 3.00	192. 42 in\$3.00
	Dbl. Elepht 4.80	Colonna
	Whatman's, mounted	20 yds.
130.	Royal \$.60	N194. 30 in
	Imperial	36 in
	Dbl. Elepht 1.60	
	Paragon, mounted	ream quire N194. Royal\$30.00 \$1.75
135.	Royal \$.70	Imperial 43.50 2.50
. 501	Imperial 1.00	Dbl. Royal 54.00 3.10
	Dbl. Elepht 1.60	20 yds
	Antiquarian 2.70	N195. 30 in \$3.60
	Paragon, dbl. mounted	36 in 4.00
127		42 in 4.40
137.	Royal	NICE Pouch 22.00 9.00
	Imperial 2.00 Dbl. Elepht 3.20	N195. Royal33.00 2.00
	Antiquarian 5.40	Imperial 48.00 2.80 Dbl. Royal 60.00 3.50
		1 1701. 140yat00.00 3.00

	Page 18.	Page 20.
N196.	Ionic 20 yds. 30 in. \$3.20 36 in. 3.60 42 in. 4.00	219 X. 24 in. \$1.60 30 in. 1.65 36 in. 1.80 42 in. 2.00
N196.	ream quire Royal	Page 21. Photo-Printing Papers and Cloth
N197.	20 yds. 30 in. 3.60 36 in. 4.00 42 in. 4.40	Helios roll 220. 30 in 1.35 36 in
N197.	Royal 33.00 2.00 Imperial 48.00 2.80 Dbl. Royal 60.00 3.50	42 in. 1.60 54 in. 2.25 220 X. 30 in. 5.40 36 in. 6.30
200.	Doric. 20 yds. 42 in	42 in
201 L.	Ecco. 50 yds. 36 in. \$3.00 42 in. 3.50 60 in. 5.00	222. 30 in. 1.15 36 in. 1.35 42 in. 1.60 54 in. 2.25
201.	36 in. 3.50 42 in. 4.10 60 in. 5.75	222 X. 30 in. 5.40 36 in. 6.30 42 in. 7.45 54 in. 10.50
202.	Alba 20 yds. 42 in	Page 22. Columbia
202X.	50 yds. 42 in. 6.25 57 in. 8.25	224 L. 24 in
204.	Lotus 20 yds. 42 in 2.25 ream quire	224 LX.24 in
204.	27 x 40 in\$26.40 1.50	36 in. 3.40 42 in. 4.10 224. 24 in
206. 206.	Libra 20 yds. 42 in 2.55 ream quire 19 x 24 in 12.75 .75	30 in
208.	19 x 24 in 12.75 .75 27 x 40 in 30.00 1.75 Banknote 20 yds. 36 in 1.90	54 in
200.	42 in 2.40	36 in
218 C. F.		224 H. 30 in
H G		224 HX.30 in. 4.45 36 in. 5.15 42 in. 6.10
219.	Tubes each 24 in. 1.35 30 in. 1.40 36 in. 1.50 42 in. 1.60	54 in. 8.25 225. 30 in 95 36 in. 1.15 42 in. 1.40 54 in. 1.75

	Page 22. roll	1	Page 24.
225 X.	30 in\$4.40		
	36 in 5.30	229 S.	Fixing Salt each
	42 in 6.45	229 3.	4 oz\$.15
	54 in 8.15	i	8 oz
		1	16 oz
	Page 23.	ļ	Page 25.
	Columbia Cloth	ì	Helios roll
228 L.		230.	30 in\$3.95
	36 in 8.00	200.	36 in 4.55
	42 in 9.80	l	
222I Y	. 30 in	1	42 in 5.40
LEULIN	36 in	235.	54 in 7.90
	42 in	230.	30 in 2.95
228.	30 in 6.00	ł	36 in 3.55
220.	86 in 6.25	ł	42 in
		ŀ	54 in 5.75
•			D1
228 X.	54 in	000	Parchmine
440 A.		23 2.	30 in\$3.95
	86 in		36 in 4.55
	42 in	}	42 in 5.40
	54 in 67.50		54 in 7.90
	1 D1 1 1 . D		Columbia
U	mbra Blackprint Paper	234.	
000	3*	234.	24 in\$2.50
226.	discontinued	ŀ	80 in 2.85
227.	30 in 1.90	İ	36 in 3.15
	36 in		42 in 3.95
	42 in 2.60		54 in 5.85
		234 L.	24 in 1.85
	Page 24.		30 in 2.10
	Maduro		86 in 2.40
229 T.	30 in \$ 1.50		42 in 8.00
	36 in 1.75	234 H.	30 in 3.60
	42 in 2.10	ĺ	36 in 4.15
	54 in 3.20		42 in 5.00
229 TX	.30 in 7.15	ļ	54 in 6.75
	36 in 8.35	f	Columbia Cloth
	42 in 10.00	238.	80 in\$5.25
	54 in 15.25		36 in 5.75
229 M.	30 in 1.60		42 in 7.00
	36 in 1.90		54 in
	42 in 2.25	238 L.	80 in 7.25
	54 in		36 in 7.75
229MX	K.30 in 7.65		
	36 in 9.10		42 in 9.25
	42 in 10.75		Page 26.
	54 in 16.25	i	Fancian Plats
	01 III 10.20	1	Erasing Fluid
	Maduro Cloth	040 337	each
229 CI	.30 in\$ 9.00	240 W,	, R, Y, M\$.30
LLU CL	'36 in 9.50		White Crayons
	42 in	l	
229 CT	X.30 in	040	gross doz. each
LLGCL	36 in	243.	\$ 9.00 .90 .10
		١.	Drint Hangers
229 C.	42 in 48.00	249-4.	Print Hangers each
228 C.	30 in 6.75		\$2.50
	86 in 7.40	5.	5.00
	42 in 9.00	6.	
000 07-	54 in 17.00	7.	7.75
229CX	.30 in	8.	 9.00
	36 in 31.00		
	42 in 37.50		Spring Clips doz.
	54 in 73.00	249-3.	

Page 27.		Page 31. roll	yard
Standard Profile and Cross So	ection	305 G & R \$22.00	1.35
Papers and Cloths.		306 G & R 15.00	.40
<u>=</u>	, .	307 R 6.50	.20
quire 250 G & R \$ 9.00	sheet	307 R	.30 2.10
250 G & R \$ 9.00	.45	308 R	1.35
roll	yard	309 R	2.20
253 G & R 8.00	.25	quire	sheet
254 G & R 6.50	.20	310 G, R, B 5.00	.25
255 G & R 22.00	1.35	311 R 5.00	.25
257 R 6.50 257½ R 5.50	.20 .15	Page 32. quire	sheet .25
258 R.	1.35	320 G, R, B \$ 5.00 321 R 5.00	.25 .25
258 R	1.10	324 3.60	.20
259 G & R 20.00	1.20	322. 5.00	.25
Page 28.		roll 326 R	yard
quire	sheet	326 R	.25
260 G & R\$ 9.00	.45	326 D 12.00	.30
roll 263 G & R 8.00	yard .25	Page 33. ream 330\$30.00	quire 1.75
264 G & R 6.50	.20	331	1.75
265 G & R 22.00	1.35	332	1.75
267 R. 6.50	.20	333.	1.75
267½ R 5.50	.15	Pages 34 & 35.	
268 R.	$1.35 \\ 1.20$	mille	hund.
	sheet	334 A, AR \$ 9.50	1.10
270 G & R 9.00 Page 29.	.45	334 AT.‡	8.00 1.45
Page 29.		334 C, CR 12.50	1.45
roll	yard	334 CT.‡	14.00
253 HG & HR\$ 8.00 254 HR 6.50	.25 .20	334 D. 15.00	1.75
257 HR 6.50	.20	334 DB.‡ 15.00	1.75
257 HR 5.50	.15	334 E, ER 26.50	3.00 26.00
258 HR.	1.35	334 ET.‡ 31.00	3.60
258½ HR 18.00	1.10	22	yard
263 HG & HR. 8.00 267 HR. 6.50	.25 .20	334½ 6.50 hun'd doz.	.20
268 HR	1.35	hun'd doz.	sheet
Page 30.		335 3.75	.40
quire	sheet	336\$ 7.50 1.00	.10 .10
280 G, R, B\$ 5.00	.25	1 336 P 3 40	.35
281 R 5.00 roll	.25 yard	Page 36.	
282	.35	337.	.05
2821	.25	337 L	.08
		337-1	.05 .08
283 G & R 8.00	.25	337-2	.04
285 G & R.	$1.35 \\ .20$	337-2 L	.07
288 R 23.50	1.35	337-3block	.75
289 G & R 20.00	1.20	hund.	
quire	sheet	342 A. 1.50 342 B. 2.75	.20 .40
290 G, R, B 5.00	.25	342 B 2.75 342 C 4.00	.60
291 R 5.00 roll	.25 yard		pad
293 G & R 8.00	.25	342 AP	.70
293 G & R 8.00 Page 31.		342 BP	1.20
quire	sheet	342 CP	1.80
300 G, R, B 5.00	.25	Page 37.	4
301 R 5.00 roll	.25 yard	. hund. 343A 2.10	doz. .30
303 G & R 8.00	.25	343B. 1.80	.25
		,	

Federal Aid Sheets		
Add A		
Pages 38 & 39	344 A\$ 3.00 \$.44	Engineer's Field Books
Federal Aid Sheets) -
Ade- P.		
348- I P. 8.50 361 S. 13.20 1.1 346- I P. 8.50 363. 14.40 1.2 346- 2 P. 8.50 364. 14.40 1.2 346- 3 P. 8.50 364. 14.40 1.2 346- 4 C. 69.00 370. 12.60 1.1 Standard Blanks. 338-A. 50 370. 12.60 1.1 Set 50 Dozen Sets 5.00 371. 11.40 1.0 Bach 50 40.00 375. 16.80 1.4 338 C, D, F, G, H. 05 16.80 1.4 1.2 Bach .05 376. 20.40 1.7 349 A. \$20 361 SA. 10.20 9 349 B. .03 361 SA. 10.20 9 349 S. .03 361 SA. 10.20 9 349 S. .03 364 A. 11.40 1.0 349 S. .03 364 A. 11.40 1.0 349 S. .03 361 SA. 10.20 9		
346-1 C. 69.00 363. 14.40 1.2 346-2 C. 69.00 364. 14.40 1.2 346-3 P. 8.50 364. 14.40 1.2 346-3 C. 69.00 365. 14.40 1.2 346-4 P. 8.50 366. 13.20 1.1 346-4 C. 69.00 370. 12.60 1.1 338-A. Standard Blanks. 370. 12.60 1.1 338-A. Set .50 7.50 11.40 1.0 Bach .50 7.		
346-2 P. 8.50 346-3 P. 8.50 346-3 C. 69.00 346-4 P. 8.50 346-4 P. 8.50 346-4 C. 69.00 Page 40. 370. 12.60 1.1 Standard Blanks. 370. 12.60 1.1 338-A. 5.0 370. 12.60 1.1 Dozen Sets. 5.00 371. 11.40 1.2 Beach. 5.0 374. 12.60 1.1 Beach. 0.5 375. 14.40 1.2 374. 12.60 1.1 373. 13.80 1.2 374. 12.60 1.1 374. 12.60 1.1 38 C. D. F. G. H. 20.0 375. 14.40 1.2 40 Dozen. 50 376. 20.40 1.7 38 S. A. 10.20 9. 375. 14.40 1.2 349 A. 3.20 360 A. 11.40 1.0 349 D. 0.3 361 SA. 10.20 9 349 E.		
346-2 C. 69.00 Pages 46 & 47. 346-3 C. 69.00 366. 13.20 1.2 346-4 P. 8.50 370. 12.60 1.1 346-4 C. Page 40. 371. 11.40 1.0 338-A. Set .50 Dozen Sets. 5.00 1.1 373. 13.80 1.25 38 C. D. F. G. H. .50 20.40 375. 16.80 1.4 1.2 Bach .05 375. 16.80 1.4 1.2 376. 20.40 1.7 Bach .05 376. 20.40 1.7 376. 20.40 1.7 349 A. \$.20 361. 385. 20.40 1.7 349 B. .03 361. 10.20 9 349 S. .03 361. 10.20 9 349 S. .03 364. 11.40 1.0 349 S. .03 364. 11.40 1.0 349 S. .03 364. 11.40 1.0 349 S. .03 364. <		
346-3 P. 8.50 346-3 C. 69.00 346-4 P. 8.50 346-4 C. 69.00 Page 40. 370. 12.60 1.1 338-A. 5et 50 371. 11.40 1.0 Dozen Sets 5.00 Hundred Sets 40.00 375. 16.80 1.4 338 C, D, F, G, H. 20 375. 16.80 1.4 Each .05 0.02en .50 380. 16.80 1.4 349 Each 1.15 375. 16.80 1.4 1.2 349 A. \$.20 366 A. 11.40 1.0 375. 16.80 1.4 1.2 375. 16.80 1.4 1.2 375. 16.80 1.4 1.2 375. 16.80 1.4 1.2 375. 16.80 1.4 1.2 375. 16.80 1.4 1.2 375. 16.80 1.4 1.2 375. 16.80 1.4 1.2 376. 20.40 1.7 1.7 1.7 1.2 2.6 386. 1.2 3.2		
346-3 C. 69,00 366. 14,40 1.2 1.1 346-4 P. 8.50 366. 13.20 1.1 370. 12.60 1.1 371. 11.40 1.0 373. 13.80 1.2 374. 12.60 1.1 373. 13.80 1.2 374. 12.60 1.1 373. 13.80 1.2 375. 16.80 1.4 376. 20.40 1.7 376. 20.40		1 42 5 40 42 41.
346-4 P.		
Page 40.) 366
Page 40. Standard Blanks. 373. 11.40 1.20 1.10	346-4 C. 69.00	370 12.60 1.10
Standard Blanks Set		3/1
Set		
Dozen Sets. 5.00 Hundred Sets 40.00 375 S. 14.40 1.21 376. 20.40 1.71 376. 20.40 1.71 380. 16.80 1.41 376. 20.40 1.71 380. 16.80 1.41 385. 20.40 1.71 380. 16.80 1.41 385. 20.40 1.71 389. 365. 20.40 1.71 389. 365. 20.40 1.71 389. 365. 20.40 1.71 389. 365. 20.40 1.71 389. 365. 20.40 1.71 389. 366. 385. 20.40 376. 385. 385. 385. 385. 385. 385. 385. 386. 385. 386. 385. 386. 385. 386. 385. 386. 385. 386. 385. 386. 385. 386. 385. 386. 385. 386. 385. 386. 385. 386. 385. 386. 385. 386. 385. 386. 38		374.
Dozen Sets. 5.00 Hundred Sets 40.00 375 S. 14.40 1.21 376. 20.40 1.71 376. 20.40 1.71 380. 16.80 1.41 376. 20.40 1.71 380. 16.80 1.41 385. 20.40 1.71 380. 16.80 1.41 385. 20.40 1.71 389. 365. 20.40 1.71 389. 365. 20.40 1.71 389. 365. 20.40 1.71 389. 365. 20.40 1.71 389. 365. 20.40 1.71 389. 366. 385. 20.40 376. 385. 385. 385. 385. 385. 385. 385. 386. 385. 386. 385. 386. 385. 386. 385. 386. 385. 386. 385. 386. 385. 386. 385. 386. 385. 386. 385. 386. 385. 386. 385. 386. 385. 386. 385. 386. 38	Set	Pages 48 & 49.
Hundred Sets	Dozen Sets 5.00	1
338 C, D, F, G, H. Each	Hundred Sets 40.00	
Each	338 C, D, F, G, H.	
Dozen		. 1 ===
Hundred 4.00 1.15 Standard Documents each 349 A.	Dozen	205 20 40 175
Standard Documents.)
Standard Documents. each 360 A.		Page 50.
349 A. \$.20 349 B. .03 349 C. .04 349 D. .03 349 E. .03 349 S. .03 340 S. .04 340 S. .00 341 I. .00 341 J. .00 341 J. .00 341 J. .00 341 J. .00 341 J. .00 341 J. .00 341 J. .00 357 A. .00 357 A. .00 357 A. .00 357 B. .75 358 A. .125 358 B. .125 358 B. .125 358 B. .125 358 C. .125 350. .12 \$5.25 .750 50 .12.00 100 .21.00 100 .21.00 100 .21.00 100 .21.00 100 .21.00 100 .21.00		doz, each
349 B.		
349 C. .04 363 A. 11.40 1.00 349 D. .03 364 A. 11.40 1.00 349 E. .03 365 A. 11.40 1.00 349 S. .03 366 A. 10.20 .90 340 .50 370 A. 9.60 .81 341 I. 3.30 373 A. 10.80 .94 341 J. 2.25 375 A. 10.80 .94 341 I. 4.25 375 A. 10.80 .94 341 I. 2.25 375 A. 10.80 .94 341 I. 2.25 375 A. 10.80 .94 374 A. 9.60 .81 375 A. 10.80 .94 375 A. 11.40 1.00 375 A. 13.20 1.11 375 A. 15.60 1.31 385 A. 15.60 1.31 385 A. 15.60 1.33 385 A. 15.60 1.31 385 A. 15.60 1.50 371 D. 18.00 1.50) 301 A 10.20
349 D. .03 364 A. 11.40 1.00 349 E. .03 365 A. 11.40 1.00 349 S. .30 366 A. 11.40 1.00 340 .50 370 A. 9.60 .81 341 I. 3.30 373 A. 10.80 .96 341 I. 4.25 375 SA. 11.40 1.00 357 A. 75 36 A. 13.20 1.11 357 B. .75 380 A. 13.20 1.11 357 B. .75 385 A. 15.60 1.31 358 B. 1.25 363 D. 19.20 1.6 358 B. 1.25 363 D. 19.20 1.6 350. 12. \$5.25 366 D. 18.00 1.5 371 D. 16.20 1.4 374 D. 18.00 1.5 371 D. </th <th></th> <th>301 SA</th>		301 SA
349 E. .03 365 A. 11.40 1.00 349 S. .30 366 A. 10.20 .90 340 .50 .50 370 A. 9.60 .81 341 I. 3.30 373 A. 10.80 .90 341 I. 4.25 375 SA. 11.40 1.00 357 A. .75 380 A. 13.20 1.1 357 B. .75 380 A. 13.20 1.1 358 A. 1.25 385 A. 15.60 1.3 358 B. 1.25 363 D. 19.20 1.6 358 B. 1.25 363 D. 19.20 1.6 358 C. 1.20 366 D. 18.00 1.5 371 D. 16.20 1.4 374 D. 18.00 1.5 <t< th=""><th></th><th>303 A</th></t<>		303 A
Page 41. 366 A. 10.20 99) 304 A
Page 41. 3.40 3.50 3.70 A 9.60 3.81 3.41 3.1 3.30 3.41 3.1 3.30 3.41 3.1 3.30 3.41 3.1 3.20 3.41 3.41 3.22 3.41 3.41 3.22 3.41 3.41 3.22 3.41		1 300 A
340	Page 41.	300 A
34 1 1 3.30 373 A 10.80 .94		
Page 42. 374 A 9.60 88		
Page 42. 341 I		l l
341 4.25 357 A 2.25 357 B .75 358 A 1.25 358 B 1.25 358 C 1.25 Page 43. Profile and Cross Section Books and Blocks 850. 12 25 7.50 50 12.00 100 21.00 351 12 50 12.00 100 21.00 100 21.00 351 M 25 50 7.50 50 7.50 100 21.00 351 M 25 50 7.50 50 7.50 100 21.00 351 M 25 50 7.50 50 7.50 50 7.50 50 7.50 50 7.50 7.50 7.50 80 7.50 80 7.50 80 7.50 80 <t< th=""><th>Page 42.</th><th>375 SA 11 40 1 00</th></t<>	Page 42.	375 SA 11 40 1 00
341. 2.25 357 A	341 I. 4.26) 375 A 13 20 1 15
357 A		376 A 15 60 1.35
357 B		380 A 13.20 1.15
357 C		385 A 15 60 1 35
358 B. 1.25 358 C. 1.25 Page 43. Profile and Cross Section Books and Blocks each 350. 12 25 7.50 50 12.00 100 21.00 351. 12 50 12.00 50 12.00 100 21.00 351 M. 25 50 7.50 100 21.00 N363 L. .50 N366 L. .50 N371 L. .50 N371 L. .50 N374 L. .50 N374 L. .50 N374 L. .50 N374 L. .50 N374 L. .50 N374 L. .50 N374 L. .50 N374 L. .50 N374 L. .50 N374 L. .50 N374 L. .50 N374 L. .50 N374 L. .50 N374 L.)
Table Tabl		301 D 10.00 1.00
Page 43. Profile and Cross Section Books and Blocks each 350. 12		303 D
Profile and Cross Section Books and Blocks 374 D. 18.00 1.50 350. 12 \$5.25 Page 51. 25 7.50 389. 2.44 350. 12.00 390. 2.44 351. 12 5.25 Set 25 7.50 N361 L. .56 50 12.00 N363 L. .50 351 M. 25 5.25 N371 L. .50 50 7.50 N374 L. .56 N374 L. .56 .50 N374 L. .56		300 D 10.00 1.00
Books and Blocks 25 7.50 25 7.50 100 21.00 351. 12 25 7.50 100 21.00 351. 12 25 7.50 50 12.00 100 21.00 351 M. 25 50 7.50 50 7.50 N366 L. .50 N371 L. .50 100 12.00 N374 L. .50 N374 L. .50 N374 L. .50 N374 L. .50		
each 25 Page 51. 350. 12 \$5.25 25 7.50 50. 12.00 12.00 100. 21.00 390. 2.40 351. 12 5.25 25 7.50 50. 12.00 N361 L. 55 50. 12.00 N363 L. 55 100 21.00 N366 L. 55 5.25 N371 L. 55 5.0 100 12.00 N374 L. 55 5.0 N374 L. 55 5.0 100 12.00		374 D 18.00 1.55
350. 12. \$5.25 eacl 25. 7.50 389. 2.44 50. 12.00 390. 2.44 351. 12. 5.25 set 25. 7.50 N361 L. .50 50. 12.00 N363 L. .55 100. 21.00 N366 L. .56 351 M. 25. 5.25 N371 L. .50 50. 7.50 N374 L. .50 100. 12.00 N374 L. .50		Dama 51
25 7.50 50 12.00 100 21.00 351. 12 25 7.50 50 12.00 100 21.00 N361 L. .5 50 12.00 100 21.00 N366 L. .5 N371 L. .5 50 7.50 N374 L. .5 N374 L. .5		
50. 12.00 100. 21.00 351. 12. 25. 7.50 50. 12.00 100. 21.00 N361 L. .50 N366 L. .50 N366 L. .50 N371 L. .50 N374 L. .50 N374 L. .50 N374 L. .50		
100 21.00 351. 12 5.25 25 7.50 N361 L. .5 50 12.00 N363 L. .5 100 21.00 N366 L. .5 351 M. 25 5.25 N371 L. .5 50 7.50 N374 L. .5 100 12.00 12.00		
351. 12. 5.25 set 25. 7.50 N361 L. .56 50. 12.00 N363 L. .50 100. 21.00 N366 L. .50 351 M. 25. 5.25 N371 L. .50 50. 7.50 N374 L. .50 100. 12.00		
25. 7.50 N361 L50 50 12.00 N363 L50 100 21.00 N366 L50 351 M. 25 5.25 N371 L50 50 7.50 N374 L50	351. 12 5.2	
50 12.00 N363 L. .50 100 21.00 N366 L. .50 351 M. 25 5.25 N371 L. .50 50 7.50 N374 L. .50 100 12.00		N NIGOL I EO
100 21.00 N366 L50 351 M. 25 5.25 N371 L50 50 7.50 N374 L50		
351 M. 25		
100 12.00		5 N371 L
100		
	100 12.00	
359 A & B	359 A & B 3.40	.20

Paragon Instruments		Page 65.	
Page 53.		each 504\$ 2.75	case
each	case	506	
601\$ 4.00		Page 66.	
603 H 8.25			\$ 2.00
604 H. 6.50		5091 2.75	φ 4.00
B05 H. 6.25		510	2.25
Page 54.		511	2.20
8.00		514 8.00	
BII H 9.25		Page 67.	
812 10.25			
Page 55.		520	
806 3.25		521	
807 3.50		521 A 1.65	
608 4.50		5211	
6081/2 5.50		521 A 1.80	•
609		522 1.75	
610. 8.25		522 A 1.75	
8.25		523 1.90	
Page 56.		523 A 1.90	
610 H 9.50		5231 2.10	
610 HD 13.50		523 A 2.10	
810 K 9.50		522 K. 3.00	•
Page 57.		522 KA. 3.00	
431 7.50	Q1 75	523 K 8.15	
433 4.25	\$1.75 1.75	523 KA	
435. 12.75	1.75	524 K.	
	1.10	524 KA 8.85	
Page 58.	1 05	Page 68.	
437	1.75	526. 2.00	
439 20.75	2.00	526 A 2.00	
Page 59.		527 2.35	
440		527 A 2.35	
rage ou.	1 75	528. 2.50	
453 4.50 454	$1.75 \\ 1.75$	528 A. 2.50	
454	1.75	530	
4611		530 A 2.50	
4621		535 3.80	
Page 61.		535 A 3.80	
476. 3.00		536 4.50	
477. 3.75		536 A 4.50	
478. 3.50		Page 69.	
Page 62.		537. 2.25	
480. 2.50		537 A 2.25	
481		538 2.40	
482. 3.00		538 A 2.40	
481 K 4.50		539 2.60	
480½		539 A 2.60	
481½ 3 25		Page 70.	
482½ 3.00		543 3.60	
Page 63.		543 A 8.60	
485. 3. <u>00</u>		545	
486		545 A 4.75	
487		551 5.50	
486 K. 5.00		551 A. 5.50	
		556	
Page 64.			
491. 15.00		556 A 1.00	
491 15.00 Page 65.		Page 71.	
491.	2.75	Page 71. 690 1.40	
491	3.00	Page 71. 690 1.40 695 2.00	
491.		Page 71. 690 1.40	

Page 72. each \$2.10	Pages 92 G to 92 P and insert.
Fage 12. each	
558-1	each
EEO A I 9 10	3.55
558 A-I 2.10	N 751\$ 5.30
558–2.	N 759
558 A-2	
	N 759}
558–3.	N 760
558 A-3 2.50	
	N 760} 1.00
559.	N 761 1.70
•••••	
Pages 73 to 85. set	N 761 ½ 1.90
	N 762 1.30
619\$14.25	
621 H	N 762\frac{1}{2} 1.50
	N 765*. N 765\\\\\\\\\\\\\\\\\\\\\\\\\\\\\\\\\\\\
622-I 13.00	
622-2	N 766*. N 766\\\\\\\\\\\\\\\\\\\\\\\\\\\\\\\\\\
	N 767*, N 767 $\frac{1}{2}$
623-1.	
623-IC	N 772
	N 772 1 1.50
623–3.	
623-3C 27.00	N 774 1.10
	N 774\\\ 1.80
624.	
624 C	N 775 1.60
	N7751 2.30
624 H.	
624 HC.	N 777 2.25
	l •••••
624 A	N 780. set 6.40
624 AC	
	N 783 8.15
624 D	N 7834 9.55
	N 784 9.45
624½ C 32.65	N 784 10.85
N625 47.80	
	N 785 11.85
N625 C. 49.30	N785½ 11.85
628.	
	N 786 13.50
628 C.	N 7861 15.25
N630	
	N 786 1 15.90
N630 C 89.00	N 787 14.65
N633	
110001	N 790 7.95
T	N 792 9.30
In sets $624 D$ and $624 \frac{1}{2} D$. with	
485 in place of 480,	
	N 793\frac{1}{2}
400 401,	N 794 11.40
487 " " 482, add \$1.50	
200, 42100	N 794 ½ 13.15
Anchor Instruments.	N 795 14.65
Pages 87 to 89. each	N 795½ 14.35
A 646.	N 796 16.50
A 648 4.00	N 796½ 19.05
A 650	N 797 17.80
A 660 2.25	1
A 661 3.00	Pilot Instruments. Pages 93 to 97.
	1 1100 111001 1110111011 1 1 1 2 1 0 1 0
	946.*\$ 1.15
A 672 1.60	
A 674 1.95	948.*
	950.*
559.	000
	960.* .80 961.* .1.35 962.* .1.20
Pages 90 to 92. set	961.* 1.35
	000 #
A 680 11.00	962.*
A 682.	972.*
	974.*
	9/4
A 684½ 19.40	959.*
	980.* set 5.25
A 685½ 21.90	982.*
A 686 25.00	984.*
Minusa Instruments.	9841.*8.50
Pages 92 G to 92 P and Insert. each	
N 746\$ 1.20	9851.* 9.40
N748 1.85	986.*
	900.
N 750 4.50	986 H.* 10.50

Page 98.	Pages 99 and 100.
Parts for	Cases for Drawing Instruments
Paragon Instruments	992 B\$6.75
Pen, Pencil and Needle points	C 8.60 D 8.30
for Compasses	F10.50
for Beam Compasses 1.50	G
Lengthening Bars for Compasses 1.40	C
Ebony Handles for Drawing	D11.80
Pens	F
Ivory Handles for Drawing Pens .50	996 A
Aluminum Handles for Drawing	B 4.00
Pens	C. 4.20 D. 4.40
Ivory Handles for Bow Instru- ments40	D 4.40 E 4.60
ments	F 4.80
Instruments	G 5.60
Nut and Thread for Bow Instru-	H
ments 460½ to 482½	B 5.00
Thumbscrew with right and left	C 5.80
Thread for Nos. 485 to 48760	D. 5.50 E. 5.80
Screws and Nuts	F 6.00
Shouldered Needles	G. 7.00
Parts for	H. 8.00
	990
Anchor Instruments	Proportional Dividers
Pen Points for Compasses 1.50	each
	1 1000 (-13 1005) 60.75
-	1092. (old 1085)\$3.75
Pencil and Needle points for	1093. (old 1087)4.75
Pencil and Needle points for Compasses	1093. (old 1087)4.75 1094. discontinued
Pencil and Needle points for Compasses	1093. (old 1087)4.75 1094. discontinued Pages 102 to 107. Pantographs
Pencil and Needle points for Compasses	1093. (old 1087)
Pencil and Needle points for Compasses	1093. (old 1087)4.75 1094. discontinued Pages 102 to 107. Pantographs
Pencil and Needle points for Compasses	1093. (old 1087)
Pencil and Needle points for Compasses	1093. (old 1087)
Pencil and Needle points for Compasses	1093. (old 1087)
Pencil and Needle points for Compasses	1093. (old 1087)
Pencil and Needle points for Compasses	1093. (old 1087)
Pencil and Needle points for Compasses	1093. (old 1087)
Pencil and Needle points for Compasses	1093. (old 1087)
Pencil and Needle points for Compasses	1093. (old 1087)
Pencil and Needle points for Compasses	1093. (old 1087)
Pencil and Needle points for Compasses	1093. (old 1087) 4.75 1094. discontinued Pages 102 to 107. Pantographs each 1127. \$125.00 1122. 300.00 1123. 310.00 1124. 320.00 1129. 170.00 1130. 185.00 1131. 200.00 1132. 72.00 1134. 80.00 1144. 3.25 1145. 7.50 1148. 2.00 1149. 1.40
Pencil and Needle points for Compasses	1093. (old 1087)
Pencil and Needle points for Compasses	1093. (old 1087)
Pencil and Needle points for Compasses	1093. (old 1087)
Pencil and Needle points for Compasses	1093. (old 1087)
Pencil and Needle points for Compasses	1093. (old 1087)
Pencil and Needle points for Compasses	1093. (old 1087)

Page 110.	Page 117.	each
Protractors	5	
each	6	
1200\$125.00	8	. 1.25
1210 60.00	10	. 2.25
Page 111.	1869	
1221½	1870.	
1221 M	1871	
1221 T	1872.	
1221 TM 82.00	1873 Page 118.	. 8 .00
1222 \frac{1}{2} \cdot \dots \d	1878	4.00
1222 M 82.25	1293.	
1222 T 33.25	1294.	
1222½ TM 37.25	1295.	
Page 112.	1296.	
1225.	1296 T	
1225 M 17.00	1297	.10
1226 18.75	Page 119.	
1226 M	N 1305	
1227 23.00	1310	60
1227 M	Page 122.	
1226½20.50 1226¼ M	Scales	
1226 M 24.00 1227 M		each
1227 M	1390 P	1.00
	1391 P	1.70
Page 113.		
1228 24.75 1228 M 29.25	1391 PB	
1229	1392 P	
1229 M	1394 P	
N 1234 12.75	1391 PR	
Page 114.	1396 P	1.70
N 1235 9.00	1399 P	1.85
1241 2.50	1400 P	2.70
1242 3.80	1402 P	6.35
1243 4.25	1410 P	1.00
1245 1.75		1.00
1246 2.20	1412 P	
1247 2.90	1413 P	
1248 3.25	1415 P	
1250 4.50	1416 P	
Page 115.	1417 P	1.70 2.00
1252 10.00	Page 124.	2.00
1252 C	1415 PR	1.70
1253. 10.00 1253 C. 1.80	1416 PR	1.70
	1417 PR	
Page 116.	1418 PR	2.00
1258 1.25 1260	1419 P	1.85
1261	1420 P	
1263 1.25	1425 P	1.70
1265	1426 P	1.70
1266	1427 P	
1267	1428 P	2.00
1270	Page 125.	1 00
1271	1460 P	1.00 1.40
1255 2.25	1461 P	
Page 117.	1463 P.	
1866-6	1472 P.	
1867-5	1473 P.	
7	1482 P.	

Page 125.	Page 132.
186\$ 2.40	eac 1624 P
187 3.15	1630 P 2.2
Page 126.	1631 P 3.3
rage 120.	1632 P 6.7
	1633 P 8.6
	1634 P 3.7
3 P	1635 P
	1637 NP 7.50
	1645 P
P	1655 P
P	1665 P 7.5
P 14.40	
P	Page 133.
Page 127.	1620 W 1.9
each	1621 W 3.0
\$.65	1622 W
1.00	1630 W 1.9
R 1.00	1631 W 3.0
1.00	1633 W 8.0
Page 128.	1634 W
1.00	1619 A
1.00 1.65	1619 B
	1619 C
	1619 D
	Page 134.
1.00	1620
1.00	1621. 1.1
1.00	1621 M 1.1
Page 129.	1622 1.1
1.00	1623 8.7
1.00	1630.
1.00	1631. 1.1
1.00	1632 8.7
1.00	1634. 1.5
1.00	Page 135.
1.00	1638 1.2 1637 N 3.3
R 1.00	1645 1.2
Page 130.	1711
	N 1691,3
2.00	Page 136.
	set
	1675 2.0
4 44 1	1676 2.0
	1677 2.0
Page 131.	
set 7.25	eac
	Separate Scales
12.00	1677 T
16.50	1678
7.70	1679
	1689
10.50	Page 137.
18.00	_
Page 132.	Map Measures
each	eac
P 2.25	1692\$ 3.0
	1694 A 3. 0
P	1007 A
P	1694 B

Page 138.	1	Page 142
Extension Measures	- 1	1720
		1721
	each	1722 2.0
699 A		Page 143
B.	1.75	
<u>C.</u>	2.00	Parallel Rules
D.	2.50	1751
61 . 1 . 5 .		1753
Shrinkage Rules		1754
,	2.75	1754 H 62.0
700 .	2.75	1756
7013		1758
02		1759
7023	2.75	Box for 12 in 2.2
704	2.75	18 in 3.5
705		24 in
		1882
Page 139		1884. 18.5
Steel Folding Rules		Page 144
2.00. 1 0.0.0.0		1780
/25.	.50	1782 1.7 1783 1.9
26.	1.00	
1 27.	1.50	1784
²⁵ D	.50	1796 4.8
726 D	1.00	1797 6.5
727 D.	1.50	1798
728	1.50	17001
eather Sheaths	0.5	Pages 145 & 146
or 1725-1726	.05	Xylonite Triangles
or 1727-1728	.05	
Page 140		1855. 4 in
Folding Rules		6 in
doz.	each	8 in
402.		9 in
730–2. \$1.60	.20	10 in
3 2.40	.30	12 in
4. 3.20	.35	14 in
5. 3.95	.40	16 in 2.4
6. 4.75	45	18 in 3.1
	.45	
8 6.35	.60	1855-1 4 in
5 F 3.95	.60 .40	1855-1 4 in
5 F 3.95 6 F 4.75	.60 .40 .45	1855-1 4 in
5 F 3.95 6 F 4.75 4 D 3.20	.60 .40 .45 .35	1855- 4 in
5 F 3.95 6 F 4.75 4 D 3.20 6 D 4.75	.60 .40 .45 .35 .45	1855- 4 in
5 F. 3.95 6 F. 4.75 4 D. 3.20 6 D. 4.75 32-4 M. 3.20	.60 .40 .45 .35 .45	1855- 4 in
5 F. 3.95 6 F. 4.75 4 D. 3.20 6 D. 4.75 32-4 M. 3.20	.60 .40 .45 .35 .45	1855- 4 in.
5 F. 3.95 6 F. 4.75 4 D. 3.20 6 D. 4.75 32-4 M. 3.20 36-3. 3.95	.60 .40 .45 .35 .45	1855- 4 in.
5 F. 3.95 6 F. 4.75 4 D. 3.20 6 D. 4.75 32-4 M. 3.20 36-3. 3.95	.60 .40 .45 .35 .45 .85	1855- 4 in
5 F. 3.95 6 F. 4.75 4 D. 3.20 6 D. 4.75 32-4 M. 3.20 36-3. 3.95 Page 141.	.60 .40 .45 .35 .45 .35 .40	1855- 4 in.
5 F. 3.95 6 F. 4.75 4 D. 3.20 6 D. 4.75 //32-4 M. 3.20 //36-3. 3.95 Page 141. //40-2. 1.75 3. 2.65	.60 .40 .45 .35 .45 .35 .40	1855- 4 in.
5 F. 3.95 6 F. 4.75 4 D. 3.20 6 D. 4.75 32-4 M. 3.20 36-3. 3.95 Page 141. 40-2. 1.75 3. 2.65 4. 3.55	.60 .40 .45 .35 .45 .35 .40	1855- 4 in.
5 F. 3.95 6 F. 4.75 4 D. 3.20 6 D. 4.75 32-4 M. 3.20 36-3. 3.95 Page 141. 40-2. 1.75 3. 2.65 4. 3.55 5. 4.40	.60 .40 .45 .35 .45 .35 .40 .20 .30 .35 .45	1855- 4 in.
5 F. 3.95 6 F. 4.75 4 D. 3.20 6 D. 4.75 732-4 M. 3.20 736-3. 3.95 Page 141. 740-2. 1.75 3. 2.65 4. 3.55 5. 4.40 6. 5.30	.60 .40 .45 .35 .45 .35 .40 .20 .30 .35 .45 .55	1855- 4 in.
5 F. 3.95 6 F. 4.75 4 D. 3.20 6 D. 4.75 (32-4 M. 3.20 (36-3. 3.95 Page 141. (40-2. 1.75 3. 2.65 4. 3.55 5. 4.40 6. 5.30 8 7.05	.60 .40 .45 .35 .45 .35 .40 .20 .30 .35 .45	1855- 4 in.
5 F. 3.95 6 F. 4.75 4 D. 3.20 6 D. 4.75 732-4 M. 3.20 736-3. 3.95 Page 141. 740-2. 1.75 3. 2.65 4. 3.55 5. 4.40 6. 5.30 8 7.05 4 D. 3.55	.60 .40 .45 .35 .45 .35 .40 .20 .30 .35 .45 .55	1855- 4 in.
5 F. 3.95 6 F. 4.75 4 D. 3.20 6 D. 4.75 //32-4 M. 3.20 //36-3. 3.95 Page 141. //40-2. 1.75 3. 2.65 4. 3.55 5. 4.40 6. 5.30 8 7.05 4 D 3.55 6 D 5.30	.60 .40 .45 .35 .45 .35 .40 .20 .30 .35 .45 .55 .70	1855- 4 in.
5 F. 3.95 6 F. 4.75 4 D. 3.20 6 D. 4.75 /32-4 M. 3.20 /36-3. 3.95 Page 141. /40-2. 1.75 3. 2.65 4. 3.55 5. 4.40 6. 5.30 8. 7.05 4 D 3.55 6 D 5.30 /42-4 M. 3.55	.60 .40 .45 .35 .45 .85 .40 .20 .30 .35 .45 .55	1855- 4 in.
5 F. 3.95 6 F. 4.75 4 D. 3.20 6 D. 4.75 732-4 M. 3.20 736-3. 3.95 Page 141. 740-2. 1.75 3. 2.65 4. 3.55 5. 4.40 6. 5.30 8. 7.05 4 D. 3.55 6 D. 5.30	.60 .40 .45 .35 .45 .85 .40 .20 .30 .35 .45 .55	1855- 4 in

Page 146.	Page 149.
Wood Triangles each	Mech. Curves
2110	set
.40	1863.
.50	
2113	Pages 150 & 151.
2120	
.122	Xylonite Ship Curves
.60	eacl
130	32
131	33 1 .5
133	34
.40	35
2141	87 1.50
21 42.	88 1.50
	89
Page 147.	40
<u></u> _	42
Ellipses	4 3 1.5 6
each 861\$ 2.40	44
862. 5.50	45
862 A	47
B. 4.30	48
C. 4.30 D. 9.20	49
D. ,,,,,,,,,,,,,,,,,,,,,,,,,,,,,,,,,,,,	50
Pages 148 & 149.	52
	58
Irregular Curves	54
each 860. 1\$.55	55
2	57 .90
8	<u>58</u>
4	59
5	60
7	62
8	68
9	64
11	66
12	67
13	68
14	69
15	70
17	72
18	<u>73</u>
19	74
21	76
22	77
23	78 .6
24	79
25	80
26 55	01.
26	81

Pages 150 & 151.	Pages 150 & 151.
each	each
1864. 84\$.65	147
85	148
86	149
87	150
88	151
89	1865 S
90	1000 0000
91	Page 152.
92	Adjustable Curve Rules
93	each
94	2174. 12\$ 3.00
95	18 4.25
96	24 7.50
97	309.50
98	2175 2.25
99	2176 3.75
100	2177 1.25
101	2178 1.90
102	2179. 7
108	15
104	1 21111111111111111111111111
105	31 1.87
106	Decc 159
107	Page 153.
108	Splines & Spline Weights
109	each
110	1859B. 24 in
111	30 in
112	36 in
	42 in
	48 in 1.10
114	2185. 36 in
	48 in 1.15
	60 in 1.45
117	2186 2.40
118	2186-1 4.25
119	2190
120	2.000
121	Pages 154 & 155.
122	Xylonite R. R. Curves
123	set
124	1
125	1
126	1 1771 1771 1711
127	1891 B
128	1891 C
129	1891 D
130	1891 E 65.00
131	each
132	1891 F 1.50
133	
134	
135	Page 156.
136	Wooden R. R. Curves
	set
197 50	2200
137	- 0.00
138	2202 11 12
138	2202
138	2202. 11.15 2204. 27.00
138	2202. 11.15 2204. 27.00 each
138 .65 139 .65 140 .65 141 .65 142 .65	2202. 11.15 2204. 27.00
138 .65 139 .65 140 .65 141 .65 142 .65 143 .60	2202. 11.15 2204. 27.00 each 220880
138 .65 139 .65 140 .65 141 .65 142 .65	2202. 11.15 2204. 27.00 each

	Page 157.		Pages 158-160.
	Xylonite Straightedges	0200	ea
	each	2330.	24 \$ 80 1
886.	18\$1.20		86
	24		4.0
	80	1	42 1.
	86	2360.	94 1
	42	2000.	
	48	1	80
	54 4.50	1	86
	60	1	42
	 Sometimes of the second		48
	Wood Straightedges		54
			60
250.	12	1	12
	15	2370.	24 2.
	18	2370.	
	24		80
	80		86
	86	,	42
	42		48
:60.	48 1.50		54
	54 1.80		60
	60	'	72 6.
	72		
	84	2400.	86
	96		42
1	120 7.60		48
	24		54
,	80		:
	86	2410.	24
			30 1.
	TT		86
			42
	54 2.30		48
R	ars for Beam Compasses		54
_		0400	90
280.	24	2420.	
	80		86
	86		42
	42 1.00		48
	48 1.15		54 5.
	60		
82.	24	1887.	15
,	30		18
	86		24
	42		80
	48		36
	60		42
			48
	Pages 158-160.		54
	W 1 T.C		60
	Wooden T Squares	1	72
	48 40		
UU.	15	1000	15 0
	18	1888.	19
	21		18
	24	1	24
	80		30 4.
	86	1	36
	42 1.05	1	42 5.
	48		48 6.
	54	1	54
			60
	60		60

Page 161.	Pages 164 & 165.
Centrolineads	Steel T Squares
each N 2450	each 2040. 24\$46.00
2451	30
2453 7.25	36 52.00
Page 162.	2043. 24
Metal Triangles	30 20.00
each	36 22.50
2002. 8 7.75	42
$10\frac{1}{2}\dots 8.75$	2045. 18 6.50
15	24 7.50
2003. 8 8.75	30
12	36
2007. 8 6.00	2050. 18 8.50
10 8.00	24
1210.00	30 12.00
14	36
2008. 8 8.00	42
10 10.00	2060. 4
12	6
Page 163.	8 3.75
Steel Straightedges	10 5.00
each	12 6.00
2018. 18\$ 1.30	2065. 4 3.75
24 1.75	6
30	8 5.25
36	10
60 5.10	12 8.00
=0 0.00	Pages 167 & 168.
72	
2020. 15	
2020. 15	Print Frames
2020. 15	Print Frames Frame only
2020. 15	Print Frames Frame only 2455 E\$23.50
2020. 15 3.10 18 3.75 24 5.10 30 6.60 36 8.25	Print Frames Frame only 2455 E\$23.50 G28.00
2020. 15 3.10 18 3.75 24 5.10 30 6.60 36 8.25 42 9.90	Print Frames Frame only 2455 E. \$23.50 G. 28.00 H. 35.00
2020. 15. 3.10 18. 3.75 24. 5.10 30. 6.60 36. 8.25 42. 9.90 48. 12.10	Print Frames Frame only 2455 E. \$23.50 G. 28.00 H. 35.00 L. 42.50
2020. 15 3.10 18 3.75 24 5.10 30 6.60 36 8.25 42 9.90 48 12.10 60 16.50	Print Frames Frame only 2455 E. \$23.50 G. 28.00 H. 35.00 L. 42.50 M. 55.00
2020. 15 3.10 18 3.75 24 5.10 30 6.60 36 8.25 42 9.90 48 12.10 60 16.50 72 23.00	Print Frames Frame only 2455 E. \$23.50 G. 28.00 H. 35.00 L. 42.50 M. 55.00
2020. 15 3.10 18 3.75 24 5.10 30 6.60 36 8.25 42 9.90 43 12.10 60 16.50 72 23.00 2022. 36 9.35	Print Frames Frame only 2455 E. \$23.50 G. 28.00 H. 35.00 L. 42.50 M. 55.00 O. 58.50
2020. 15 3.10 18 3.75 24 5.10 30 6.60 36 8.25 42 9.90 48 12.10 60 16.50 72 23.00 2022. 36 9.35 42 12.10	Print Frames Frame only 2455 E. \$23.50 G. 28.00 H. 35.00 L. 42.50 M. 55.00 O. 58.50 P. 77.00
2020. 15 3.10 18 3.75 24 5.10 30 6.60 36 8.25 42 9.90 48 12.10 60 16.50 72 23.00 2022. 36 9.35 42 12.10 48 15.40	Print Frames Frame only 2455 E. \$23.50 G. 28.00 H. 35.00 L. 42.50 M. 55.00 O. 58.50 P. 77.00 2456 E. 20.00 G. 224.00 H. 30.00
2020. 15 3.10 18 3.75 24 5.10 30 6.60 36 8.25 42 9.90 48 12.10 60 16.50 72 23.00 2022. 36 9.35 42 12.10 48 15.40 60 21.00	Print Frames Frame only 2455 E. \$23.50 G. 28.00 H. 35.00 L. 42.50 M. 55.00 O. 58.50 P. 77.00 2456 E. 20.00 G. 24.00 H. 30.00 L. 38.00
2020. 15 3.10 18 3.75 24 5.10 30 6.60 36 8.25 42 9.90 48 12.10 60 16.50 72 23.00 2022. 36 9.35 42 12.10 48 15.40 60 21.00 72 27.50	Print Frames Frame only 2455 E. \$23.50 G. 228.00 H. 35.00 L. 42.50 M. 55.00 O. 58.50 P. 77.00 2456 E. 20.00 G. 24.00 H. 30.00 L. 33.00 M. 45.00
2020. 15 3.10 18 3.75 24 5.10 30 6.60 36 8.25 42 9.90 48 12.10 60 16.50 72 23.00 2022. 36 9.35 42 12.10 48 15.40 60 21.00 72 27.50	Print Frames Frame only 2455 E. \$23.50 G. 228.00 H. 35.00 L. 42.50 M. 55.00 O. 58.50 P. 77.00 2456 E. 20.00 G. 24.00 H. 30.00 L. 38.00 M. 45.00 N2457 A. 8.50
2020. 15 3.10 18 3.75 24 5.10 30 6.60 36 8.25 42 9.90 48 12.10 60 16.50 72 23.00 2022. 36 9.35 42 12.10 48 15.40 60 21.00 72 27.50 84 35.00	Print Frames Frame only 2455 E. \$23.50 G. 228.00 H. 35.00 L. 42.50 M. 55.00 O. 58.50 P. 77.00 2456 E. 20.00 G. 24.00 H. 30.00 L. 33.00 M. 45.00
2020. 15 3.10 18 3.75 24 5.10 30 6.60 36 8.25 42 9.90 48 12.10 60 16.50 72 23.00 2022. 36 9.35 42 12.10 48 15.40 60 21.00 72 27.50 84 35.00 96 44.00 2030. 15 3.50 18 4.20	Print Frames Frame only 2455 E. \$23.50 G. 228.00 H. 35.00 L. 42.50 M. 55.00 O. 58.50 P. 77.00 2456 E. 20.00 G. 24.00 H. 30.00 L. 38.00 M. 45.00 N2457 A. 8.50
2020. 15 3.10 18 3.75 24 5.10 30 6.60 36 8.25 42 9.90 48 12.10 60 16.50 72 23.00 2022. 36 9.35 42 12.10 48 15.40 60 21.00 72 27.50 84 35.00 96 44.00 2030. 15 3.50 18 4.20 24 6.00	Print Frames Frame only 2455 E. \$23.50 G. 28.00 H. 35.00 L. 42.50 M. 55.00 O. 58.50 P. 77.00 2456 E. 20.00 G. 24.00 H. 38.00 M. 45.00 N2457 A. 8.50 Page 169.
2020. 15 3.10 18 3.75 24 5.10 30 6.60 36 8.25 42 9.90 48 12.10 60 16.50 72 23.00 2022. 36 9.35 42 12.10 48 15.40 60 21.00 72 27.50 84 35.00 96 44.00 2030. 15 3.50 18 4.20 24 6.00 30 8.25	Print Frames Frame only 2455 E. \$23.50 G. 28.00 H. 35.00 L. 42.50 M. 55.80 P. 77.00 2456 E. 20.00 G. 24.00 H. 30.00 L. 38.00 M. 45.00 N2457 A. 8.50 Page 169. Polished Plate Glass
2020. 15 3.10 18 3.75 24 5.10 30 6.60 36 8.25 42 9.90 48 12.10 60 16.50 72 23.00 2022. 36 9.35 42 12.10 48 15.40 60 21.00 72 27.50 84 35.00 96 44.00 2030. 15 3.50 18 4.20 24 6.00 30 8.25 36 10.50	Print Frames Frame only 2455 E. \$23.50 G. 228.00 H. 35.00 L. 42.50 M. 55.00 O. 58.50 P. 77.00 2456 E. 20.00 G. 24.00 H. 30.00 L. 38.00 M. 45.00 N2457 A. 8.50 Page 169. Polished Plate Glass each
2020. 15 3.10 18 3.75 24 5.10 30 6.60 36 8.25 42 9.90 48 12.10 60 16.50 72 23.00 2022. 36 9.35 42 12.10 60 21.00 72 27.50 84 35.00 96 44.00 2030. 15 3.50 18 4.20 24 6.00 30 8.25 36 10.50 42 13.75	Print Frames Frame only 2455 E. \$23.50 G. 28.00 H. 35.00 L. 42.50 M. 55.00 O. 58.50 P. 77.00 2456 E. 20.00 G. 24.00 H. 30.00 L. 38.00 M. 45.00 N2457 A. 8.50 C. 14.50 Page 169. Polished Plate Glass each N2458 E. \$5.80
2020. 15 3.10 18 3.75 24 5.10 30 6.60 36 8.25 42 9.90 48 12.10 60 16.50 72 23.00 2022. 36 9.35 42 12.10 48 15.40 60 21.00 72 27.50 84 35.00 96 44.00 2030. 15 3.50 18 4.20 24 6.00 30 8.25 36 10.50 42 13.75 48 16.50	Print Frames Frame only 2455 E. \$23.50 G. 28.00 H. 35.00 L. 42.50 M. 55.00 O. 58.50 P. 77.00 2456 E. 20.00 G. 24.00 H. 38.00 L. 38.00 M. 45.00 N2457 A. 8.50 C. 14.50 Page 169. Polished Plate Glass N2458 E. \$5.80 G. 9.00
2020. 15 3.10 18 3.75 24 5.10 30 6.60 36 8.25 42 9.90 48 12.10 60 16.50 72 23.00 2022. 36 9.35 42 12.10 48 15.40 60 21.00 72 27.50 84 35.00 96 44.00 2030. 15 3.50 18 4.20 24 6.00 30 8.25 36 10.50 42 13.75 48 16.50 54 20.00	Print Frames Frame only 2455 E. \$23.50 G. 28.00 H. 35.00 L. 42.50 M. 55.00 O. 58.50 P. 77.00 2456 E. 20.00 G. 24.00 H. 38.00 M. 45.00 N2457 A. 8.50 C. 14.50 Page 169. Polished Plate Glass N2458 E. \$5.80 G. 9.00 H. 16.00
2020. 15 3.10 18 3.75 24 5.10 30 6.60 36 8.25 42 9.90 48 12.10 60 16.50 72 23.00 2022. 36 9.35 42 12.10 48 15.40 60 21.00 72 27.50 84 35.00 96 44.00 2030. 15 3.50 18 4.20 24 6.00 30 8.25 36 10.50 42 13.75 48 16.50 54 20.00 60 24.00	Print Frames Frame only 2455 E. \$23.50 G. 28.00 H. 35.00 L. 42.50 M. 55.00 O. 558.50 P. 77.00 2456 E. 20.00 G. 24.00 H. 30.00 L. 38.00 M. 45.00 N2457 A. 8.50 C. 14.50 Page 169. Polished Plate Glass N2458 E. \$5.80 G. 9.00 H. 16.00 L. 22.00
2020. 15 3.10 18 3.75 24 5.10 30 6.60 36 8.25 42 9.90 48 12.10 60 16.50 72 23.00 2022. 36 9.35 42 12.10 48 15.40 60 21.00 72 27.50 84 35.00 96 44.00 2030. 15 3.50 18 4.20 24 6.00 30 8.25 36 10.50 42 13.75 48 16.50 54 20.00 60 24.00 72 31.00	Print Frames Frame only 2455 E. \$23.50 G. 228.00 H. 35.00 L. 42.50 M. 55.00 O. 58.50 P. 77.00 2456 E. 20.00 G. 24.00 H. 30.00 L. 38.00 M. 45.00 N2457 A. 8.50 C. 14.50 Page 169. Polished Plate Glass N2458 E. \$5.80 G. 9.00 H. 16.00 L. 22.00 M. 27.50
2020. 15	Print Frames Frame only 2455 E. \$23.50 G. 28.00 H. 35.00 L. 42.50 M. 55.00 O. 58.50 P. 77.00 2456 E. 20.00 G. 24.00 H. 38.00 L. 38.00 M. 45.00 N2457 A. 8.50 C. 14.50 Page 169. Polished Plate Glass N2458 E. \$5.80 G. 9.00 H. 16.00 L. 22.00 M. 27.50 O. 32.50 O. 32.50
2020. 15	Print Frames Frame only 2455 E. \$23.50 G. 228.00 H. 35.00 L. 42.50 M. 55.00 O. 58.50 P. 77.00 2456 E. 20.00 G. 24.00 H. 30.00 L. 38.00 M. 45.00 N2457 A. 8.50 C. 14.50 Page 169. Polished Plate Glass N2458 E. \$5.80 G. 9.00 H. 16.00 L. 22.00 M. 27.50
2020. 15	Print Frames Frame only 2455 E. \$23.50 G. 28.00 H. 35.00 L. 42.50 M. 55.00 O. 558.50 P. 77.00 2456 E. 20.00 G. 24.00 H. 30.00 L. 38.00 M. 45.00 N2457 A. 8.50 C. 14.50 Page 169. Polished Plate Glass N2458 E. \$5.80 G. 9.00 H. 16.00 L. 22.00 M. 27.50 O. 32.50 P. 38.00
2020. 15	Print Frames Frame only 2455 E. \$23.50 G. 228.00 H. 35.00 L. 42.50 M. 55.00 O. 58.50 P. 77.00 2456 E. 20.00 G. 24.00 H. 30.00 L. 38.00 M. 45.00 N2457 A. 8.50 C. 14.50 Page 169. Polished Plate Glass N2458 E. \$5.80 G. 9.00 H. 16.00 L. 22.00 M. 27.50 O. 32.50 P. 38.00 We insure plate glass against break-
2020. 15	Print Frames Frame only 2455 E. \$23.50 G. 28.00 H. 35.00 L. 42.50 M. 55.00 O. 558.50 P. 77.00 2456 E. 20.00 G. 24.00 H. 30.00 L. 38.00 M. 45.00 N2457 A. 8.50 C. 14.50 Page 169. Polished Plate Glass N2458 E. \$5.80 G. 9.00 H. 16.00 L. 22.00 M. 27.50 O. 32.50 P. 38.00

Page 169	Page 174
Double Thick Glass	each 2480 O
each	P
2459 A\$.60	2484 A. 4.10
C	C. 5.50
E	E
• • • • • • • • • • • • • • • • • • • •	
Cotton Pads	Page 175
2480 E\$1.65	K & E Drawing Boards
2480 G.	2505
2460 L 4.75	2506 2.00 2506 2.40
2460 M	2507
2460 O. 6.60	2508
2460 P. 7.75	25081
Felt Pads	2509 5.50 2510
	2510. 7.50 2520.
2461 A \$1.50	2521 4.10
2461 C 2.80	2522
2461 E.	252218.00
2461 H	2523
2461 L	2524
2461 M 18.00	
2461 O	Page 176
2461 P	2530 4.10 2531 5.50
Pages 170 & 171	2532 6.80
Print Frames on Carriages	2533
Trint Praines on Carriages	2534 18.70
2462 G. 89.00	2535
H100.00	2538.36 × 72
L	86 × 84
O126.00	42 × 60
P	42 × 72
2463 H	42 × 96
L	48 × 72
2460 H.	48 × 84 47.00
L	48 × 96
M184.00	48 × 108 68.00 48 × 120 78.00
Page 173	54 × 96
	54 × 108 80.00
Electric Frames	$54 \times 120 \dots 87.00$
2468-1\$390.00	60 × 96
2430.00	60 × 120
3480.00	33 / 223 / 11
4	Page 177
2469-2	Parallel Attachments
Page 174	N 2547 A 4.50
Bath Trays	B. 4.50
	C
2480 E	D 4.50
G	2548. each
H	for b'rds26 in
M	" 42 " · · · · · · · · · · 1.40

Digitized by Google

Page 177.	Page 184.
2548. each	Draftsmen's Stools
For boards 55 inch\$ 2.00	each
00 2.00	2593-1.*\$14.50
" 72 " 3.10 " 84 " 3.75	15.25
" 96 " 4.50	3.*
" 108 " 5.25	4. discontinued
" 120 " 6.50	5. discontinued
N2549.	6.*
For boards 26 inch 1.90	Page 185.
" 31 " 2.40	Favorite Drawing Tables
" 42 " 3.90	2575. discontinued
" 55 " 7.00	2576 29.00
" 60 " 7.50	2576 E 32.75
" 72 " 9.50	2576 F
" 84 " 12.50	2576 AF 39.50
<u>"</u> 96 " 16.50	Pages 186 & 187.
T. p. foot	2578. discontinued
Page 178.	2583-186.00
Trestles	2
each	Access. R 5.75
2552 A	S 8.50
B.	T
C 5.75	Page 188.
D 7.20	American Drawing Tables
Popular Drawing Tables	2590. A
2553–2. ‡\$ 14. 00	B 66.00
3.‡ 17.00	C
4.‡ 21.00	D 75.00
5.‡ 23.00	E 78.00
Pages 179 & 180.	F 83.00
Drawing Tables	G. 99.00
each	H 90.00
2554 N\$41.50	I 94.00
25543	K 122.00
2555	L
2556	M
$2556\frac{1}{2}$	
2557	Accs. P3 5.75
2558	R3 8.50
25.00 28.00	T3 17.50
	Pages 189 to 191.
Page 181. 2560\$17.50	Hudson Drawing Tables
2560 T. made to order only 19.75	2599 W. discontinued
2561	C.*\$ 48.00
2561 T 20.75	F.*
Accs. D. discontinued	N.* 85.00
Casters, extra	S.*
Page 183.	
2570	F.‡ 51.00 N.‡ 80.00
2570 E. made to order only 25.75	S.‡
570 F. " " " 28.50	2599½ F.‡
571 23.00	N.‡
571 E 26.75	S.‡ 130.00
2571 F 29.50	
Accs. A	Pages 192 & 194
B 10.00	Chest of Drawers each
C. discontinued	2594. discontinued
Page 184.	2595.*\$110.00
- 90.00	0000 11 11 1
574	2596. discontinued

Page 194		Page 198
	\$54 .00	D 0
Ç.*	66.00 1 8.00	Paper Cutters each
D.	10.00	2701
F	17.00	2703
K.*	62.00	
M.	22.00	Weights
Page 195		2705 1.50
NOTOO D +	each	2706. 1.80
N2598 B.;	\$45.00 15.50	2710 1.65
E.İ	8.50	2715
F.‡	14.00	011 51
M. discontinued		Oil Stones
Page 196	_	2720
Tacks ·	doz.	2730 N
2622	.80	Page 199
2624	.85	1 480 100
26 26	.90 .80	Bourgeois Water Colors
2634	.85	
2636	.90	2914
gross	doz.	2915
2640\$3.30		2917
2641		2918 2.00
2643 8.80	.40	
26444.25	.45	Pages 200 & 201
2645. 4.50	.50	Winsor & Newtons Water Colors
2650. 3.25		Winsor & Newtons Water Colors
2651. 3.50 N 2652. 3.75		doz. each
2653. 3.75	.40	2920 F\$4.10 \$.35
N 2654 4.00	.45	2921 F 8.50 .71
2655. 4. 25	.50	2922 F
2660.		2924 F
2661		2920 H. 2.90 .25
2663	.10	2921 H. 4. 35 .37
N 2664 1.10	.12	2922 H 5.55 .47
2665. 1.20	.14	2923 H
Page 197	box	2925
2677	.60	2920 FP 4.10 .35
2678 .	.70 .80	2921 FP. 8.50 .71
2677 ½	.10	2922 FP 10.00 .84
2677 N	.70	2923 FP.
2678 N	.85	2924 FP.
2679 N	1.00	2921 HP 4.35
·	card	2922 HP. 5.55 .47
2677 C	.10	2923 HP 8.50 .71
2678 C	.12 .15	2924 HP. 13.70 1.15
2677 NC.	.12	Tin Boxes
2678 NC	.14	DUAUS
2679 NC	.17	2950.
Tack Lifter	,	2951
2680	each	2953
2680	.25	2954.
2690	.15	2956
2691.	.75	2958.

Page 201.	Page 202.
W. & N. W. C. Liquids	each 2969 F.
doz. each	2970 F 7.00
2960-2\$ 6.85\$. 57	2971 F
2960–3. 4.10	2972 F. 7.00
2960.	2973 F. 7.00
2961	2974 F. 7.00
2962	2975 F
2963.	2976 F.
2965	2978 F
2966.	2979 F
2967.	2980 F 7.00
2968	2981 F 7.00
D 000	2982 F 7.00
Page 202.	2985
Higgins Inks and Adhesives	D
each	E.
2969\$.25	H 2.25
2970.	G 4.00
2971.	2006 . 15
2972.	2986.
2973.	D
2975.	E
2976	F. 1.25
2977	
2978	2987 C
2979	2987 D
2980.	Pages 203 & 204.
2982	
	Columbia Inks each
2969 D 2.00 2970 D 2.00	3000–3009.
2970 D 2.00 2971 D	
2972 D 2.00	3000 C-3009 C
2973 D 2.00	
2974 D 2.00	3000 D-3009 D 1.60
2975 D 2.00 2976 D	3000 E-3009 E 3.00
2977 D 2.00	
2978 D 2.00	3000 F-3009 F.
2979 D 2.00	D 00F
2980 D	Page 205.
2981 D 2.00 2982 D 2.00	3010
2902 D	3011
2969 E. 3.75	each
2970 E	3012
2971 E 3.75	3013
2972 E 3.75	3014 W, R, Y
2973 E	Page 206.
2974 E.	Inkoff
2976 E	IIIAUII
2977 E	3016.
2978 E 3.75	
2979 E	Ink Bottle Holder
2980 E	3018\$ 1.00
2982 E. 3.75	3019

Page 207.	Pages 212 & 213.
Chinese and India Inks each	China and Glassware each
3030 N \$ 1.00	3150\$.75
N-2	3154
3031-111. 3.00	3160
V 2.50	3161
	3162 1.80
Pages 208-212.	3163 2.00
	3164 1.60
Brushes	3165
3102. 1\$.10	3166 2.00
2	3174
3	3175
4	3176
5	3178
6 	3183
7 	3184. 21
8 	8
3112. 0	
1	
2	3187
3	Fages 214 of 210.
4	Steel Pens & Penholders
5 	card box
6 	3200 \$.55
3120. 1	3201
2	3202
4	3203
6	3204
8	3205
10	each
12	3206 1.00 .10
14	gross doz. cards card
16 1.70	3210 \$10.00 \$ 1.00
18	3210 B\$ 8.00
20	3211 12.00 1.20
22 4.5 0	3212 10.00 1.00
GI2I. 1	3212 B 7.50
2 	3213 10.00 1.00
4	3213 B 7.50
6 	gross doz.
8 	3214
10	3215
12	3216
14	doz cards card
16 1.20	32174.00 .40
18 1.45	each
20 1.90	3220
22 2.40	3221
3132. 1	Page 217.
2	Payzant Lettering Pens
3	3224. 0-000\$ 1.25
4	3224. 1-6 1.00
5	3224. 7-8 1.50
6	N 3225 7.00
3133. 0	3224 S 1-6 1.35
1 	N 3225 S 8.40
2	Simplex Lettering Templets
3	3230.‡set 5.50
3136. 1	A-B-C-D-E each 1.25
2	3232.‡set 2.50
3	3232.‡set 2.50 A-B-Ceach .80
3137. 1	3234.‡set 1.75
2	A-Beach .80
3	3236.‡set .85

Page 219.	Page 223.
Pencils and Crayons	Emerald and Ruby Rubbers
Paragon	each
3300. 2B to 6H. \$6.80 \$.6	0 36
Detail 3348. 4.40 .4	$\begin{array}{c ccccccccccccccccccccccccccccccccccc$
Pencil Holders	12
eac	
3349	0 36
Page 220.	24
Eldorado Gross. doz. eac	12
Gross. doz. eac 3352. 6B to 9H. \$8.00 .90 .1	
10 gross lots gross 7.2	doz. each
Koh-i-noor	3456 G-1
gross. doz. eac 3380. 6B to 9H 11.00 1.00 .1	11 3456 R-I
3380. 6B to 9H 11.00 1.00 .1 3381 1.20 .1	g 3400 R-2 1.00 .10
3383each .4	0 3458-1
3385box .8	3430-2.
Mephisto doz. eac	3459
3390 1.20 .1	T
3391 1.50 .1	
3392 1.50 .1	B
Page 221. Polychromos	C
Gross. doz. eac	
3395	5 Page 224.
3398. box of 7	E
box of 12. 1.0	each
Lumber Crayons	3480
N3404. do: Black	5 3485.
Blue 1.1	
Red	
Page 222.	3488.
Erasing Shields	
eac 3410	Pencil Pointers
3411.	3507
3412.	5 3508
Sponge Rubber	Page 225.
	Pencil Sharpeners
Alba Rubber	3511 1.00 3517 5.00
	N3518 6.00
	Page 226.
K & E Pliable Rubber	Round Writing
3452. 24	10 3521
	12 3522. 1.75 20 3523.
	3524

Page 227.	Page 238.
Round Writing Pens	Maragas Caras
gross ¼ gross doz.	Morocco Cases
3530. 1 to 6 \$1.50	for 10" rules
3531.1 to 6\$.40	20" " 1.25
3532	Plain Leather Sheaths
3533per box 50	for 5" rules
3534each .06 3535box .35 " .07	Sewed Leather Cases
3560	for 5" rules
3561 ".10	8" "
	10" " 1.50
Page 228.	16" " 2.50
Alphabets each	20" " 2.75
3570\$ 2.25	with space for 4085
3571.	for 5" rules 2.50
	8" "
Page 229.	10" " 3.00
Reckoning Machines	16" " 4.00
4005. out of stock	20" " 4.25
4006\$400.00	Page 239.
4007. out of stock	4088-IS 8.50
Pages 231 to 234.	4088-2S9.20
	4088-38.50
Calculating Instruments	4088–35. 9.35
each	4088-5
4012\$60.00	4088-5S
4013	Pages 240-246.
4015	4092-3
4017	4092-35.
4018	4092-5.
4020. 5.00	4095-1S 5.50
Page 236.	4095–3
	4095-3S 6.35
K & E Slide Rules	4095-5
4031S\$5. 50	4095-5S14.50
4035S.	4100
4041	4100S 7.35
4041S	4101
4041 F	410IS
4041FS12.85 404513.00	4102
4045S	4102S25.50 41057.50
4051	4128
4051S	41285
4052 DL. extra	4132
4052 DL. but with the two hair-	4133S 8.50
lines spaced to a stated ratio, extra .50	N4135S10.00
Page 237.	4142
	Separate Copies of the Manual .50
4053-2S. 6.95 4053-3. 6.25	4142S19.50
4053-3S. 7.10	4160
4053-3 F	41605
4053-3FS.	4165S10.50
4053-5	Page 247.
4053-5S	4085 A
Page 238.	4085 B
=	4085 C
4054	4086
4056.* 3.50 4058. 1.00	dicator, extra
+000·	ulcavoi, extra

Page 247. each	Dogge 951 to 960 anah
	Pages 251 to 260. each
Book 25\$1.00	4238.
4087 B.	4240
4087 E	4242
4087 D	4248. 125.00
4087 F.	4251
	4248
Page 248.	
Indicators	4249
indicators	4260
	N 4262
A for 4031	11 12021
B " 4035	D 001 1 000
C " 4133	Pages 261 to 263.
D " 4041 40413 4100 4165 60	Integrators
D 1011, 10111, 1100, 1100, .00	
E " 4045, 405!, N4053-2,	each
N4053-3, -3F, -5, 410165	4270\$202.00
F " 4053-2, -3, -3F, -5 .75	4272
C " 40322.23 4095.3 NAISE 1.25	4280
400 = 400 = 0, 114100. 1.20	
H " 40 1 1.25	4282
I " 4052-5, 4092-3,-5,4095-5,	4286.
	4288
410 , 1:20, 4142, 4100. 1.00	
K " 4038 , 4095-1 1.25	4296
•	4298
Frameless indicator with two	
hairline: extra\$.25	Pages 278 to 287.
Frame'es indicator with two	Surveying Instruments
hair nes spaced to a stated	
ra' o, extra	Levels
14 5, CAMB	E002 9160 00
Glasses for Indicators	5003
	5003 A. discontinued
fitted glass	5004‡
only	5005
(o. for 403	, 3005
	FOOF T A diaments and
2 "4035	5005 T.A. discontinued
2 "4035	5005 T.A. discontinued 5006‡
2 " 4035	5005 T.A. discontinued 5006‡
2 "4035	5005 T.A. discontinued 185.00 5006‡. 185.00 5006T‡. 200.00
2 " 4035	5005 T.A. discontinued 5006‡
2 " 4035	5005 T.A. discontinued 5006;
2 " 4035	5005 T.A. discontinued 5006‡
2 " 4035	5005 T.A. discontinued 5006‡. 185.00 5006T‡. 200.00 5010. 200.00 5010 T.A. discontinued 5012‡. 215.00
2 "4035	5005 T.A. discontinued 5006‡. 185.00 5006T‡. 200.00 5010 T.A. discontinued 5012}. 215.00 5025. 270.00
2 "4035	5005 T.A. discontinued 5006‡. 185.00 5006T‡. 200.00 5010. 200.00 5010 T.A. discontinued 5012‡. 215.00
2 "4035	5005 T.A. discontinued 5006‡. 185.00 5006T‡. 200.00 5010 T.A. discontinued 5012½. 215.00 5025. 270.00 5027. 450.00
2 "4035	5005 T.A. discontinued 5006‡. 185.00 5006T‡. 200.00 5010 T.A. discontinued 5012}. 215.00 5025. 270.00
2 "4035	5005 T.A. discontinued 5006‡. 185.00 5006T‡. 200.00 5010 T.A. discontinued 5012½. 215.00 5025. 270.00 Pages 288 to 312.
2 "4035	5005 T.A. discontinued 5006‡. 185.00 5006T‡. 200.00 5010 T.A. discontinued 5012} 215.00 5025. 270.00 Pages 288 to 312. Transits
2 "4035	5005 T.A. discontinued 5006‡. 185.00 5006T‡. 200.00 5010 T.A. discontinued 5012½. 215.00 5025. 270.00 Pages 288 to 312.
2 "4035	5005 T.A. discontinued 5006‡. 185.00 5006T‡. 200.00 5010 T.A. discontinued 5012½. 215.00 5025. 270.00 5027. 450.00 Pages 288 to 312. Transits 5040. \$315.00
2 "4035	5005 T.A. discontinued 5006‡. 185.00 5006T‡. 200.00 5010 T.A. discontinued 5012‡. 215.00 5025. 270.00 5027. 450.00 Pages 288 to 312. Transits 5040. \$315.00 5040A‡. \$325.00
2 "4035	5005 T.A. discontinued 5006‡. 185.00 5006T‡. 200.00 5010 T.A. discontinued 5012}. 215.00 5025. 270.00 5027. 450.00 Pages 288 to 312. Transits 5040. \$315.00 5040A‡. 325.00 5050. 335.00
2 "4035	5005 T.A. discontinued 5006‡. 185.00 5006T‡. 200.00 5010 T.A. discontinued 5012½ 215.00 5027. 450.00 Pages 288 to 312. Transits 5040. \$315.00 5040A‡. 325.00 5050A‡ 345.00
2 " 4035	5005 T.A. discontinued 5006‡. 185.00 5006T‡. 200.00 5010 T.A. discontinued 5012}. 215.00 5025. 270.00 5027. 450.00 Pages 288 to 312. Transits 5040. \$315.00 5040A‡. 325.00 5050. 335.00
2 "4035	5005 T.A. discontinued 5006‡. 185.00 5006T‡. 200.00 5010 T.A. discontinued 5012½ 215.00 5025. 270.00 5027. 450.00 Pages 288 to 312. Transits 5040. \$315.00 5040A‡. 325.00 5050A‡ 345.00 5060. 345.00
2 " 4035	5005 T.A. discontinued 5006‡. 185.00 5006T‡. 200.00 5010 T.A. discontinued 5012½. 215.00 5025. 270.00 5027. 450.00 Pages 288 to 312. Transits 5040. \$315.00 5040A‡. 325.00 5050A‡ 345.00 5060A‡ 345.00 5060A‡ 355.00
2 "4035	5005 T.A. discontinued 5006‡. 185.00 5006T‡. 200.00 5010 T.A. discontinued 5012½. 215.00 5025. 270.00 5027. 450.00 Pages 288 to 312. Transits 5040. \$315.00 5040A‡. 325.00 5050A‡ 345.00 5060. 345.00 5060. 345.00 5060. 345.00 5060. 345.00 5060. 345.00
2 "4035	5005 T.A. discontinued 5006‡. 185.00 5006T‡. 200.00 5010 T.A. discontinued 5012½. 215.00 5025. 270.00 5027. 450.00 Pages 288 to 312. Transits 5040. \$315.00 5040A‡. 325.00 5050A‡ 345.00 5060. 345.00 5060A‡ 355.00 5070. 380.00 5071. 315.00
2 "4035	5005 T.A. discontinued 5006‡. 185.00 5006T‡. 200.00 5010 T.A. discontinued 5012½. 215.00 5025. 270.00 5027. 450.00 Pages 288 to 312. Transits 5040. \$315.00 5040A‡. 325.00 5050A‡ 345.00 5060. 345.00 5060. 345.00 5060. 345.00 5060. 345.00 5060. 345.00
2 "4035	5005 T.A. discontinued 5006‡. 185.00 5006T‡. 200.00 5010 T.A. discontinued 5012½ 215.00 5025. 270.00 5027. 450.00 Pages 288 to 312. Transits 5040. \$315.00 5040A‡. 325.00 5050A‡ 345.00 5060. 345.00 5060A‡ 355.00 5070. 380.00 5071. 315.00 5076. 345.00
2 "4035	5005 T.A. discontinued 5006‡. 185.00 5006T‡. 200.00 5010 T.A. discontinued 5012½ 215.00 5025. 270.00 5027. 450.00 Pages 288 to 312. Transits 5040. \$315.00 5050. 335.00 5050. 345.00 5060. 345.00 5060. 345.00 5060. 380.00 5070. 380.00 5071. 315.00 5074. 345.00
2 "4035	5005 T.A. discontinued 5006‡. 185.00 5006T‡. 200.00 5010 T.A. discontinued 5012½. 215.00 5025. 270.00 5027. 450.00 Pages 288 to 312. Transits 5040. \$315.00 5040A‡. 325.00 5050. 335.00 5050. 335.00 5060A‡ 345.00 5060A‡ 355.00 5060A‡ 355.00 5070. 380.00 5071. 315.00 5074. 345.00 5076. 345.00 5076. 345.00
2 "4035	5005 T.A. discontinued 5006‡. 185.00 5006T‡. 200.00 5010 T.A. discontinued 5012½. 215.00 5025. 270.00 5027. 450.00 Pages 288 to 312. Transits 5040. \$315.00 5040A‡. 325.00 5050A‡ 345.00 5060A‡ 345.00 5060A‡ 355.00 5070. 380.00 5071. 315.00 5074. 345.00 5076½. 345.00 5076½. 345.00 5077. 345.00 5077. 345.00
2 "4035	5005 T.A. discontinued 5006‡. 185.00 5006T‡. 200.00 5010 T.A. discontinued 5012½. 215.00 5025. 270.00 5027. 450.00 Pages 288 to 312. Transits 5040. \$315.00 5040A‡. 325.00 5050. 335.00 5050. 335.00 5060A‡ 345.00 5060A‡ 355.00 5060A‡ 355.00 5070. 380.00 5071. 315.00 5074. 345.00 5076. 345.00 5076. 345.00
2 "4035	5005 T.A. discontinued 5006‡. 185.00 5006T‡. 200.00 5010 T.A. discontinued 5012½ 215.00 5025. 270.00 5027. 450.00 Pages 288 to 312. Transits 5040. \$315.00 5040A‡. 325.00 5050A‡ 345.00 5060A‡ 345.00 5060A‡ 355.00 5070. 380.00 5071. 315.00 5076. 345.00 5076. 345.00 5076. 345.00 5076. 345.00 5076. 345.00 5076. 345.00 5076. 345.00 5076. 345.00 5076. 345.00 5076. 345.00 5076. 345.00 5077. 345.00 5077. 345.00 5079. 355.00
2 "4035	5005 T.A. discontinued 5006‡. 185.00 5006T‡. 200.00 5010 T.A. discontinued 5012½ 215.00 5025. 270.00 5027. 450.00 Pages 288 to 312. Transits 5040. \$315.00 5050. 335.00 5050. 345.00 5060. 345.00 5060. 345.00 5060. 345.00 5070. 380.00 5071. 315.00 5071. 315.00 5074. 345.00 5074. 345.00 5074. 345.00 5076. 345.00 5077. 345.00 5077. 345.00 5077. 345.00 5077. 345.00 5077. 345.00 5077. 345.00 5077. 345.00 5077. 345.00 5077. 345.00 5077. 345.00 5077. 345.00 5079. 355.00
2 "4035	5005 T.A. discontinued 5006‡. 185.00 5006T‡. 200.00 5010 T.A. discontinued 5012½ 215.00 5025. 270.00 5027. 450.00 Pages 288 to 312. Transits 5040. \$315.00 5050. 335.00 5050. 335.00 5060. 345.00 5060. 345.00 5060. 345.00 5070. 380.00 5071. 315.00 5076. 345.00 5076. 345.00 5076. 345.00 5076. 345.00 5077. 345.00 5076. 345.00 5076. 345.00 5077. 345.00 5077. 345.00 5077. 345.00 5077. 345.00 5079. 355.00 5079. 355.00 5081. 580.00 5082 C. 320.00
2 "4035	5005 T.A. discontinued 5006‡. 185.00 5006T‡. 200.00 5010 T.A. discontinued 5012½. 215.00 5025. 270.00 5027. 450.00 Pages 288 to 312. Transits 5040. \$315.00 5040A‡. 325.00 5050. 385.00 5050. 385.00 5060. 345.00 5060. 345.00 5060. 345.00 5070. 380.00 5071. 315.00 5076. 345.00 5077. 345.00 5076½. 405.00 5077. 345.00 5077. 345.00 5077. 345.00 5077. 345.00 5077. 345.00 5077. 345.00 5077. 345.00 5077. 345.00 5077. 345.00 5079. 355.00 5081. 580.00 5082 C. 320.00 5084 C. 340.00
2 "4035	5005 T.A. discontinued 5006‡. 185.00 5006T‡. 200.00 5010 T.A. discontinued 5012½. 215.00 5025. 270.00 5027. 450.00 Pages 288 to 312. Transits 5040. \$315.00 5040A‡. 325.00 5050. 385.00 5050. 385.00 5060. 345.00 5060. 345.00 5060. 345.00 5070. 380.00 5071. 315.00 5076. 345.00 5077. 345.00 5076½. 405.00 5077. 345.00 5077. 345.00 5077. 345.00 5077. 345.00 5077. 345.00 5077. 345.00 5077. 345.00 5077. 345.00 5077. 345.00 5079. 355.00 5081. 580.00 5082 C. 320.00 5084 C. 340.00
2 "4035	5005 T.A. discontinued 5006‡. 185.00 5006T‡. 200.00 5010 T.A. discontinued 5012}. 215.00 5025. 270.00 5027. 450.00 Pages 288 to 312. Transits 5040. \$315.00 5040A‡. 325.00 5050A‡ 345.00 5060. 345.00 5060. 345.00 5070. 380.00 5071. 315.00 5074. 345.00 5076. 345.00 5076. 345.00 5077. 345.00 5076. 345.00 5077. 345.00 5077. 345.00 5079. 355.00 5082 C. 320.00 5085 C. 350.00
2 "4035	5005 T.A. discontinued 5006‡. 185.00 5006T‡. 200.00 5010 T.A. discontinued 5012½ 215.00 5025. 270.00 5027. 450.00 Pages 288 to 312. Transits 5040. \$315.00 5050A‡ 325.00 5050A‡ 345.00 5060. 345.00 5060A‡ 355.00 5070. 380.00 5071. 315.00 5076. 345.00 5077. 345.00 5076. 345.00 5076. 345.00 5076. 345.00 5077. 345.00 5077. 345.00 5076. 345.00 5077. 345.00 5079. 355.00 5079. 355.00 5081. 580.00 5082 C. 320.00 5085 C. 340.00 5085 C. 340.00 5085 C. 340.00 5085 C. 350.00
2 "4035	5005 T.A. discontinued 5006‡. 185.00 5006T‡. 200.00 5010 T.A. 200.00 5010 T.A. discontinued 5012½ 215.00 5025. 270.00 5027. 450.00 Pages 288 to 312. Transits 5040. \$315.00 5050. 335.00 5050. 335.00 5060. 345.00 5060. 345.00 5060. 345.00 5070. 380.00 5071. 315.00 5071. 315.00 5074. 345.00 5074. 345.00 5074. 345.00 5075. 345.00 5076. 345.00 5077. 345.00 5078. 345.00 5079. 355.00 5079. 355.00 5080 5082 C. 320.00 5084 C. 340.00 5085 C. 350.00 5085 WM. special 5087. 760.00
2 "4035	5005 T.A. discontinued 5006‡: 185.00 5006T‡: 200.00 5010 T.A. discontinued 5012½: 215.00 5025: 270.00 5027: 450.00 Pages 288 to 312. Transits 5040. \$315.00 5050. 335.00 5050. 335.00 5050A‡ 345.00 5060. 345.00 5060A‡ 355.00 5070. 380.00 5071. 315.00 5076. 345.00 5076. 345.00 5076. 345.00 5077. 345.00 5076. 345.00 5076. 345.00 5076. 345.00 5076. 345.00 5076. 345.00 5076. 345.00 5077. 345.00 5078. 355.00 5079. 355.00 5080 320.00 5081. 580.00 5082 C. 320.00 5085 WM. special 5087. 760.00 5087 B. special
2 "4035	5005 T.A. discontinued 5006‡. 185.00 5006T‡. 200.00 5010 T.A. 200.00 5010 T.A. discontinued 5012½ 215.00 5025. 270.00 5027. 450.00 Pages 288 to 312. Transits 5040. \$315.00 5050. 335.00 5050. 335.00 5060. 345.00 5060. 345.00 5060. 345.00 5070. 380.00 5071. 315.00 5071. 315.00 5074. 345.00 5074. 345.00 5074. 345.00 5075. 345.00 5076. 345.00 5077. 345.00 5078. 345.00 5079. 355.00 5079. 355.00 5079. 355.00 5082 C. 320.00 5082 C. 320.00 5085 C. 350.00 5085 WM. special 5087. 760.00

Pages 314 to 323	Pages 327 to 329
Levels and Transits each	each
5107\$ 63.00	31\$ 2.25
5110	32 1.75
5111	33 8.50
5113	34 3.25
5115 95.00	For inserting and adjusting
5117	cross or stadia hairs add 3.00
5118D 110.00	40 6.00
5124	41
5126.	42
5129 N 190.00	42 D 40.00
Y & S No. 5 170.00	4330.00
Y & S No. 6 295.00	46
Y & S No. 10 295.00	49
5060 S	53 6.50
5060SAt	57 7.50
5070 S	62 14.00
5071 S 335.00	70
5076 S.	71 16.00
5077 S.	72
5079 S.	7310.00
5085 CS	74
	75
Pages 327 to 329.	5168 6.00
Attachments and Parts	5168 B
each	5169
5 66- \$ 10.00	
2	Page 329
5167-1	
2.	Spirit Vials
3 \$8.00 to 15.00	
4 3.50	5173 A 4.50
4. 3.50 5. 3.50	B 5.50
4 3.50	
4. 3.50 5. 3.50 6. .75 7. 1.00	B
4. 3.50 5. 3.50 6. .75 7. 1.00 8. 1.00	B
4. 3.50 5. 3.50 6. .75 7. 1.00 8. 1.00 9. 1.50	B
4. 3.50 5. 3.50 6. .75 7. 1.00 8. 1.00 9. 1.50 10. 1.75	B. 5.50 C. 8.75 DN 3.25 E. 1.50 F. 20.00
4. 3.50 5. 3.50 6. .75 7. 1.00 8. 1.00 9. 1.50 10. 1.75 11. \$2.50 to 5.50	B
4. 3.50 5. 3.50 6. .75 7. 1.00 8. 1.00 9. 1.50 10. 1.75 11. \$2.50 to 5.50 12. .50 to 1.25	B. 5.50 C. 8.75 DN. 3.25 E. 1.50 F. 20.00 Pages 333 & 334
4. 3.50 5. 3.50 6	B
4. 3.50 5. 3.50 675 7. 1.00 8. 1.00 9. 1.50 10. 1.75 11. \$2.50 to 5.50 1250 to 1.25 13. 1.00 1408	B. 5.50 C. 8.75 DN. 3.25 E. 1.50 F. 20.00 Pages 333 & 334 Tripods each
4. 3.50 5. 3.50 675 7. 1.00 8. 1.00 9. 1.50 10. 1.75 11. \$2.50 to 5.50 1250 to 1.25 13. 1.00 1408 1508	B. 5.50 C. 8.75 DN 3.25 E. 1.50 F. 20.00 Pages 333 & 334 Tripods each 5175. \$20.00
4. 3.50 5. 3.50 6. .75 7. 1.00 8. 1.00 9. 1.50 10. 1.75 11. \$2.50 to 5.50 12. .50 to 1.25 13. 1.00 14. .08 15. .08 16. .35	B. 5.50 C. 8.75 DN. 3.25 E. 1.50 F. 20.00 Pages 333 & 334 Tripods each 5175. \$20.00 5175-1. 18.00
4. 3.50 5. 3.50 6	B. 5.50 C. 3.75 DN. 3.25 E. 1.50 F. 20.00 Pages 333 & 334 Tripods each 5175. \$20.00 5175-1 18.00 5176. 15.00
4. 3.50 5. 3.50 675 7. 1.00 8. 1.00 9. 1.50 10. 1.75 11. \$2.50 to 5.50 1250 to 1.25 13. 1.00 1408 1508 1635 17 A. 7.00 17 B. 6.50	B. 5.50 C. 8.75 DN. 3.25 E. 1.50 F. 20.00 Pages 333 & 334 Tripods each 5175. \$20.00 5175-1. 18.00 5177A. 80.00
4. 3.50 5. 3.50 6	B. 5.50 C. 8.75 DN. 3.25 E. 1.50 F. 20.00 Pages 333 & 334 Tripods each 5175. \$20.00 5175-1 18.00 5176. 15.00 5177A. 80.00 5177B. special
4. 3.50 5. 3.50 6	B. 5.50 C. 8.75 DN. 3.25 E. 1.50 F. 20.00 Pages 333 & 334 Tripods each 5175. \$20.00 5175-1. 18.00 5176. 15.00 5177A. 80.00 5177B. special 5178 N. 25.00
4. 3.50 5. 3.50 6	B. 5.50 C. 3.75 DN. 3.25 E. 1.50 F. 20.00 Pages 333 & 334 Tripods each 5175. \$20.00 5175-1. 18.00 5176. 15.00 5177A. 30.00 5177B. special 5178 N. 25.00 5178\frac{1}{2} 20.00
4. 3.50 5. 3.50 6	B. 5.50 C. 8.75 DN. 3.25 E. 1.50 F. 20.00 Pages 333 & 334 Tripods each 5175. \$20.00 5175-1. 18.00 5176. 15.00 5177A. 30.00 5177B. special 5178 N. 25.00 5178\darkled{1} 20.00 5179. 22.00
4. 3.50 5. 3.50 6	B. 5.50 C. 8.75 DN. 3.25 E. 1.50 F. 20.00 Pages 333 & 334 Tripods each 5175. \$20.00 5175-1 18.00 5177A 80.00 5177B special 5178 N. 25.00 5178\frac{1}{2} 20.00 5179. 22.00 5180. 31.00
4. 3.50 5. 3.50 6	B. 5.50 C. 3.75 DN. 3.25 E. 1.50 F. 20.00 Pages 333 & 334 Tripods each 5175. \$20.00 5175-1 18.00 5176. 15.00 5177A. 30.00 5177B. special 5178 N. 25.00 5179. 22.00 5179. 22.00 5180. 31.00 in place of 5178N ex.ra. 6.00
4. 3.50 5. 3.50 6	B. 5.50 C. 8.75 DN. 3.25 E. 1.50 F. 20.00 Pages 333 & 334 Tripods
4. 3.50 5. 3.50 6	B. 5.50 C. 8.75 DN. 3.25 E. 1.50 F. 20.00 Pages 333 & 334 Tripods each 5175. \$20.00 5175-1. 18.00 5177A. 80.00 5177B. special 5178 N. 25.00 5178\frac{1}{2} 20.00 5179. 22.00 5180. 31.00 in place of 5178N ex.ra 6.00 5181. 28.00 in place of 5179 extra 6.00
4. 3.50 5. 3.50 6	B. 5.50 C. 8.75 DN. 3.25 E. 1.50 F. 20.00 Pages 333 & 334 Tripods each 5175. \$20.00 5175-1 18.00 5177A. 80.00 5177B. special 5178 N. 25.00 5178\frac{1}{2} 20.00 5179. 22.00 5180. 31.00 in place of 5178N ex.ra 6.00 5181. 28.00 in place of 5179 extra 6.00 in place of 5179 extra 6.00 6175-1 10.00
4. 3.50 5. 3.50 6	B. 5.50 C. 8.75 DN. 3.25 E. 1.50 F. 20.00 Pages 333 & 334 Tripods each 5175. \$20.00 5175-1 18.00 5176. 15.00 5177A. 80.00 5177B. special 5178 N. 25.00 5178 20.00 5179. 22.00 5179. 22.00 5181. 28.00 in place of 5178N ex ra 6.00 5181. 28.00 in place of 5179 extra 6.00 5181. 10.00 5182. 24.00
4. 3.50 5. 3.50 6	B. 5.50 C. 3.75 DN. 3.25 E. 1.50 F. 20.00 Pages 333 & 334 Tripods
4. 3.50 5. 3.50 6	B. 5.50 C. 8.75 DN. 3.25 E. 1.50 F. 20.00 Pages 333 & 334 Tripods each 5175. \$20.00 5175-1 18.00 5176. 15.00 5177A. 80.00 5177B. special 5178 N. 25.00 5178 20.00 5179. 22.00 5179. 22.00 5181. 28.00 in place of 5178N ex ra 6.00 5181. 28.00 in place of 5179 extra 6.00 5181. 10.00 5182. 24.00
4. 3.50 5. 3.50 6	B. 5.50 C. 8.75 DN. 3.25 E. 1.50 F. 20.00 Pages 333 & 334 Tripods
4. 3.50 5. 3.50 6	B. 5.50 C. 3.75 DN. 3.25 E. 1.50 F. 20.00 Pages 333 & 334 Tripods each 5175. \$20.00 5175-1 18.00 5177A. 30.00 5177B. special 5178 N. 25.00 5178½ 20.00 5178½ 20.00 5179. 22.00 5180. 31.00 in place of 5178N ex.ra 6.00 5181. 28.00 in place of 5179 extra 6.00 " 5175-1" 10.00 5182. 24.00 in place of 5176 extra 9.00 5183. 24.00 For tripods with one exten-
4. 3.50 5. 3.50 6	B. 5.50 C. 3.75 DN. 3.25 E. 1.50 F. 20.00 Pages 333 & 334 Tripods each 5175. \$20.00 5175-1 18.00 5176. 15.00 5177A. 80.00 5177B. special 5178 N. 25.00 5178 20.00 5178 20.00 5180. 31.00 in place of 5178 N ex ra 6.00 5181. 28.00 in place of 5179 extra 6.00 5181. 28.00 in place of 5179 extra 6.00 5182. 24.00 in place of 5176 extra 9.00 5183. 24.00 For tripods with one extension leg and two split legs
4. 3.50 5. 3.50 6	B. 5.50 C. 3.75 DN. 3.25 E. 1.50 F. 20.00 Pages 333 & 334 Tripods each 5175. \$20.00 5175-1 18.00 5177A. 30.00 5177B. special 5178 N. 25.00 5178½ 20.00 5178½ 20.00 5179. 22.00 5180. 31.00 in place of 5178N ex.ra 6.00 5181. 28.00 in place of 5179 extra 6.00 " 5175-1" 10.00 5182. 24.00 in place of 5176 extra 9.00 5183. 24.00 For tripods with one exten-

Pages 335 & 336	Pages 348 to 351.
Traverse Tables	Sewed Leather Case in place
5200.	of mahogany case extra:
5201.	for 3"
5202	5 25
	4½" 6.00
Pages 337 to 341	5331½
Plane Tables	5333
5205	5334. 25.00
5205 A.	5336
5207	5340
5207 A.	2. 4. 50
5207 J.	2F. 5.25
N 5208St	2G
N 5208A154.00	4 6.75
N 5209 181.00	5 5.25
N 5209 S‡	6
5210	Page 352.
5211‡ 50.00	Tripods each
Cavalry Sketching Case 521230.00	5350\$ 2.50
5212 P	5352
5214	5356 A
Pages 342 to 344	Pages 353 & 354.
Sextants	Brunton Transit
5223	each 5368-1\$ 30.00
5223 B 66.00	5368-2
5224.	5368 S
5224 C	5368 J
5224 D 98.00	5376 S 70.00
5226.	5375 L 5.00
	Pages 355 to 359.
Page 345. Horizons	Compasses each
each	5400\$34.50
5250\$ 56.00	5400 S
5251.	5400 M
Pages 346 to 347.	5411
Mining Compasses, etc.	5411 S 25.00
each	5420. 36.75 5420 S. 39.00
5280\$ 80.00 5280 B. pair	5430.
5280 C 8.00	5435 out of stock
5285	5440
5286.	5446 6.00
	5447 6.75
Pages 343 to 351.	5452. 5.25
Compacses each	5453 6.00 5460
N 5308	E401 17 FA
	546 1 17.50
N 5310	5495
5320.	5495. 3.50 5496. 4.00
	5495.

Pages 360 to 361.	Pages 368 & 369.
Special Pocket Compasses	Hypsometer & Rangefinder
each 5602. \$ 4.50 5602 C. 5.50 5602 X. 4.50 5602 \{ \}. 5.50 5602 \{ \}. 5.50 5602 \{ \}. 5.50 5610. 5.00 5611. 5.25 5612. 2.50 5613. 2.50 5615. 2.00 5615. 3.00 5613 R. 1.50	5724. \$25.00 5745. 12.00 7482 Y. 6.00 5746. 24.00 Pages 369 & 870. Angle Mirrors 5749. 18.00 5750. 10.00 5751. 8.00 5762. 5.00 5765. 9.00
Page 362.	Page 371.
N 5622. 1.50 5623. 1.50 5625. 1.00 N 5622 R. 2.00 562865 562950	Clinometers 18.00 5805. 22.00 Page 372.
Page 363. Hand Levels	Levels
5700. each 10.00 5701. 8.25 5702. 6.75 5703. 6.25 N 5706 28.00 5706 S. 32.00	5809 A. 40.00 5809 B. 32.00 5810. 12.00 5811. 15.00 Page 373. Aneroid Barometers
5375 L	each
Hand Levels cach \$17.50 5710 S.	5850. \$21.50 5855. 34.00 5856. 31.50 5857. 33.50 5870. 36.00 5871. 33.50 5872. 35.00 5873. 36.00 Page 374.
Page 365.	5880.
K & E Topographic Abney Level 5713 D. 28.00 5713 P. 28.00 5713 C. 28.00 5713 T. 28.00 Extra limb with single graduat n 9.00 Special limb with 2 graduations 17.50	5881. 33.00 5882. 36.00 5883. 37.00 5880½. 33.00 5881½. 35.00 5882½. 37.00 Page 375. 5890. 44.00
57 3½11.00 Military Clinometer	5891. 41.50 5892. 44.00 5893. 45.00
572123.00	Sewed Leather Sling Cases for
Pages 366 & 367. Farm Levels 5691	5890-93. 4.25 5900. 48.00 5902. 51.00 5904. 54.00

Page 376.	Page 384.
Surveying Barometers each	Rain Gauges
5909‡. \$71.00 5910. 78.00 5915. 90.00 5916. 98.00 5920. 90.00 Sewed Leather Sling Cases for	each 5971. \$ 40.00 5980. 6.50 5982. 10.00 5984 12.00 5980 G. 1.75 5982 G. 1.75 5984 G. 2.25
5910. 7.00 5915-20. 8.50	Pages 385 to 392.
Pages 377 & 378.	K & E Current Meters
Aneroid Barometers 5922	each 6010. \$90.00 6010 P. 34.00 6018. 78.00
5924. 30.00 Thermometers N 5930. 3.20	6018 P. 34.00 6021 196.00 6021 P. 48.00 6025. 290.00
Pages 379 & 380. Barographs	6025.P. 65.00 6018½. 205.00 6019½. 250.00
5935. 82.00 5936. 78.00 5937. 78.00 5940. 45.00 5941. 60.00 5941 H. 9.00 Page 380.	6026. 51 00 6028 L. 104.00 6028 N. .75 6028 O. .45 6028 P. 125.00 8028 S. .02 6028 T. 18.00 6028 W. 5.00
Thermograph each	6050
5942. \$ 55.00	Page 393.
Hygrograph each 65.00	Tide Gauge each
Extra Charts	6061 T. 1.25 6064‡. 150.00
for 5935 \$ 3.50 5936 3.50 5937 3.50	Page 394.
5940 3.50 5941 3.50 5942 3.50 5943 3.50	Pedometers & Odometers each 6900\$ 5.50 6901
Pages 381 to 383.	6905. 7.00 6910. 18.00
each 5950	Page 395. Targets for Leveling Rods,
5953. 28.00 5957. 30.00 5958 Z. 35.00 5963. 33.00	6298
5965 Z. 50.00 5966 Z. 50.00 5967. 34.00	B. 6.75 C. 7.75 D. 7.75

	Pages 397 to 405.
Leveling Rods	Leveling Rods
ea h	each
6250	6275\$20.00
6251	6299
6252.	6300
5254.	6302 4.00
6254 C	6303 2.00
6255.	Pages 406 & 407.
B256.	Plumb Bobs each
6256 C	6480
257.	6481
8258.	6482 3.10
3259.	6483
6260.	6483-1
6260 C.	6484
6261.	6485
6262.	6487
5262 C.	6488
8262 S 20.00	6489
5263.	6490
3264.	6492 B
267	6491 A
3268.	В
3267 \dagged	C
5270.	D
3276.	Cord yar
3277.	6496
280.	6497
281	Page 408.
3284	
3280 A.	
286 B.	6494
5286 C.	6495
3287 A 12.50	6495 B
3287 B	0430 B
3287 C	Page 408.
5288	Spads
3331 5.75	hov
8332 6.50	6498\$9
8333.	mill
5.25	6498 M
8335. 6.50	box
8335 S.	mill
8335 S.	mill
3.00 3.40.	6499 M 11.00
8335 S. 3.00 8340. 6.50 6290. 6 ft. 3.25	6499 M
8335 S. 3.00 8340. 6.50 6290. 6 ft. 3.25 8 ft. 4.00	6499 M 11.00 Surveyors Leather Bags
8335 S. 3.00 8340. 6.50 6290. 6 ft. 3.25 8 ft. 4.00 3291. 6 ft. 3.25 8 ft. 4.00	mille 6499 M
8335 S. 3.00 8340. 6.50 6290. 6 ft. 3.25 8 ft. 4.00 10 ft. 5.00 3291. 6 ft. 3.25 8 ft. 4.00 6292. 6 ft. 2.60	mill 6499 M
3335 S. 3.00 3340. 6.50 6290. 6 ft. 3.25 8 ft. 4.00 10 ft. 5.00 3291. 6 ft. 3.25 8 ft. 4.00 3292. 6 ft. 2.60 8 ft. 3.00	mill 6499 M
3335 S. 3.00 3340. 6.50 3290. 6 ft. 3.25 8 ft. 4.00 3291. 6 ft. 3.25 8 ft. 4.00 3292. 6 ft. 2.60 8 ft. 3.00 10 ft. 3.70	mill 6499 M
3335 S. 3.00 3340. 6.50 3290. 6 ft. 3.25 8 ft. 4.00 10 ft. 5.00 3291. 6 ft. 3.25 8 ft. 4.00 3292. 6 ft. 2.60 8 ft. 3.00 10 ft. 3.70 3292 S. 8 ft. 5.25	mill 11.0 Surveyors Leather Bags eac 7090 \$ 7.0 7.092 4.5 Pages 409 & 410. Field and Marine Glasses
335 S. 3.00 340. 6.50 3290. 6 ft. 3.25 8 ft. 4.00 3291. 6 ft. 3.25 8 ft. 4.00 3292. 6 ft. 2.60 8 ft. 3.00 10 ft. 3.70 3292. 8 ft. 5.25 10 ft. 6.00	mill 6499 M
3335 S. 3.00 3340. 6.50 6290. 6 ft. 3.25 8 ft. 4.00 10 ft. 5.00 3291. 6 ft. 3.25 8 ft. 4.00 6292. 6 ft. 2.60 8 ft. 3.00 10 ft. 3.70 6292 S. 8 ft. 5.25 10 ft. 6.00 6293. 6 ft. 3.60	mill 6499 M
3335 S. 3.00 3340. 6.50 3290. 6 ft. 3.25 8 ft. 4.00 3291. 6 ft. 3.25 8 ft. 4.00 3292. 6 ft. 2.60 8 ft. 3.00 10 ft. 3.70 3292 S. 8 ft. 5.25 10 ft. 6.00 3293. 6 ft. 3.60 8 ft. 4.20	mill 6499 M
3335 S. 3.00 3340. 6.50 3290. 6 ft. 3.25 8 ft. 4.00 3291. 6 ft. 3.25 8 ft. 4.00 3292. 6 ft. 2.60 8 ft. 3.00 10 ft. 3.70 3292 S. 8 ft. 5.25 10 ft. 6.00 8 ft. 3.60 10 ft. 5.25 10 ft. 5.20	mill 6499 M
8335 S. 3.00 8340. 6.50 6290. 6 ft. 3.25 8 ft. 4.00 3291. 6 ft. 3.25 8 ft. 4.00 3292. 6 ft. 2.60 8 ft. 3.00 10 ft. 3.70 3292 S. 8 ft. 5.25 10 ft. 6.00 3693. 6 ft. 3.60 8 ft. 4.20 10 ft. 5.20 10 ft. 5.20 295. 2 m 4.00	mill 6499 M
335 S. 3.00 340. 6.50 3290. 6 ft. 3.25 8 ft. 4.00 10 ft. 5.00 1291. 6 ft. 3.25 8 ft. 4.00 2292. 6 ft. 2.60 8 ft. 3.00 10 ft. 3.70 3292 S. 8 ft. 5.25 10 ft. 6.00 2293. 6 ft. 3.60 8 ft. 4.20 10 ft. 5.20 10 ft.	mill 6499 M

Pages 411 & 412.	Pages 417 to 420.
Prism Binoculars each 6942. \$ 58.00 6943. 70.00 6946. 72.50	Official Certificate of Comparison (Price: exclusive of transportation charges to and from Washington, D. C.)
N 6948	each
Page 413.	C a\$.75 C b
•	C c
Spy Glasses	C d 1.25
6949.	C e 1.00
6950.	C f
6952.	C g
6954.	Ci
	Cj
Pages 415 & 416.	C k
Magnifying Glasses	C m 95
each	C n 20%
N6970. 1½ inch\$90	C o
2	C p
9 " 1 1 1 1 1 1 1 1 1 1 1 1 1 1 1 1 1 1	C r
31/2 " 1.90	C s 5.00
4 2.00	m 34 31 0 44
4½ " 3.20 5 " 4.00	Tape Mending Outfits
6980.	each 7095
6981	7098
6982	m ille
6985.	Eyelets 1.40
6987 2.00	Page 421
Pages 415 & 416	California
M	
Magnifying Glasses each	7121 T or D‡
7000\$1.00	7131 T‡ 8.10
7001	7132 T‡ 9.70
7002	7141 T‡
7003. 2.50 N7021. 4.50	7142 T‡10.90
N 7022 6.50	Ohio
N7023 6.50	
7024. discontinued 7025. 2.50	7152 T or D
7026.	7152 M 7.90
7035.	7155 M
7036	7152 TM 8.90
7037 4.75	7155 TM15.50
K & E Measuring Tapes	Texas
Pages 417 to 420	each
	7162 T or D
Thermometer Scale	7165 T or D
F 8 100	7167 T or D
F. S 1.00	7162 M 6.80
Stated Tension	7165 M. 11.65
T. E 1.00	7162 TM
a · · · · · · · · · · · · · · · ·	FIOO I IVI

Page 421 Ma ine	Page 426.
each	Rensselaer
7172 T or D	each
7175 T or D	7292 T or D
7172 M 7.90	7295 T or D
7175 M	7292 M
7175 TM	7293 M
	7294 M 15.20
Page 422	7295 M. 17.80
Bronze	Page 427.
7387 T or D	Illinois
7389 T or D	7302 T or D 8.75
Page 423.	7304 T or D
Dl.al	7302 M 8.75
Berkeley	7303 M
7182 D	7304 M 13.20
7185 D.	7305 M 15.60
7188 D	Page 428.
7182 M	New York
7185 M. 18.00	
Purdue	7322 D
	7322 M 8.75
7205 D.	7325 M 15.60
	Do 400
Page 424 Cornell	Page 429. Home § in.
7250 T or D. 5.45	7350 T or D 4.90
7252 T or D 8.60	7352 T or D 6.00
7254 T or D.	7354 T or D 7.80
7255 T or D	7355 T or D
7250TL or DL 5.70 7252TL or DL 9.10	7352 M 6.00
7254TL or DL	7353 M 7.50
7255TL or DL	7354 M 8.50
7251 M. 6.20	7355 M
7252 M 8.60	7351 TM. 6.00 7352 TM. 7.00
7253 M.	7353 TM 8.80
7255 M	7354 TM 10.15
7251 TM.	7355 TM.
7252 TM. 9.60	Home ½ in.
7253 TM	nome 7 m.
7254 TM.	7340 T or D \$ 5.60
7262 DP	7342 T or D. 6.75
	7344 T or D 9.00
Page 425.	7345 T or D
Liliput.	7342 M 6.75
7270 T or D. \$ 5.10	7343 M 8.30
7272 T or D 7.70	7344 M 10.00
7274 T or D	7345 M
7275 T or D	7341 TM. 6.70 7342 TM. 7.75
7272 M 7.70	7343 TM 9.60
7271 TM	7344 TM 10.50
7272 TM. 8.70	7345 TM 13.25

Page 429. Home Circumference	Page 436. Harvard
7358\$ 6.50	each
/358 5 0.00	7420 T or D\$ 3.80
Page 430.	7422 T or D 5.25
Handy	7424 T or D 6.35 7425 T or D 7.80
	7420 TLorDL 4.00
73834.20	7422 TLorDL 5.45
7384 5.25	7424 TLorDL 6.70
7385	7425 TLorDL 8.30
7386.	7421 M 4.35
Page 431.	7422 M 5.25
Armor	7423 M
	7425 M 7.80
7370 T or D	7421 TM 4.50
7372 T or D 5.40	7422 TM 5.45
7374 T or D 7.20	7423 TM
7375 T or D 9.25	7424 TM. 7.25
7371 M	7425 TM 8.30
7372 M. 5.40 7373 M. 6.85	Page 437.
7374 M. 7.90	Dartmouth
7375 M. 9.25	each
7371 TM. 5.45	7440 T or D \$ 3.10
7372 TM 6.40	7442 T or D 4.50
7373 TM 8.20	7444 T or D 5.60
7374 TM 9.50	7445 T or D 7.00
7375 TM.	7440 TL or DL 3.25
Page 432.	7442 TL or DL 4.70 7444 TL or DL 6.00
Midget	7444 TL or DL
<u>-</u>	7441 M
7360 T or D 4.70 7362 T or D 5.70	7442 M 4.50
7364 T or D 7.50	7443 M 5.10
7365 T or D 9.60	7444 M 6.20
	7445 M 7.00
Page 432.	7441 TM
Dwarf	7443 TM 5.40
7380 T or D	7444 TM 6.50
7382 T or D	7445 TM 7.60
Page 433.	70 400
Handles	Page 438. Re-fills each
each	
7390.	7460 T or D\$ 1.45 7462 T or D 2.50
7392. 1.35	7462 T or D 3.25
7401 1.10	7465 T or D 4.70
7402 4.00	7460 TL or DL 1.65
7403	7462 TL or DL 2.70
Nickelplating Steel Tape Lines	7464 TL or DL 3.60
add	7465 TL or DL 5.25
25 ft	7461 M 1.80
50 ft	7462 M
75 ft 3.00 100 ft	7464 M 3.80
	7465 M 4.70
Page 434.	7461 TM 2.00
Excelsior.	7462 TM 2.70
each	7463 TM 3.25
7410\$ 6.00	7464 TM 4.20
7411 6.00	7465 TM.

Page 438.	Page 444
Piccolo each	each
7480 T or D \$ 3.25	7613\$13.50
7482 T or D 4.10	100 ft. add'l
7481 M 3.60	7613 D
7482 M 4.10	100 ft. add'l 8.50
7-70-21-21-21	7613 F 7.50
Base Line	100 ft. add'l 6.00
7482 Y 6.00	5014
Page 439.	7614
	25 mtr add'l
Samson each	7614 C
7490 T or D \$ 3.25	7614 E
7492 T or D 4.90	25 mtr add'l
7494 T or D	
7495 T or D	Pages 445 to 447
7500 T or D	Reels
7504 T or D 4.20	7650 A
7505 T or D 5.25	B
7000 1 01 D	7650 G.
Page 440.	for 100 ft
ml. Dl anal	for 200 ft
The Popular each 7510 T or D	for 300 ft
7512 T or D	7650 H
7514 T or D 4.90	K
7515 T or D 6.15	Page 448
7512 M 3.95	_
7514 M 5.45	Band Chains
75 5 M 6.15	7660
•	7660 B
Page 441.	C
Flat Wire Tapes each	D
7600\$21.00	D
7601	7662
7605.	7662 B 9.00
	C
Page 442.	7663 C.
7607 5.00	L 8.00
7607	7668. 12.60
7608. 9.50	Page 449
100 ft. add'l 8.25	7664 B. 9.00
7609	C
100 ft. add'l	7666 B-3.
	B-4 9.00
Page 443	B-5
each	7666 C-313.50
7610\$10.00	C-4
100 ft. add'l	C-5
7610 D. 7.50	Page 450
100 ft. add'l	
7610 F	7669 B-3 6.00
100 ft. add'l 4.50 7610 W 2.50	B-4 6.00
7010 17	B-5. 6.00 7669 C-3.
7612	C-4
25 meter add'l	C-5
7612 C	7669 D-3
25 meter add'l 8.75	D-4
7612 E 9.00	D-5
25 meter add'l	7669 BM. 5.75
7612W. 25mtrs	CM11.40

Page 451	Page 454.
each	Circumference
7670 B\$10.20	each
C	N 7729\$ 2.75
L	Mechanics
7670 BM	each
CM. 16.50	77601\$ 2.20
7671 B	7761 2 2.80
C	7762
L 9.00	Sounding Attachment
7671 BM. 9.90	each
CM16.50	7769\$ 2.40
Page 452	
7672 B.	Page 455.
C	Measuring Chains each
D21.90	7780 A\$ 6.00
L.	B 10.75
C	C 4.75
D	D 8.75
7674 BM. 9.90	7781 A 8.00 B 14.70
CM16.50	C 7.50
Lines for Band Chains	D 13.50
Lines for Band Chains	7782 A 4.75
66 ft 4.50	C
100 ft 6.00	7783 A
200 ft	D
300 ft	7785 A 7.50
25 mtrs 5.75	B
50 mtrs11.50	7786 A 4.00
Page 453	B 6.00 C 3.50
Tip Top Steel Tapes	D 5.25
7710 T 775	
7710 T	Arrows
7712 T 1.00	7809
7713 T 1.50	7810 2.00
7713 TF 1.50 7714 TF 2.25	7811 1.60
7714 TF	7812 2.00
7711 D	7813 1.40 7815 1.20
7712 D 1.00	7818 7.50
7713 D 1.50	7819 6.00
7714 D	7820.
7710 TM	7825
7712 TM 1.25	Tallying Machines
7713 TM 1.75	each
7714 TFM 2.50	7846.
7711-4 1.05	7847 6.25
7711-8 1.05	7854
Tip Top Linen Tapes	
doz. each	Page 457.
7720 T\$6.50 .55	Instruments for Forest Work
7721 T. 7.90	Tree Caliper each 4305\$ 6.25
	1 =aua 8 0.20
1/23 1	
7723 T.	4307. 8.75 4309. 10.75

Page 457.	Page 462.
Increment Borers	
each 4330\$ 6.75	Timber Cruiser Compass
4331	each
4332	5320\$28.00
4333	534040.00
4334	20.00
4335 29.50	Page 463.
Page 458.	Lage 400.
Stem Rules	Books
4347\$ 5.00	each
4348 7.00	25\$1.00
Timber Scribe	4087 B
4352\$ 1.40	
	4087 E
Tally Sheet Holders	4087 D
4360\$ 5.00	4087 F
4362 8.00	105-2
Pages 459 to 461.	115
Hypsometers & Clinometers	116
4400\$47.00	117
4402	A A CONTRACTOR OF THE CONTRACT
4404	each volume
4410. 35.00 N4410 S.‡ 37.75	118 2.00
4411	set of 3 volumes
N 4412	
5724.	5.00
4440	each
4442 7.50	119

NEW ITEMS

Added since the Publication of our Catalogue (36th Edition.)

81. Celecta Drawing Paper,	width 58 in., similar to No. 80
but with smooth surface	Rolls 35 to 40 pounds, per pound \$.75
	per 10 yd. piece 7.50
NATO ADVINDIOUT The sin of City	per yd
	, in rolls of 24 yards, one side
glazed, the other dull,	80 36 42 in. wide \$20.00 22.75 28.00
334 AT. Cross Section Tracing Cloth,	•
	size $5 \times 7\frac{1}{2}$ in. per 100 8.00
334 CT. do. do. do.	do. " $7\frac{1}{2} \times 10$ in. " 14.00
334 ET. do. do. do.	do. " 10 × 15 in. " 28.00
334 DB. Same paper and imprint as 8	34 D. but imprinted in black for
Photographic purposes.	mille \$15.00 hundred 1.75
N44108. Hypsometer 4410 in Sole Lea	ather pouch each 87.75
5004. Engineer's Dumpy Level, rep	
, ,	telescope. Four leveling screws " 160.00
5006. Engineer's Y Level replaces	scope. Four leveling screws "185.00"
5006 T. Engineer's Y Level replaces	
	scope. Three leveling screws " 200.00
5040A. Same as 5040 but with inverting	
5050A. do. 5050 do. do.	do. do. do. "845.00
5060A. do. 5060 do. do.	do. do. do. "855.00
50608A. do. 50608 do. do.	
5178. Y & S Split Tripod for Y & S	
	utfit, same as N5208 but with
•	in., in canvas cover "215.00 utfit, same as N5209 but with
	in., in canvas cover
	eight 7½ lbs. with Leveling
Arrangement (after John	iston) for Plane Tables N 5208,
	5209S
"Simplex" Lettering Templets are furnish	= -
3230. Five transparent xylonite temp	
different sizes, varying	in height from 1 in. to 1 in.; a
cardboard templet-guide	; a model alphabet; examples
Separate Templets No. 8230-A	4 Glass Pens
3232. Three transparent xylonite ter	
different sizes, varying	in height from \(\frac{1}{2} \) in.; a
cardboard templet-guide	e; a model alphabet; examples 4 Glass Pens 2.50
	Bor C each .80
3234. Two transparent xylonite tem	
different sizes, varying	in height from # in. to # in.: a
of lettering: and a set of	e; a model alphabet; examples 4 Glass Pens 1.75
Separate Templets No. 3234 A	or B each .80
3236. Separate sets of 4 Glass Pens	

BARCH-PAYZANT

(FREEHAND) LETTERING PENS

Patented Feb. 1, 1921



We have enlarged our line to eleven sizes by adding two finer sizes, Nos. 7 and 8, called our "Minute" Barch-Payzant Lettering Pens.

3224-8	F
8224-7	magnetic services of

Minute Barch-Payzant Lettering Pens are made of steel and have aluminum handles.

Specimens of Lettering done with Minute Barch-Payzant Lettering Pens Nos. 7 & 8.

MINUTE DETAIL PEN NO.8 1234567890

FINE DETAIL PEN NO7 1234567890

MINUSA Special

DRAWING INSTRUMENTS

We have added to our line of Minusa Drawing Instruments new types of bow instruments and ruling pens which are illustrated in this pamphlet, and designated MINUSA Special

The MINUSA Special Bows have been constructed so as to conform in shape and design with the Minusa compasses and dividers and possess the same superior qualities of durability and accuracy.

MINUSA Special ruling pens are hexagonal in form and more highly finished and handsomer in appearance than the regular Minusa pen made of round stock.

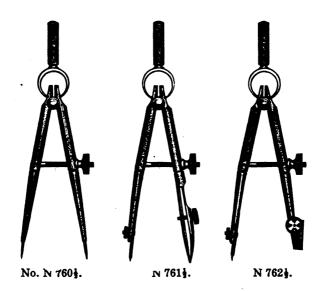
The MINUSA Special sets of drawing instruments are made up of the regular Minusa compasses and dividers with MINUSA Special bows and ruling pens, and fitted into a very handsome genuine leather case with fine silk velvet lining.

TRADE MARK

DRAWING INSTRUMENTS

Made in the U.S.A.

Each Instrument stamped "Minusa" and K & E CO.

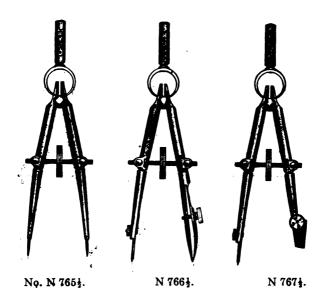


N	760 <u>}</u> .	Steelspring Bow Divider, nickel silver handle, 3\frac{1}{2} ine	ach \$	1.00
N	761 <u>}</u> .	Steelspring Bow Fen, Spring Elade, with adjustable Needle Point, nickel silver Handle, 3½ in	"	1.90
N	762 3.	Steelspring Bow Pencil, with adjustable Needle Point, nickel silver Handle, 3½ in	"	1.50

DRAWING INSTRUMENTS

Made in the U.S.A.

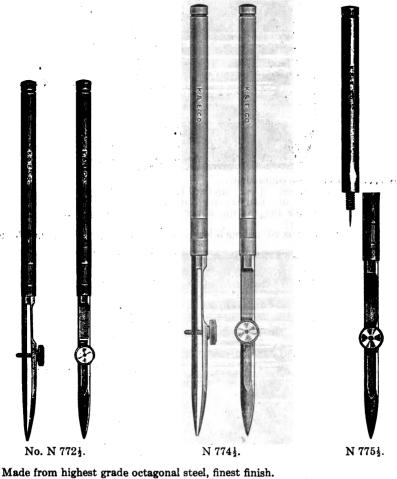
Each Instrument stamped "Minusa" and K & E CO.



DRAWING INSTRUMENTS

Made in the U.S. A.

Each Instrument stamped "Minusa" and K & E CO.



Handle with pricker point . . .


N 772½. Drawing Pen, upper blade with spring, $4\frac{1}{2}$ ineach	\$ 1.50
N 774½. Drawing Pen, upper blade with spring, 5½ in "	1.80
N 775½. Drawing Pen, upper blade with spring, 5½ in., detachable	

2.30

DRAWING INSTRUMENTS.

Made in the U.S. A.

Each Instrument stamped "Minusa" and K & E CO. Sets are in genuine Leather Cases with Silk Velvet Lining



No. N 790.

N 790. Pocket Case containing:-

- 1 Compasses, 61 in., with fixed Needle Point, Pen, Pencil Point and Lengthening Bar, No. N 750, 1 Drawing Pen, 51 in., upper blade with spring, No.
- N 7741.
- 1 Lead Box containing 3 leads, No. N 759 1 each \$ 7.95



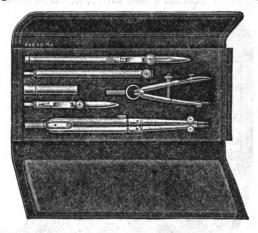
No. N 792.

N 792. Pocket Case containing:-

- Compasses, 6½ in., with fixed Needle Point, Pen, Pencil Point, and Lengthening Bar, No. N 750,
 Plain Divider, 5½ in., No. N 746,
- 1 Drawing Pen, 5½ in., upper blade with spring, No. N 7743.
- 1 Lead Box containing 3 leads, No. N 759\\frac{1}{2}\documents\documents\text{each \$ 9.30}

DRAWING INSTRUMENTS

In genuine Leather Cases with Silk Velvet Lining



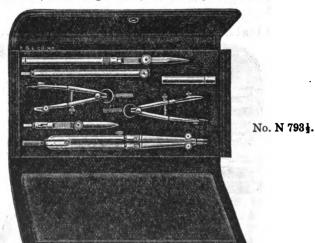
No. N 793.

N 793. Pocket Case containing:-

1 Compasses, $6\frac{1}{2}$ in., with fixed Needle Point, Pen, Pencil Point and Lengthening Bar, No. N 750
1 Drawing Pen, $5\frac{1}{2}$ in., upper blade with spring, No.

N 7741.

1 Steelspring Bow Pen, $3\frac{1}{2}$ in., No. N $761\frac{1}{2}$, 1 Lead Box, containing 3 leads, No. N $759\frac{1}{2}$each \$10.00



....each \$11.70

DRAWING INSTRUMENTS

In genuine Leather Cases with Silk Velvet Lining



No. N 794.

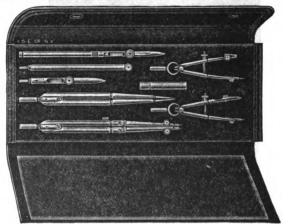
N 794. Pocket Case containing:-

1 Compasses 6½ in., with fixed Needle Point, Pen, Pencil Point, and Lengthening Bar, No. N 750,

1 Plain Divider, $5\frac{1}{2}$ in., No. N 746, 1 Steelspring Bow Pen, $3\frac{1}{2}$ in., No. N 761 $\frac{1}{2}$,

1 Drawing Pen, 5½ in., upper blade with spring, No. N 7741.

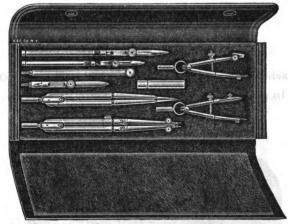
1 Lead Box, containing 3 leads, No. N 759\frac{1}{2}.....each \$11.40



No. N 7944.

N 794. Pocket Case containing same assortment as No. N 794, but with the addition of 1 Steelspring Bow Pencil No. N 762; each \$13.15

In genuine Leather Cases with Silk Velvet Lining



No. N 795.

N 795. Pocket Case containing:-

pocket Case containing:—

1 Compasses, $6\frac{1}{2}$ in., No. N 750,

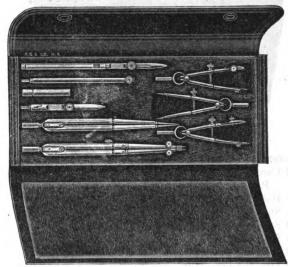
1 Plain Divider, $5\frac{1}{2}$ in., No. N 746,

1 Steelspring Bow Pen, $3\frac{1}{2}$ in., No. N $761\frac{1}{2}$,

1 Steelspring Bow Pencil, $3\frac{1}{2}$ in., No. N $762\frac{1}{2}$,

2 Drawing Pens, $4\frac{1}{2}$ in. and $5\frac{1}{2}$ in., Nos. N $772\frac{1}{2}$ and

1 Lead Box containing 3 leads, No. N 759½.....each \$14.65



No. N 7951.

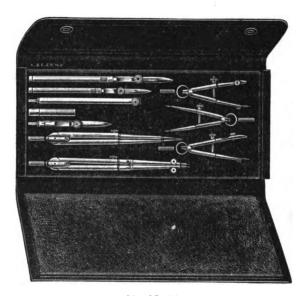
N 795½. Pocket Case containing same assortment as No. N 795, but with the addition of Bow Divider No. N 760½, and without Pen No. N 772½...... ...each \$14.35

DRAWING INSTRUMENTS

Made in the U.S.A.

Each Instrument stamped "Minusa" and K & E CO.

In genuine Leather Cases with Silk Velvet Lining



No. N 796.

N 796. Pocket Case containing:—

- 1 Compasses 6½ in., with fixed Needle Point, Pen, Pencil Point and Lengthening Bar, No. N 750,
- 1 Hairspring Divider, 5½ in. No. N 748,
- 1 Steelspring Bow Divider, 3½ in., No. N 760½,
- 1 Steelspring Bow Pen, 3½ in., No. N 761½,
- 1 Steelspring Bow Pencil, 3½ in., No. N 762½,
- 1 Drawing Pen, 4½ in., No. N 772½,
- 1 Drawing Pen, 5½ in., No. N 774½.
- 1 Lead Box containing 3 leads, No. N 759\\frac{1}{2}....each \$16.50

DRAWING INSTRUMENTS

Made in the U.S.A.

Each Instrument stamped "Minusa" and K & E CO.

In genuine Leather Cases with Silk Velvet Lining



No. N 797.

N 796½.	Pocket Case containing:— 1 Compasses 6½ in., with fixed Needle Point, Pen, Pencil Point and Lengthening Bar, No. N 750, 1 Hairspring Divider 5½ in., No. N 748, 1 Steelspring Bow Divider, 3½ in., No. N 760½, 1 Steelspring Bow Pen, 3½ in., No. N 761½, 1 Steelspring Bow Pencil, 3½ in., No. N 762½, 1 Drawing Pen 4½ in., No. N 772½, 1 Drawing Pen, 5½ in., No. N 774½, 1 Detail Pen, 6½ in., No. N 777, 1 Lead Box containing 3 leads, No. N 759½each \$19.05
N 797.	Pocket Case containing:— 1 Compasses 6½ in., with fixed Needle Point, Pen, Pencil Point and Lengthening Bar, No. N 750, 1 Hairspring Divider, 5½ in., No. N 760, 1 Steelspring Bow Divider, 3½ in., No. N 760½, 1 Steelspring Bow Pen, 3½ in., No. N 761½, 1 Steelspring Bow Pencil, 3½ in., No. N 762½, 1 Drawing Pen, 4½ in., No. N 772½, 1 Drawing Pen, 5½ in., No. N 772½, 1 Payzant Lettering Pen, No. 8, 1 Lead Box containing 3 leads, No. N 759½each \$17.80

HUDSON DRAWING TABLES

The Hudson Tables are of practical design, and well made.

We frequently furnish drawing tables of these and similar styles in large lots to Schools and Drafting Rooms, and solicit an opportunity to submit designs and estimates when drawing tables are wanted.

The Hudson Drawing Tables are now furnished in light oak finish.

These tables can be furnished in antique oak finish as formerly but they must be made to order and are not carried in stock.

Raising Blocks 2 in. or 8 in. high furnished with all Hudson Drawing Tables without extra charge.



N2599F. Hudson Drawing Table, hardwood, in light oak finish.

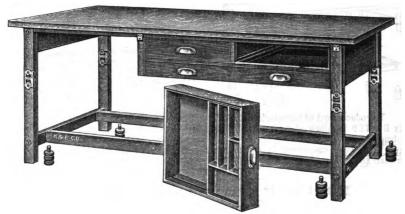
Ship'g weight about Large drawer 87×26×2 in., small drawer 18×24×4 in. inside. The table stands 84 in., high. Fixed top.

each \$51.00



25994F. Same as N2599 F but with tilting top. each \$56.00

HUDSON DRAWING TABLES



No. N 2599 N.

	Hudson Drawing Table, hardwood, in light oak finish. The top is a white pine drawing board 42×84 inches. Two drawers $20 \times 24 \times 4$ in., inside. One of the drawers with partitioned sliding trays. The third drawer $42 \times 31 \times 2\frac{1}{2}$ in , inside. The table stands 34 in., high.	Ship' weigl abou 300 1
	Fixed top	.00
2599åN.	Same as N 2599N, but with tilting top each \$ 85	.00



No. N 2599 S.

N2599 S.	In light oak finish. Like N2599 N but with 4 drawer sections $42 \times 31 \times 2\frac{1}{2}$ in., inside. The table stands
	34 in. high. Fixed top each \$125.00
2599 1 8.	Same as N2599S but with tilting top each \$130.00

HUDSON DRAWING TABLE



To reduce cost of transportation, Hudson Drawing Tables are built with the main parts BOLTED to allow of their being "KNOCKED DOWN" for compact crating. This construction permits of setting up or taking down these tables, quickly and easily, makes them very convenient to move or transport, and does not detract in any degree from their strength or rigidity.

POPULAR DRAWING TABLE



No. 2553.

This table is the most recent addition to our line of drawing tables.

It is of a new and simple design, is very serviceable and easily adjusted to the height and slope best suited to the comfort and convenience of the individual draftsman.

The standards, which are made of hardwood, slide freely in the base grooves and can be fixed in position by regulating the two screw clamps attached to the base. The table, which is 30 in. high, can thus be raised to 42 in.

The top is a white pine drawing board of good quality. It is hinged to the standards and can be fixed in any slanting position which may be desired. lying between the horizontal and 80°.


The table is made in light finish.

For convenience in transportation, it can be knocked down to occupy a

space 4½ in. high.

When feasible, we recommend that these tables be ordered in multiples of two for convenience in packing and better protection of the drawing boards

				Doard		
2553-2.	Popular	Drawin	g Table,	23 x 31 in.	each	\$14.00
3.	do.	do.	do.	31x42 "	44	17.00
4.	do.	do.	do.	33x55 "	"	21.00
5.	do.	do.	do.	36x60 "	"	23.00
		The abo	ve prices cov	er crating for shipment.		



POLYPHASE SLIDE RULES

EG. U. S. PAT. OFFICE

MANNHEIM TYPE

K&E ADJUSTABLE

The Polyphase Slide Rule has, in addition to the regular scales of the Mannheim, a scale of cubes on the face of the rule below the D scale and an inverted scale (CI) on the face of the slide, which scales may readily be used in conjunction with the other scales, by means of the indicator. This arrangement combines some of the features of the Duplex type with the regular Mannheim Rule.

The inverted scale enables the operator to take three factors at one setting of the slide, and to read reciprocals by means of the indicator. Such expressions as

may be read by means of the indicator, and almost any combination of three factors involving square, square root, cube and cube root, may be solved at one setting of the slide.

8-INCH RULE.

4053-28. Polyphase (Mannheim) Slide Rule,
K & E Adjustable, 8 in., engine
divided, divisions on white facings,
"Frameless" Glass Indicator; in
sewed Leather Case, with Directions.....each \$ 6 95

Ψ,00

6 25

16 00

17 50

10-INCH RULES.

4053-3. Polyphase (Mannheim) Slide Rule, K & E Adjustable, 10 in., engine divided, divisions on white facings, "Frameless" Glass Indicator; in Case, with Directions

4053-3F. Polyphase (Mannheim) Slide Rule, like No. 4053-3, 10 in., but subdivided as closely as the 20-in. rule "

20-INCH RULE.

4053-5. Polyphase (Mannheim) Slide Rule, K & E Adjustable, 20-in., engine divided, divisions on white facings, "Frameless" Glass Indicator; in Case, with Directions


POLYPHASE DUPLEX SLIDE RULES **K&E ADJUSTABLE**

4088-18.	Polyphase Duplex Slide Rule, K & E Adjustable, 5 in., engine divided, di- visions on white facings, "Frameless" Glass Indicator; in sewed Leather Sheath with Directions	each	\$ 8	50	8
4088-28.	Polyphase Duplex Slide Rule, K & E Adjustable, 8 in., engine divided, divisions on white facings, "Frameless" Glass Indicator, in sewed Leather Case, with Directions	"	9	20	Į.
4088-3.	Polyphase Duplex Slide Rule, K & E Adjustable, 10 in., engine divided, di- visions on white facings, "Frameless" Glass Indicator; in Case, with Directions	"	8	50	
4088-38.	Same as No. 4088-3, but in sewed Leather Case	"	9	35	
4088 -5.	Polyphase Duplex Slide Rule, K & E Adjustable, 20 in., engine divided, di- visions on white facing, "Frameless" Glass Indicator; in Case, with Directions	"	20	00	
4088-58.	Same as No. 4088-5, but in sewed Leather Case	"	21	50	
phase and It is very reciproca- tations m	Polyphase Duplex Slide Rule is a combination of the Duplex Rules, with the addition of several valuable for the solution of problems involving is and extended combinations of factors. Involving the performed with a minimum number of settossibility of error in reading, and reducing the temperature.	specia expon olved ings, d	l scal entis comp lecre	les. ils, pu-	

to perform calculations. Any one of the scales may be read in connection with any other one by means of the indicator which encircles the rule.

In introducing the various changes and innovations enumerated, great care has been exercised to avoid complicating the rule, so that the Polyphase Duplex Rule can be used efficiently for the simpler problems of multiplication and division as well as for the more complicated operaations encountered in the solution of various empirical formulæ.

The Polyphase Duplex is of the Duplex type, being graduated on both sides, and has our slide adjustment.



Front



POLYPHASE DUPLEX SLIDE RULES

K&E ADJUSTABLE

The scales on the front face known as CF-DF, CIF, and C-D scales have their indexes at the beginning and end of the scale while the folded scales DF-CF have π in alignment with indexes of C-D scales with index 1 near the middle of the rule. The inverted folded scale CIF has its index near the middle of the rule coinciding with the indexes of DF-CF. This positioning of the folded scales permits diameters and circumferences of circles to be directly read without setting and π to be taken as a factor or divisor in any formula without an additional setting. The function of the folded scales is to enable factors to be taken without setting which would be off the rule when using the regular C-D scales.

On the other side of the rule the scales, in order downward, are K, A-B, S, T, CI, D and L. The "K" is a scale of three units of one third the unit length of the C-D scales, to which it is referred; it gives directly the cube of any number on the C-D scale and vice versa the cube root of any number on the K scale is read directly on the C-D scales.

The "A-B" are two scales of one half the unit length of the C-D scales and are so positioned that the square root of any number on them is directly read on the C-D scales.

The S on the slide is a scale of Sines from about 35' to 90° and is referred to A-B scales.

The T on the slide is a scale of Targents from about 5° 44' to 45° referred to C-D scales.

The CI on the slide is an inverted scale of full unit length and is adjacent to and used in conjunction with the D scale on the lower body of the rule.

The lower edge of the rule carries a scale of equal parts known as the L scale which is used for obtaining the common logarithms of numbers. This scale is referred to the D scale.

LOG LOG DUPLEX SLIDE RULE

K&E ADJUSTABLE

4092-3. Log Log Duplex Slide Rule, K & E Adjustable, 10 in., engine divided, divisions on white facings, "Frameless" Glass Indicator; in Case, with Directions . . . each \$10 00 @

4092-38. Same as No. 4092-3 but in sewed Leather 10 85 Case

28 00 4092-5. Same as No. 4092-8 but 20 in.

4092-58. Same as No. 4092-5, but in sewed Leather Case 24 50

The Log Log Duplex Slide Rule has, in addition to the scales of the Polyphase Duplex Slide Rule, a Log Log scale, three fold, graduated from 1.01 to 22000, with which any root or power of any quantity up to 22000, may be determined by direct operation at one setting of the slide. The hyperbolic or natural logarithm of a quantity with its characteristic may be read by means of the indicator without setting the slide, or may be used directly as a factor when required in any formula.

There is also a Log Log Scale of decimal quantities, called LLO, which has a range of .97 to .05. It is referred to the A-B scales and is so proportioned that the hyperbolic co-logarithms of numbers on it are read directly on scale A.

Exponentials generally, and the many formule in electrical and mechanical engineering involving fractional powers or roots, hyperbolic logarithms, etc., are readily handled with the help of this rule.

On one face (fig 1) are the following scales: DF, a full length D scale folded. The graduations begin and end approximately at the center of the rule, the scales being so placed as to bring the division 8.1416 (7) in line with both indexes of the lower D scale.

CF, a full length C scale, folded like the DF scale.

CIF, a full length inverted folded C scale, whose index is in line with the indexes of the DF and CF scales.

CI. a full length C scale inverted.

C, a full length C scale.

D, a full length D scale.

L, a scale of equal parts (for finding common logarithms of

On the other face of the rule (fig. 2) are the following scales:

LLO, a Log Log Scale of decimal quantities.

A, two complete logarithmic scales.


B, two complete logarithmic scales.


S, the usual trigonometric scale of sines.

T, the usual trigonometic scale of tangents.

C, a full length C scale.

LL1, LL2, LL3, a continuous Log Log Scale in three parts.





LOG LOG DUPLEX SLIDE RULE

K&E ADJUSTABLE

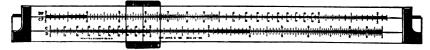
The Log Log Scale, as its name indicates, represents the Logarithms of the Logarithms of a series of natural numbers, so that while the CD Scales give the logarithmic location of the natural numbers read on them, the Log Log Scale gives the corresponding Log Log location. The value of such an arrangement is best appreciated in involution and evolution, where the root or the power is taken on the Log Log Scale, while the exponent or root index is taken on the C Scale, proceeding as in ordinary multiplication for involution and as in division for evolution. That

is, to evaluate the expression x^n or x^n by former methods, the logarithm would ordinarily be taken, reducing the expression to $\text{Log } x \times n$ or Log x + n, but by taking the logarithm a second time, we have, Log (Log x) + Log n in one case, and Log (Log x) - Log n in the other. It may easily be seen that both of these expressions are readily evaluated by having the logarithms of the logarithms of a series of natural numbers on the stock of the slide rule, and the logarithms of the same series on the slide. The Logarithmic Scale may thus be set in any additive or subtractive relation to the Log Log Scale, and the desired result obtained by single operation.

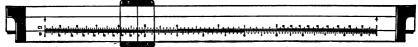
The Log Log Scale is graduated in three sections, which, if placed end to end, would form a continuous scale from lower to upper limit. It may be arranged in any chosen relation to the other fixed scales on the rule, that is, any portion of the Log Log Scale may be graduated in alignment with the other indexes, inasmuch as the slide can be set to it as desired, the coinciding point selected determining the lower and upper limits of the scale.

On our Log Log Rules the base of Hyperbolic or NaturalLogarithms "e" (2.71828) and the 10th power and root of "e" are arranged coinciding with the other indexes. Scale LL1 is graduated from e^{ibv} to e^{i} : LL2 is graduated from e^{ib} to e; LL3 from e to e^{i} , thus giving the limits 1.01 and 22,000, quite high and low enough for practical purposes.

MERCHANT'S SLIDE RULE



Front, showing DF, CF, C and D scales.



Back, showing CI and D scales.

4095-1S. Merchant's Slide Rule, K & E Adjustable, 5 in., Duplex Type, engine divided, divisions on white facings, K & E 'Frameless' Indicator: in sewed Leather

. each \$ 5 50

Type, engine divided, divisions on white facings, K & E "Frameless" Indicator; in Case, with Direc-

4095-5. Merchant's Slide Rule, K & E Adjustable, 20 in., Duplex Type, engine divided, divisions on white facings,

K & E "Frameless" Indicator; in Case, with Directions. . .

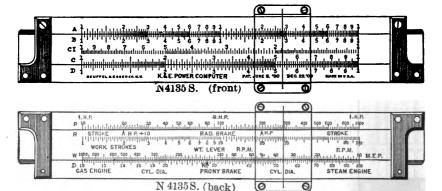
. . . each \$13 00

4095-58. Same as No. 4095-5 but in sewed Leather Case each \$14 50 Especially designed for the merchant, importer, exporter, accountant, manager,

mechanic, foreman, etc.

For instance, rapid calculation is made possible of such problems as the following, which are of every day occurrence in office and shop: Discounts, simple and compound interest, pro-rating, converting feet into meters, pounds into kilograms, foreign moneys into U S. money, taking of a series of discounts from list prices, adding profit to costs, while dozens of equivalents are instantly shown, such as: cubic inches or feet in gallons, and vice versa; centimeters in inches, inches in yards, or feet; kilometers in miles.

COMPUTING SLIDE POWER RULE K & E ADJUSTABLE **DUPLEX TYPE**



N 4135S. K & E Power Computing Slide Rule, "Duplex" Type, K & E Patent Adjustable, 5 inch, engine divided, divisions on white facings, "Frameless" Glass Indicator; in sewed Leather Case, with Directions each \$ 10 00

OBSERVATION TELESCOPE



No. 6959

OBSERVATION TELESCOPE

The Observation Telescope is a very efficient instrument for terrestrial observations and will satisfy also all reasonable demands of the amateur astronomer. It is well adapted for use at Outlooks, Hotels, Schools, and observation points on Mountain or Sea-shore.

The Telescope is mounted on a varnished hardwood tripod with three movable legs. A metal tube attached to the telescope by means of a hinge joint, slides in the socket of the tripod and is clamped in position to suit the height of the observer. The horizontal and vertical movements of the telescope are effected by means of the sliding tube and hinge joint. The instrument can be pointed in any direction and will hold its position with great steadiness.

The body of the telescope is of brass, finished in white lacquer, all other metal parts being in black or nickel silver finish.

The optical parts of the instrument are of fine quality, giving a large clear field and good definition. Focusing is accomplished by means of rack and pinion movement.

The tripod is of strong construction and provides a very rigid support for the telescope.

6959. Observation Telescope 37 in., with rack and pinion focussing arrangement. Object Glass, diameter 2.68 in.


Terrestrial Eyepiece, magnification 44. Astronomical Eyepiece, magnification 87. Eyepiece with ray filter.

Height of tripod 5 feet. Maximum height of telescope obtainable, measured from feet of tripod — 80 in.

Telescope packed with accessories in strong varnished box, and extra strong and rigid hardwood tripod...each \$150.00 Shipping weight 50 lbs.

K&E STEEL TAPES

KECO Finish



California K&E Steel Tapes, \$ in. wide, on brass frame with lock

handle. The length of the frame, including polished hardwood handle $3\frac{1}{2}$ in long, is $7\frac{1}{4}$ in. The frame and all mountings are nickelplated. The tape runs freely on the reel and can be held in any position, by one simple movement of the lock handle which is attached to the metal frame of the tape. The decided gain in mechanical advantage which results from using the long lock handle, enables winding of the tape to be performed with little effort.

Graduations begin on the line.

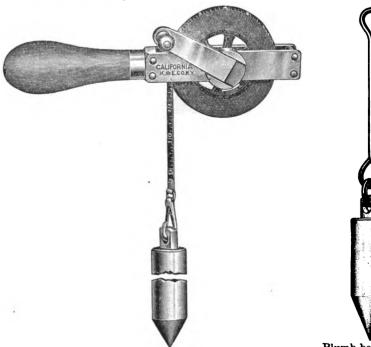
											Le	ngi	ih i	n f	lee	t	33	50
12ths of feet	•	•	•	•	•		•	•		•	•	•		•	•	•	. No. 7121 T	7122 T
10ths " "					•	•	•	•									. 7121 D	7122 D
																	each \$ 5.90	7.50

K & E STEEL TAPES

KECO Finish

FOR OIL GAUGERS' USE

Graduations "Ready Reading"



Plumb bob for 7182 T.

California K & E Steel Tapes for oil gaugers' use. They are simi-

No. 7142 T.

lar in construction to 7121 and 7122 T or D but are provided with a heavy steel plumb bob which, when in use, is suspended from a strong hook attached to the tape. Graduated in feet, inches and eighths (12ths of feet).

7131 T and 7132 T carry a plumb bob $\frac{3}{4}$ in., in diameter, $2\frac{1}{8}$ in. long which weighs 6 ozs. Length of connecting link plus length of bob equal to length of bob of 7141 T or 7142 T. These plumb bobs are therefore interchangeable They are cylindrical for $1\frac{1}{8}$ in. of their length and then taper to a point. These tapes are used in gauging oils of low specific gravity.

7141 T and 7142 T Carry a plumb bob \(\frac{3}{4}\) in., in diameter, \(\theta_1\) in long, which weighs 16 ozs. They are cylindrical for a length of 5\(\frac{1}{2}\) in, and then taper to a point. These tapes are used in gauging oils of high specific gravity.

Measurements are from point of plumb bob.

	Length in feet33	50 7132 T
12ths of feet		
	each \$ 8.10	9 70
12ths of feet	No. 7141 T	7142 T
	each 🛊 9.30	10.90

TIDE GAUGES OR WATER STAGE REGISTERS

Tide Gauges or Water Stage Registers are manufactured especially for the purpose of recording automatically—usually on a reduced scale—a continuous and graphic history of the variations in water level at regular intervals throughout a certain period of time.

They are of great importance in helping to solve the many problems which arise in the utilization of water power. These instruments are used by hydraulic, irrigation, mining and sewage engineers. They measure the surface heights of rivers, canals, dams and reservoirs, the flow of water over a weir, and the discharge from pumps and wells.

The recording cylinder, upon which the graphic chart is secured, is $8\frac{3}{4}$ in, long and has a diameter of 4 in. The chart is graduated horizontally for time over a distance of $7\frac{1}{2}$ in, and can be set for periods of 32 hours (smallest subdivision representing $\frac{1}{2}$ hour), 8 days or 32 days. The graduations for height are $\frac{1}{10}$ ft., $\frac{1}{10}$ ft., and $\frac{1}{100}$ ft. Instrument No. 6064, shows the actual variations of water level (recording ratio 1:1). By means of changeable gears the recording ratios available for No. 6065 are 1:1, 1:2, 1:5, 1:10, 1:20, 1:50.

The actual recording is performed by means of a slide which travels along a horizontal rail and carries at its upper extremity either a pen or pencil (both of which are provided with instrument) which is constrained to press against the chart. The uniform horizontal motion of the pencil is regulated by means of the clockwork mechanism. Changes in the height of the water level surface produce corresponding changes in the height of the float which are communicated to the recording cylinder, causing it to rotate about its axis.

The recording apparatus and clockwork mechanism are enclosed in a strong metal case having a hinged cover which is provided with a glass front.


Dimensions of case $12 \times 9\frac{1}{2} \times 5\frac{3}{4}$ in.

Weight of instrument, including float, counterweight and pulley 24 lbs.

Shipping weight 39 lbs.



TIDE GAUGES OR WATER STAGE REGISTERS



No. 6065.

gearing, permitting it to be adjusted to give Daily, Weekly or Monthly records. The scale of the record of the tidal rise and fall can be readily changed so that the chart will show the change of level in any of the following ratios: 1:1, 1:2, 1:5, 1:10, 1:20, 1:50. Instrument complete, with Directions, in strong metal case with leather handle

\$190.00

6064. Water Stage Register. Same as No. 6065 but with ratio 1:1 only. Instrument complete, with Directions, in strong metal case with leather handle......

\$150.00

